

1976-77 +0

ANNUAL REPORT

1970-71

INDIAN POSTS AND TELEGRAPHS DEPARTMENT

Contents

3	General Survey
5	Financial Results
7	Postal Services
11	Telegraph Services
11	Telex Services
11	Telephone Services
13	Telecom, Research
13	Telecom. Factories
13	Buildings
13	Other Highlights
15	Personnel
	Appendices

Preface

This Annual Report presents the salient facts and figures about the working of the Indian Posts and Telegraphs Department during the year 1970-71. Different facets of the Postal, Telegraph, Telex and Telephone services provided by the P & T Department, their performance and financial results are outlined therein.

The presentation of the Annual Report has been modified from the earlier years both in contents and format. The less important data and detailed statistics have been removed and only the essential statistical information, which highlights the functioning of the different services, has been retained. The format and overall get-up of the Report have also been changed to make it more readable.

The functioning of the postal, telegraph, telephone and wireless services provided by the Department continued to be satisfactory.

Both the volume of traffic and the revenue earned continued to maintain their upward trend. Postal articles handled showed a 4.5% increase over the last year, local telephone call units 25.0%, trunk calls 9.7%, and the total revenue earned 16.0%.

The net surplus, after payment of dividend to the General Revenues, was Rs. 22.9 crores.

Against an anticipated surplus, the postal branch worked to a net loss of Rs. 0.9 crores primarily due to the interim increase in dearness allowance announced in September, 1970, which affected considerably the finances of the labour intensive postal service.

The telegraph branch also suffered a larger deficit of Rs. 7 crores, as compared to Rs. 4.7 crores last year.

Local, STD and long distance telephone traffic showed satisfactory increase. The telephone services closed the year with a surplus of Rs. 30.1 crores. The increase of Rs. 4.4 crores over last year was largely due to 50,000 new telephones installed, expansion of the high-grade trunk network and introduction of STD on more routes.

The wireless branch showed a profit of Rs. 0.8 crores.

The interim increase in dearness allowance announced in September, 1970, considerably affected the net revenue particularly in the Postal Branch which is highly labour intensive.

The standards for opening of new post offices were reviewed in the context of the recommendations of the Tariff Enquiry Committee. In rural areas, post offices could

now be opened if the revenue was not expected to be less than 25% of the cost. In urban areas the post offices were to be self-supporting.

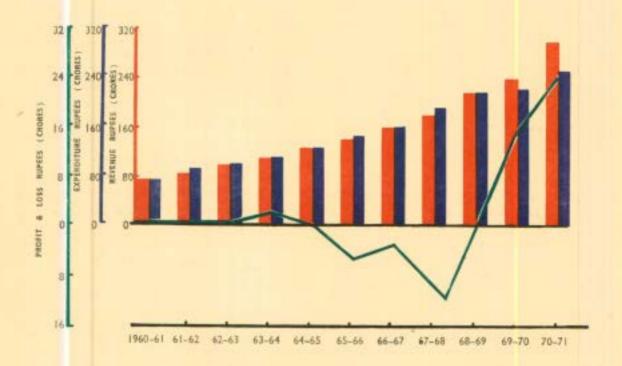
Both the Postal and Telecommunication wings generally kept upto the expansion targets for the second year of the Fourth-Plan. The telephone expansion, however, fell short of the demand particularly in metropolitan cities due to limitations of availability of cables and exchange equipments. Plans are in hand for enlarging the production capacity of these items. Under an agreement entered into during the year, the International Development Association has made available a credit of \$78 million. This fourth credit from IDA, second to cover the foreign exchange content of the Fourth-Plan, will be utilised over the period 1972-74 partly for direct imports by the P & T but mainly to defray the foreign exchange requirements of the manufacturing units supplying equipment and cables to P & T.

While the supply position of spares has improved recently, during the year the telecommunication operations were hampered by lack of spares in telephone exchanges and a spate of copper wire thefts affecting the open wire lines. The Department has taken up with the State governments for greater assistance in keeping down the incidence of copper wire thefts. Meanwhile, copper wire is being progressively replaced by copperweld or ACSR wire as and when they become available.

Relations with the staff unions were cordial. There was no incidence of organised agitation or strikes during the year.

Total Expenditure & Revenue

Profit & Loss



Revenue and Expenditure

The Department earned a total revenue of Rs. 271 crores. The total expenditure including Rs. 13.2 crores paid as dividends to General Revenues, was Rs. 248 crores, yielding a net surplus of Rs. 22.9 crores.

Profit and Loss

The Postal and Telegraph Branches showed net losses of Rs. 0.9 crores and Rs. 7 crores respectively, while the Telephone and Radio Branches earned surpluses of Rs. 30.1 crores and Rs. 0.8 crores respectively.

Distribution of Surplus

Of the surplus of Rs. 22.9 crores, Rs. 10 crores were appropriated to the P & T Capital Reserve Fund which stood at Rs. 11.2 crores at end of the year. The balance of Rs. 12.9 crores of the surplus was appropriated to the P & T Revenue Reserve Fund, from which the final instalments of the 1967-68 and 1968-69 loans were repaid with interest, leaving a balance of Rs. 3.32 crores in the Fund.

Capital Outlay

The expenditure on fixed assets during the year was Rs. 51.1 crores bringing the progressive capital upto the end of 1970-71 to Rs. 468.9 crores. The branch-wise distribution of the fixed assets is furnished below:

Rs. 6.9 crores represented capital (inclusive of stores and workshop balances) from dividend bearing borrowed funds during the year making a total of Rs. 270.9 crores at the end of the year. The reduction in the amount of the progressive dividend bearing capital outlay when compared with that at the end of 1969–70 (Rs. 382.7 crores) was due to netting of the balance in the defunct P & T Renewal Reserve Fund to the extent of Rs. 118.7 crores.

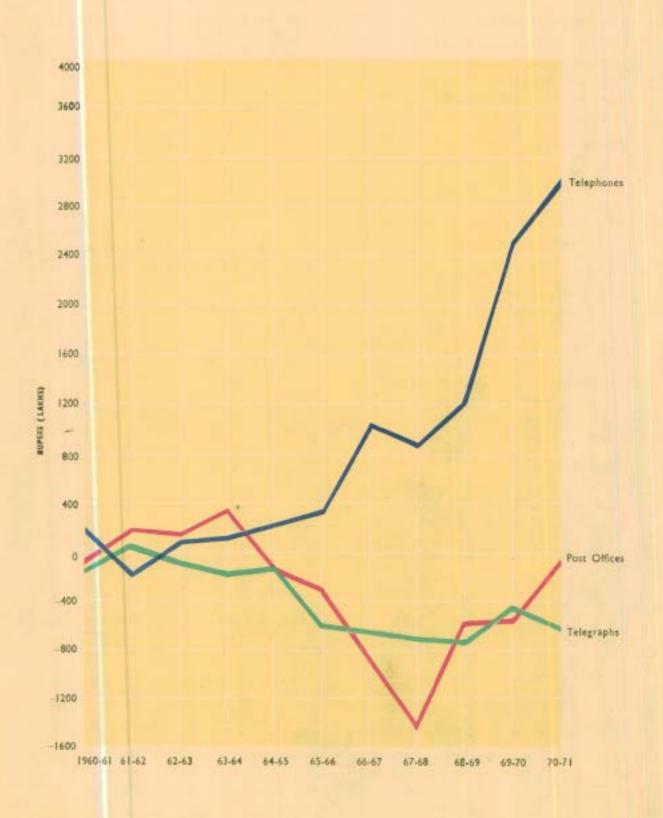
Renewal Reserve Fund

The Renewals Reserve Fund, constituted in 1961, was abolished with effect from 1st April, 1970, on which date the balance at its credit was Rs, 118.7 crores. This amount was set off against the capital at charge by pro-forma correction. Thereafter, all expenditure on renewals and replacements is treated as fresh capital outlay. The value of the capital assets is depreciated based on their historical costs, the depreciation being a charge to working expenses. Supplementary provision towards inflationary elements will be made annually and charged to the P & T Capital Reserve Fund.

	(in crores of rupees)				
Category	Assets constructed during		Progressive fixed assets upto		
	1969-70	1970-71	1969-70	1970-71	
Post Office Buildings, Mail Vans etc.	4,7	4,7	27.2	31.9	
Telegraph Buildings, Cables, Lines and Equipment	114	9.0	95.2	104.2	
Telephone Buildings, Cables, Lines and Equipment	40.8	37.2	292.4	329,6	
Radio Buildings, Masts, Aerials and Equipment	0.4	0,2	3,0	3.2	
Total	57.0	51.1	417.8	468.9	

Profit and Loss

Posts, Telegraphs & Telephones



ei

Post Offices

4,407 new post offices were opened as against 2,902 in 1969-70. Of these, 295 were in very backward areas". The total number of post offices at the end of the year was 1,09,059 giving a countrywide average of one post office for every 29.3 sq. kms, and 5,019 people (based on 1971 census). 54% of Indian villages now receive mail daily, 24.8% thrice a week, 12.8% twice and 8.4% once a week.

745 extra departmental offices were upgraded as Departmental Post Offices.

Postal Traffic

6,457 million postal articles were handled during the year, 281 million more than in the previous year. The number of registered articles handled was 182.8 millions and registered newspapers 382.7 million. On an average, 11.8 articles per head of population were handled during the year, yielding a revenue of Rs. 2.11 per head. Ten years ago, the corresponding figures were 9.17 articles per head and a revenue of Rs. 0.93.

The volume of business in respect of money orders and postal orders was about the same as during the previous year.

94.5 million money orders of a total value of Rs. 610.2 crores were issued, earning Rs. 11.4 crores by way of commission. The average value of a money order was Rs. 65.

The Department issued 6.8 million postal orders worth Rs. 3.3 crores. Postal orders of higher denominations were permitted after amending the Indian Post Offices Act.

Value Payable articles handled were 10.1 million—a reduction of 14.2% over the previous year.

Savings Bank

There were 20.6 million savings bank accounts with a total credit of Rs. 973.7 crores at the end of the year. The average credit per depositor was Rs. 473 as compared to Rs. 451 in the previous year.

All new branch offices opened after 1st April, 1970, do Savings Bank work as a normal service.

A new type of account called Recurring Deposit Account was introduced from April, 1970.

Rates of interest on CTD and National Savings Certificates were increased.

Postal Life Insurance

There was an increase in the new business during the year. 25,498 policies of a total value of Rs. 9.64 crores were issued as against 23,872 policies for Rs. 8.92 crores in the previous pear. The average value of a policy issued has also gone up from Rs. 3,738 in previous year to Rs. 3,781.

The number of policies terminated during the year by death, maturity, surrender, etc. was 5,495 for the aggregate amount of Rs. 1.35 crores. Out of these 4,493 policies for the aggregate amount of Rs. 1.10 crores were discharged by maturity or death and the rest were surrendered, cancelled or lapsed.

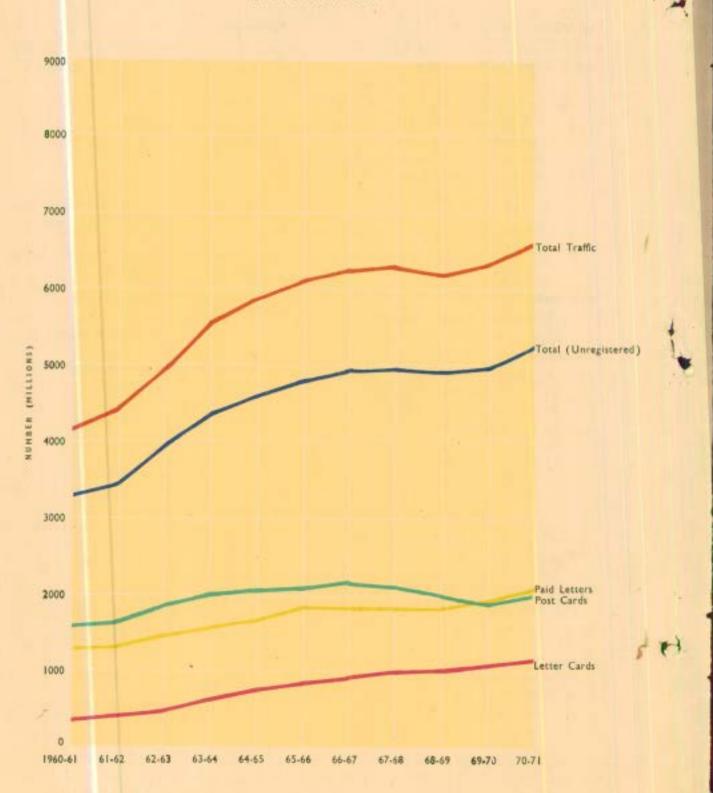
The total expenditure incurred from the Post Office Insurance Fund on account of claims, cost of establishment, etc. was Rs. 1.8 crores.

Returned Letters

The Returned Letter Offices handled nearly 25 million articles. About 50% were redirected to addressees, 17% returned to senders, 18% sent to other RLOs and 15% deposited as dead. Valuables like cheques, hundis and currency aggregating nearly Rs. 45 lakhs were

Postal Traffic

Letter cards & total



found amongst articles opened. Most of these were redirected to the addressees or returned to senders.

Foreign Post

Air parcel service was extended to Ascensions, Cameroons, Cape Verile Islands, Cook Islands, Equador, Falkland Islands, Gabon, Gambia, Ivory Coast, Macao, Maldive Islands and St. Helena.

Insured parcel service was introduced to Gabon, Ivory Coast and Macao.

Insured air mail letter service was introduced to Behrain, Dubai, Iran, Italy, New Zealand, Portugal, Poland, Singapore, Spain and U.S.S.R.

Philately

26 commemorative stamps, mostly in 20 paise denomination, were issued to mark special occasions or honour celebrated personalities. To popularise our stamps in foreign countries the first Indian National Philatelic Exhibition was organised in Delhi and India participated in seven International Philatelic Exhibitions.

Conveyance of Mails

Departmental Mail motor service, available at 46 stations, covered 136 lakhs km at a cost of Rs. 153.8 lakhs. The average service cost per kilometre was Rs. 1.12—seven paise more than last year due to rise in cost of petrol, salaries etc.

Surface mails covered 7 lakhs km. 13% by rail, 32% by motor service, 51.5% by runners and carriers, 3.5% by various other means as mail carts, camels, horses, cycles, steamers and boats,

Weight of air mails carried decreased to 6.7 million kgs. compared to 6.9 million kgs. last year, due to I.A.C. strike between December, 1970 and March, 1971.

Robberies

12 cases of mail robberies were registered with the Police. 9 officials were assaulted 8 of whom suffered serious injuries. Mails were recovered only in one case. The total loss to the Department was Rs. 44,745.

Broadcast Receiver Licences

The Department collected a revenue of Rs. 13.15 crores from broadcast receiver licences and a surcharge of Rs. 65.56 lakhs.

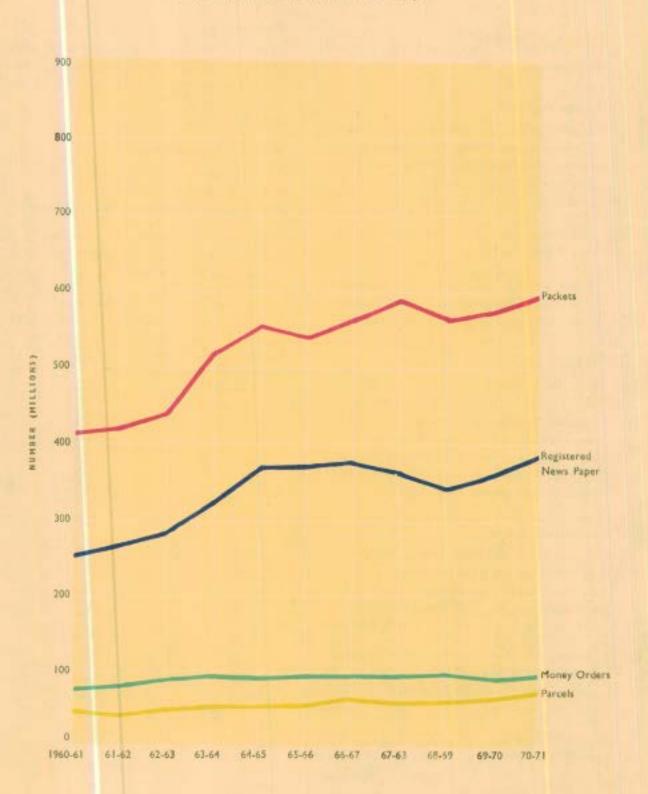
Television licences yielded Rs. 5.42 lakhs as fees and Rs. 47,900 as surcharge levy. The revenue increase was Rs. 1.29 crores.

Anti-piracy steps resulted in detection of 1,75,484 cases and collection of Rs. 24.25 lakhs as revenue and a surcharge of Rs. 13.4 lakhs.

An amnesty was declared for 3 months from 1st February, 1970.

Postal Traffic

Parcels, Packets, Money Orders & News Papers



Telegraph Services

Total telegraph offices in operation were 23,829 of which 247 were D.T.Os and 16,450 were combined P & T offices. 7,132 were licensed Rallways and Canal offices.

115 new long distance telegraph circuits were provided to Government departments.

Inland Telegrams

50 million telegrams (46.6 million inland and 3.4 million foreign) were booked, a marginal increase over the 49.3 million for the last year. The average number of transmissions per telegram however was 2.9 as against 3.1 last year. Press telegrams were approx. 1% of the booked traffic. 23.7% were express telegrams.

The inland telegrams yielded a revenue of Rs. 14.8 crores.

Phonograms

Phonogram service has considerably gained popularity with 11.5 million bookings during the year—an increase of 33.4% over the last year. Similarly, telegrams for delivery over telephone increased by 16.6% to 2.3 millions. The phonogram service was extended to 110 more stations.

Greetings Telegrams

Greetings telegrams traffic was 3.7 million. De luxe greetings were, however, less than 1% of this number.

Abbreviated Addresses

Registered abbreviated telegraph addresses increased by 3.3% in Roman script to 1,06.859 and in Hindi by 77% to 248.

Photo-Telegrams

Photo-telegram traffic between Calcutta, Bombay, Madras and New Delhi and between India and some foreign countries declined during the year with 1,128 inland and 193 foreign outgoing photo-telegrams. The incoming phototelegrams, however, increased by 35% to 2,448.

Foreign Telegrams

3.4 million foreign telegrams containing more than 115 million words were transmitted to or received from foreign countries, vio OCS. The Indian share of revenue was Rs. 1.7 crores. International Telex service was extended to 45 more countries.

Telex Services

The number of telex subscribers increased by 773 to 5434 at the end of 1970-71. While the increase in number of subscribers was 17%, the telex revenue increased by 32% to Rs. 5.54 crores. The average annual revenue per telex subscriber was Rs. 11,000.

Telephone Services

Exchanges

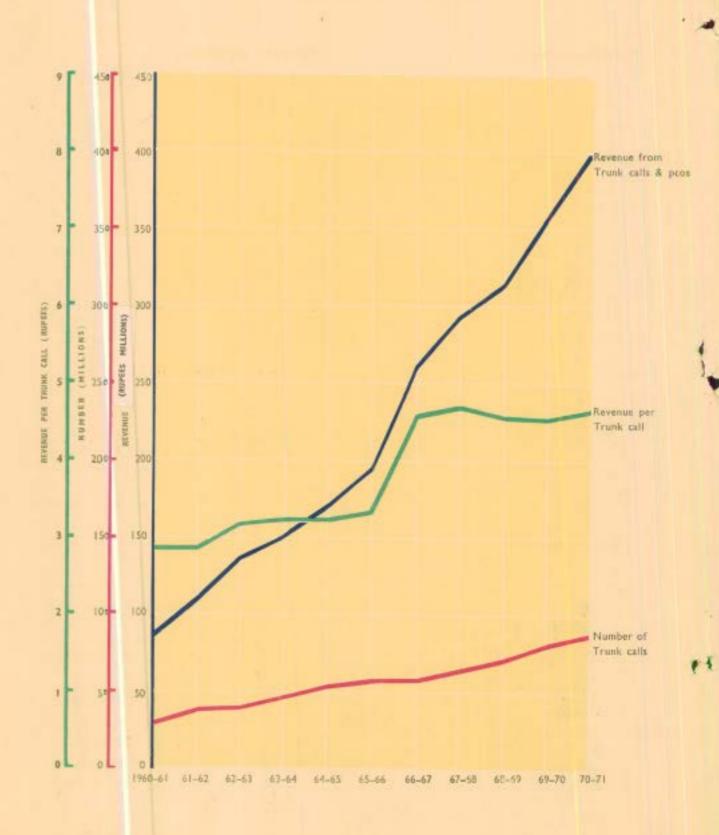
245 new telephone exchanges were opened and nearly 55,000 new connections were given during the year. At the close of the year, there were 3,967 exchanges and a total of 1,02 million direct exchange lines. With extensions included, the number of telephone connections was 1.3 million.

616 small exchanges were expanded (or replaced) resulting in a net additional capacity of 36,600 lines. 25 manual type exchanges were expanded by 15,000 lines. Three new Crossbar exchanges at Delhi-Okhla, Bombay-Gamdevi and Ranchi with a total capacity of 9,500 lines were commissioned. In addition, the Madras-Mambalam Crossbar exchange was expanded by 1,000 lines to 6,000 lines.

O.Y.T. Scheme

"Own your Telephone" scheme functioned at 106 stations. A little over 1,91,000 connections have been provided under the scheme yielding a revenue of Rs. 49.3 crores till the end of the year.

Trunk Traffic and Revenue



Revenue

Revenue from local and STD calls was Rs. 79.4 crores, an increase of Rs. 13.2 crores over the previous year. Trunk revenue also increased from Rs. 35.5 crores to Rs. 39.9 crores.

S.T.D

STD was introduced over 11 more routes bringing the total number of routes to 43. Trials on the Bombay-Delhi STD were commenced. The trunk automatic exchange at Kanpur was commissioned during the year. This is the fourth such exchange in the country, the others being Delhi, Bombay and Madras.

Trunk Circuits

There was a net increase of 938 open wire carrier channels (1.32 lakhs channel-kilometres). The Coaxial cable network was extended over three more routes with a total of 507 kms. The microwave route length increased from 2.270 kms. to 3,065 kms. with the commissioning of five more systems. Of these, all but one were with equipment manufactured by M/s ITI at Bangalore.

Telecom, Research

Almost all the long distance, telex and ancillary telephone equipment manufactured by M/s ITI at Bangalore is according to designs evolved at the P & T's Telecommunication Research Centre at New Delhi. The annual savings on this account is estimated at Rs. 5 crores. During the year under review, the Telecom. Research Centre was engaged on a number of projects, the more important of which were the Stored Programme Electronic Exchanges, Pulse code modulation systems and wideband coaxial systems. A representative of the Centre participated in a joint feasibility study for a domestic satellite conducted at the Lincoln Laboratories, MIT, USA.

Telecom, Factories

There was a slight increase in production at the three Telecom. Factories at Calcutta, Jabalpur and Bombay. The annual production was Rs. 6.43 crores compared to Rs. 6.21 crores in the previous year.

Buildings

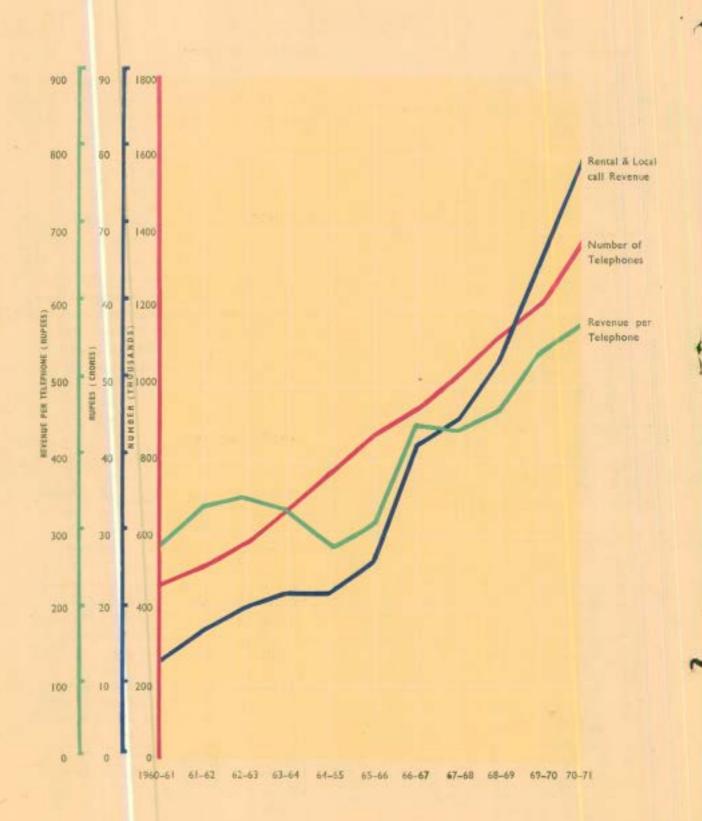
The Civil Wing of the Department was augmented by creation of 5 new Divisions (making a total of 19). The total expenditure on land was Rs. 1.57 crores and on buildings Rs. 8.5 crores. 517 new units of staff quarters were constructed and 2.134 more were under construction. The total number of quarters available at the end of the year was 14,692.

Other Highlights

A major disruption in the Delhi-Bombay communication network took place in September, 1970, due to unprecedented floods in the Tapti and Narbada basins, causing severe damage to the Delhi-Bombay coaxial cable; one of the repeater stations was also washed away. In the same month, a flash flood in the Musi River in Hyderabad put out of commission the 10,000 lines Gowliguda exchange. In both cases, in spite of serious handicaps, the services were restored in a record time by marshalling all available resources from neighbouring circles.

Incidence of theft of copper wires on open wire alignments increased during the year. There were as many as 33,000 incidents, the value of copper lost being about Rs. 2.44 crores as against Rs. 1.50 crores in previous year. State Governments have been approached at a high level for their help in controlling these incidents.

Telephone Growth and Revenue



Administration

Shri N. C. Shrivastava, I.C.S., continued to hold charge of the administration as Director-General, P & T. Chairman P & T Board, in addition to his duties as Secretary to the Government of India, Department of Communications.

Staff

The total staff strength (including 2,00,000 extra-departmental agents and 7,000 industrial workers) at the end of the year was 5,90,000 an increase of 4.2 % over the previous year.

Casualties due to retirements, resignations and deaths were 4,277.

25 officers and 3,661 personnel were on deputation to the Army Postal Service during the year.

Reservation of posts for Scheduled Castes / Tribes was made in accordance with the policy laid down by the Ministry of Home Affairs.

A statement showing the total strength as on 1st January, 1971 vis-σ-vis the number of Scheduled Caste / Tribe employees appears in Appendix XIII to this Report.

Staff Relations

The recognition of the National Federation of Posts and Telegraphs Employees which had been withdrawn following the September, 1968 strike was restored during the year. The Chairman, P & T Board, held two meetings with this Federation and four meetings with the Federation of National Posts and Telegraphs Organisation. He also held one meeting with the non-federated Unions / Associations and several ad-hoc meetings with various Federations/Unions/Associations.

Staff relations were satisfactory during the year.

Training

Training was imparted to 3,612 officers and staff at the four Postal Training Centres at Saharanpur, Baroda, Mysore and Darbhanga. In the telecommunications branch, 6,633 were trained in the five Regional and twentyone Circle Training Centres. Another 3,709 were given refresher training in various specialised fields.

Under the Colombo and ITEC programmes, arrangements were made to train foreign nationals from Ceylon, Malaysia, Phillippines, Nepal, Bhutan and Yemen. 32 such nominees received training.

Foreign Training

During 1970-71, nineteen engineers of the P & T Department were deputed for specialised training under the Colombo Plan and UNDP. These officers were sent to Australia, Japan, U.K. and, U.S.A.

Welfare

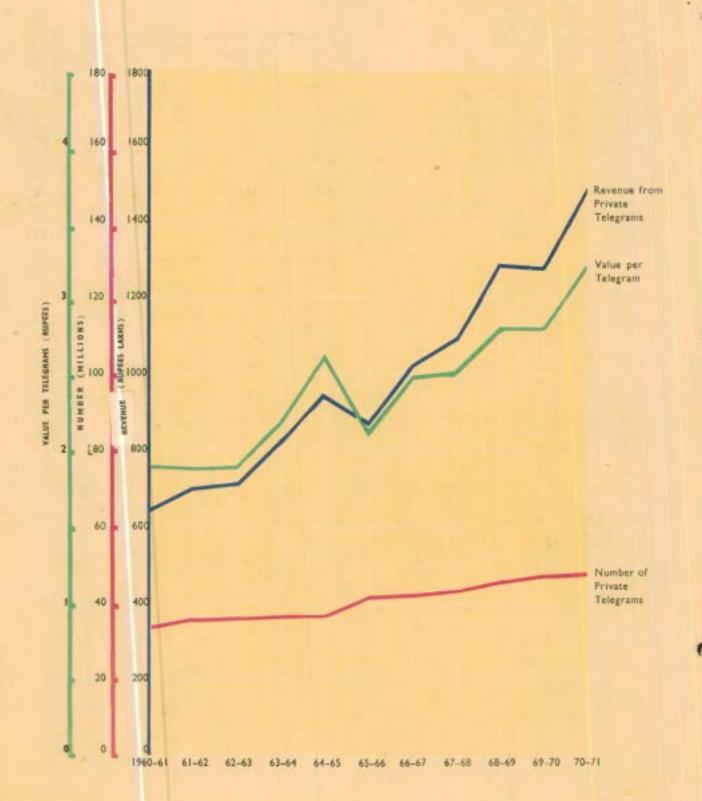
The P & T Welfare Fund spent Rs, 16.22 lakhs on various welfare items, like scholarships, recreation clubs, sports etc. Scholarships and books covered nearly half this amount.

Holiday homes at Matheran. Mt. Abu, Mussoorie, Pachmari, Puri, Simla and Rajgir continued to work satisfactorily.

Twenty full time dispensaries were run at various places. 172 beds were reserved for treatment of employees suffering from tuberculosis in a number of sanatoria.

Assistance was given to 370 co-operative societies. Of these 123 were consumer, 36 house building and 191 credit co-operatives.

Inland Telegraph Traffic and Revenue



Appendices

	Commemorative Postage Stamps issued in 1970-	71 18
- 1	Revenue and Expenditure	20
U.	Profit and Loss	21
111	Capital outlay during and upto 1970-71	22
·IV	Financial Working	24
- V	Revenue and Capital Reserve Fund	25
VI	Monetary Transactions	26
VII	Post Offices, Letter Boxes, and Carriage of Mail	28
VIII	Post Offices and Letter Boxes	3(
IX	Postal Traffic to Foreign Countries	3
×	Telephones	37
XI	Telegraph Offices	33
XII	Personnel—Gazetted and Non-gazetted	3-
XIII	Employees—Scheduled Castes / Tribes	36



Commemorative Postage

























Stamps Issued in 1970-71



























APPENDIX I

Revenue and Expenditure

(Rupees in lakhs)

YEAR	REVENUE		EXPENI	DITURE		Surplus (+)
		Working Expenses (excluding Appro- priations / contri- butions to Renewals Reserve Fund/ Depreciation	Appropriations, Contributions to Renewals Reserve Fund Depreciation	Due Dividend during the year	Total	Deficit (-)
1961-62	87,89	70,56	12,36	4,98	87,89	
1962-63	97,87	82,25	9,95	5,67	97,87	-
1963-64	1,09,70	90,66	10,00	7,32	1,07,38	(+) 2,32
1964-65	1,23,78	1,05,44	9,63	8,71	1,23,78	_
1965-66	1,37,77	1,22.98	9,63	10,51	1,43,12	(-) 5,35
1966-67	1,59,34	1,39,33	10,65	12,46	1,62,44	(-) 3.10
1967-68	1,74,31	1,61,16	14,77	10,95	1,86,88	(-) 12,57
1968-69	2,09,20	1,82,88	16,59	11,84	2,11,31	(-) 2,11
1969-70	2,33,76	1,87,24	18,31	12,83	2,18,38	(+) 15,38
1970-71	2,71,10	2,14,63	20,37	13,19	2,48,19	(+) 22.91

Note: 1. During the years 1961-62 to 1963-64, the appropriations to Renewals Reserve Fund were made out of surplus.

With effect from 1964-65, the contributions to Renewals Reserve Fund form part of Working Expenses.

The Working Expenses for the year 1968-69 include, and those of 1969-70 exclude, the expenditure of Rs. 1,99 incurred during the year 1968-69 met from the Contingency Fund of India.

Profit and Loss

(Rupees in lakhs)

	Telecommunication Services					-2800
Year	Postal Services	Telegraph	Telephone	Wireless	Total	TOTAL
1961-62	(+) 2.24	(+) 14	(-) 2,15	(-) 23	(-) 2,24	-
1962-63	(+) 79	(-) 1,37	(+) 58	-	(-) 79	-
1963-64	(+) 3,44	() 2,05	(+) 1,04	(-) II	(-) 1,12	(+) 2,32
1964-65	(-) 1,28	(·-) 83	(+) 2,14	(-) 3	(+) 1,28	
1965-66	(-) 3,28	(-) 5,25	(+) 3,31	(-) 13	(-) 2,07	(-) 5,35
1966-67	(-) 8,34	(-) 5,83	(+) 11,04	(+) 3	(+) 5,24	(-) 3,10
1967-68	() 14,12	() 7,04	(+) 8,51	(+) 8	(+) 1,55	(-) 12,57
1968-69	(-) 6,16	(-)-6,7+	(+)_12,65	(-) 11-	(+) _604-	(-) 2,11
1969-70	(-) 5,14	(-)_5,53-	(+) 24.13-	(-) -8-€	(+) 18,52°	(+) 15,38
1970-71	(-) 96	() 7,03	(+) 30.08	(+) 82	(+) 23,87	(+) 22,91

Note: 1. During the years 1961-62 to 1963-64, the appropriations to Renewals Reserve Fund were made out of the surplus. The surpluses / deficits shown above for these years have been worked out after including the appropriations to Renewals Reserve Fund.

- The surpluses / deficits for the year 1965-66 and 1966-67 have been worked out after taking into account the full dividend payable for the year including the unpaid dividend (and dividend paid by withdrawal from Revenue Reserve Fund during 1965-66).
- The surplus / deficit for the year 1967-68 has been worked out after excluding the arrear dividends for the years 1965-66 and 1966-67 paid during the year.
- The surplus/deficit for the year 1968-69 has been worked out after including the expenditure (1,99) incurred during the year but met from the Contingency Fund of India.
- The surplus deficit for the year 1959-70 has been worked out after excluding the expenditure (1,99) mec from Contigency Fund of India during the year 1968-69 recouped in 1969-70.

APPENDIX III

Capital outlay during and upto the end of 1970-71

FIXED ASSETS	Postal	Telegraphs	Telephone	Wireless	Total
Land	44,72,472	8,91,516	1,03,10,694	13,831	1,56,88,513
	4,83,21,736	51,51.297	5,65,04,296	26,19,062	11,25,96,39
Buildings	4,09,85,822	62,66,601	3,75,43,501	2,84,223	8,50,80,147
	25,89,19,641	4,51,84,381	29,56,89,747	60,55,074	60,58,48,84
Felegraphs & Telephone Lines					
and Radio Masts & Aerials	- 100	4,62,51,037	3,64,31,499	87,666	8,27,70,202
Railway Mail Vans owned by	===	79,94,97,160	1,04,52,47,980	18,66,881	1,84,66,12,02
Post offices	4	127	_	122	
	49,57,102		_	200	49,57,10
Cables	-	7,99,124	8,93,96,645	7	9,01,95,769
		11,87,015	30,31,27,044		30,43,14,05
Apparatus & Plant	120	3,37,65,146	19,11,55,323	16,30,760	22,65,51,229
	40,99,635	18,61,06,553	1,57,60,62,405	2,16,56,329	1,78,79,24,92
fotor Vehicles	17,13,518	78,783	3,72,728		21,65,029
	30,38,089	2,24,898	7,26,943	607	39,90,53
Co-operative societies	-	-	100000	-	37,70,33
La Contraction of the Contraction	10,000	-			10,00
Seneral Administration, Establish- ment and other Charges	2270	17,57,491	68,08,271	- 2	85,65,762
mont and octob Charges		37,61,085	1,91,45,374		
OTAL FIXED ASSETS	4,71,71,812	8,98,09,498	37,20,18,661	20,16,480	2,29,06,45 51,10,16,65
OTHE TIMES HISETS					
Deduct—Receipts on Capital A/C	31,93,46,203	1,04,11,12,389	3,29,65,03,789	3,21,97,953	4,68,91,60,33
	10,98,547	4,65,188	1.21,01,947	_	1,36,65,680
Deduct-amount met from Advance					1,50,00,000
rentals under OYT & other Schen	ies —	5.	10,00,00,000	- 25	10,00,00,000
0.000	-	-	23,75,55,683	-	23,75,55,683
Deduct—amount met from P & T Capital Reserve Fund	55,12,000	62,21,000	3,05,73,000		4 77 04 000
Capital Reserve rund	87,49,278	62,21,000	28.33.28.308	_	4,23,06,000
Deduct—amount of contributions	972772279	62,21,000	28,33,28,308		29,82,98,58
from Revenue	95,26,000	3,33,05,000	10,23,47,000	10,58,000	14.62,36,000
	1,68,14,000	4,92,19,000	16,32,69,000	19,34,000	23,12,36,000
Reduct-Depreciation on historical			100000000000000000000000000000000000000		
cost transferred from Revenue	38,57,000	2,59,69,000	13,02,22,000	13,63,000	16,14,11,000
	3,01,72,974	13,87,03,730	1,17,29,70,071	72,94,252	1,34,91,41,027
Total	2,82,76,812	2,43,14,698	88,76,661	(-) 4,04,520	6,10,63,651
	26,25,11,404	84,65,03,471	1,42,72,78,780	2,29,69,701	2,55,92.63,356

	Postal	Telegraphs	Telephone	Wireless	Total
OTHER ASSETS		3			
Stores & Manufacture Suspense	-	1,76,67,149	-	-	1,76,67,141
	_	16,81,57,598	_	-	(6,82,57,598
Civil Engg. Stores transactions	-	(-) 91,57,777	-	-	() 91,57,777
	-	(-) 1,83,17,998	2	-	(-)1,83,17,990
Total	-	85,09,372	-	-	85,09,37
	-	14,99,39,600	-		14,99,39.60
Total—Dividend bearing Capital outlay	2,82,76,812	3,28,24,070	88,76,661	(~)4,04,520	6,95,73,02
	26,25,11,404	99,64,43,071	1,42,72,78,780	2,29,69,701	2,70.92,02,95
Deduct—Portion of Capital outlay financed from ordinary Revenue		-	_	-	8.0
	1.05,16,649	12	22		1,05,16,64
Capital outlay outside the Revenue account	2,82,76,812	3,28,24,070	88,76,661	(-) 4,04,520	6,95,73,02
	25,19,94,755	99,64,43,071	1,42,72,78,780	2,29,69,701	2,69,86,86,30

(Figures in red ink are for total capital outlay)

APPENDIX IV
Financial Working in 1970-71

	Total	Postal	Telegraph	Telephone	Wireless
RECEIPTS					
Postage and Message Revenue	1,05,43,71,215	88,64,77,518	15,68,58,246	-	1,10,35,45
Miscellaneous Revenue	1,65,66,10,075	21,89,38,468	11,78,56,074	1,31,72,99,259	25,16,274
Total	2,71,09,81,290	1,10,54,15,986	27,47,14,320	1,31,72,99,259	1,35,51,72
EXPENDITURE					
General Administration	2,77,74,253	1,21,99,091	55,79,455	98,29,653	1,66,05
Stores and Workshops	3,98,52,597	-	1,12,38,064	2,83,43,909	2,70,62
Accounts and Audit	4,37,12,429	2,86,59,876	77,31,803	72,14,044	1,06,700
Control Circle Offices	3,67,88,030	2,44,01,191	50,86,089	71,23,549	1,77,20
Engineering Expenses	10,08,83,332	-	6,93,84,829	2,97,11,438	17,87,06
Civil Engineering Wing	88,68,418	43,42,965	6,14,582	38,80,819	30,15
Pensionary Charges	5,17,82,373	2,77,58,370	79,25,954	1,57,99,951	2,98,08
Stamps, Post Cards, Printing and Stationery	4,76,05,469	4,13,03,053	27,93,360	34,60,854	28,20
Maintenance of Assets	9,88,38,493	59,55,726	2,03,55,299	7,13,56,365	11,71,10
Expenditure on Petty and other Works	18,50,56,772	1,21,34,499	4,13,82,844	13,03,98,831	11,80,59
Postal Expenses	1,08,55,20,277	1.08,55,20,277	-	-	-
Telegraph Traffic	10,92,36,676		10,92,36,676	-	-
Wireless Expenses	58,01,636	-	-	-	\$8,01,63
Telephone Expenses	39,22,14,284	-	-	39,22,14,284	7.
Transfer of Advance Rentals under OYT & other schemes					
to Capital	10,00,00,000	30.17.000	3,21,90,000	16,63,07,000	12.44.00
Depreciation	20,37,17,000	38,57,000	3,21,90,000	16,63,07,000	13,63,00
Total	2,53,76,92,039	1,24,61,31,957	31,35,18,955	96,56,60,697	1,23,80,43
Inter-branch adjustment	-	(-) 2,42,90,280	(+) 38,47,673	(+) 2,86.63,400	(-) 82,20,79
Credits to Working Expenses	18,77,40,252	12,05,61,582	1,83,92,423	4,84,20,490	3,65,75
Net Working Expenses	2,34,99,51,787	1,10,12,80,095	29,89,74.205	94,59,03,607	37,93,88
Net Receipts	36,10,29,503	41,35,891	(-) 2,42,59,885	37,13,95,652	97,57,84
Dividend to General Revenue	13,18,80,160	1,36,60,094	4,59,93,742	7,06,22,597	16,03,73
Surplus (+) / Deficit (+)	(+) 22,91,49,343	(-) 95,24,193	(-) 7,02,53,627	(+) 30,07,73,055	(+) 81,54,10

APPENDIX V

Revenue Reserve Fund

(Rupees in lakhs)

	Balance as on 1-4-1970	Amount appropriated from surplus	Interest on the balance at the credit of the Fund	Amount appropriated from the Fund	Balance as on 31-3-1971
Postal	(-) 38,42	(-) 96	(-) 1,79	1,32	(-) 42,49
Telecom.					
Telegraphs	(-) 34,39	(-) 7,03	(-) 1,79	3,06	(-) 46.27
Telephones	73,71	(+) 20,08	3,69	5,10	92,38
Wireless	(-) 27	(+) B2	100	- 11	44
Total Telecom.	39,05	(+) 13,87	1,90	8,27	46,55
Total	63	12,91	11	9,59	4,06

Capital Reserve Fund

(Rupees in lakhs)

	Opening balance	Conti	ribution	Interest on	Withdrawals	Closing balance
Year	at the beginning of the year	From Surplus	Supplementary depreciation	balance		at the end of the year
1968-69	2,20	-	-	9	-	2,29
1969-70	2,39	0.75		8	1,20	1,17
1970-71	1,17	10,00	4,23	-	4,23	11,17

Note: With effect from 1-4-1970, the balance at the credit of the Fund is netted against the dividend bearing capital outlay and does not carry interest.

)x

APPENDIX VI

Monetary Transactions

COLLECTION		Rupees (lakhs)
Postage and Message Revenue (excluding Telegraph charges realised in cash)		85,28
Telegraph charges realised in cash		20,16
Felephone Revenue		1,19,34
Receipts on account of Money Orders, Indian Postal Orders, etc.		12,43
Miscellaneous Receipts		33,89
	Total	2,71,10
Soney Orders and other Trust Transaction		
Money Orders (including collection of V. P. Posts) :		
(i) Domestic		6,10,23
(ii) International		0.3
ndian Postal Orders sold		3,31
Savings Bank Deposits		5,77,70
remia realised on Life Insurance & Endowment Assurance policies (including fines and medical fee realised)		2,81
Dustoms duty realised		2,65
		11,96,70.3
Includes transfer transactions of accounts from one Post Office to another.		

DISBURSEMENT		Rupees (lakhs)
Payment to staff		1,52,24
Maintenance of assets		9,88
Expenditure on petty and other works		18,51
Conveyance of Mails		13,41
Pensionary charges		5,18
Transfer of advance rental under OYT and other schemes to Capital		10,00
Depreciation		20,37
Dividend to General Revenues		13,19
General expenses		5,40
	Total	2,48,18
Works expenditure (includes increase/decrease in store suspense accounts		51,97
Money Orders and other Trust Transactions		
Money Orders paid (including collection on account of V. P. Posts) :		
(i) Domestic		5,91,27
(ii) International		-57
Indian Postal Orders paid		3,43
† National Savings Certificates discharged		12,98
* Savings Bank withdrawals		4,93,30
Defence Savings Certificates discharged		5
Value of Life Insurance & Endowment Assurance policies paid		1,33
Cash Certificates discharged		71
Military pension paid		11,44
British Postal Orders paid		1.05
† National Plan Certificates discharged (10 years)		1,20
National Plan Savings Certificates discharged (12 years)		56,77
		11,74,1
* locludes transfer transactions of accounts from one Post Office to another. ‡ Inclusive of Interest.		

APPENDIX VII

Post Offices, Letter Boxes and Carriage of Mail (excluding Air Lines) (Kilometres as on 31st March)

Circle	Post	Offices	Lett	er Baxes	Rural Delin Perma	very Staff	Raily	vays
	1971	1970	1971	1970	1971	1970	1971	1970
Andhra	11,176	10,952	18,946	19,479	4,321	6,567	10,250	9,250
Assam	2,125	2,058	3,345	3,256	1,582	2,211	2,116	2,070
Bihar	6,857	5,734	10,368	10,036	4,373	4,303	5,384	5,315
Delhi	269	295	1,134	1,070	63	48	89	.09
Gujarat	4,746	4,377	12,159	11,216	3,017	4,813	10,845	7,963
Jammu and Kashmir	846	944	892	1,031	383	376		-
Kerala	3,296	3,189	10,172	9,109	3,349	4,080	1,278	1,192
Madhya Pradesh	2,630	2,650	5,432	5,312	2,837	1,994	6,266	6,266
Maharashtra	6,061	5,567	15,953	16,084	4,911	4,546	7,419	7,243
Mysore	4,977	4,617	11,017	11,085	2,042	1,935	2,428	2,428
Orissa	3,302	3,018	5,108	4,582	1,279	2,007	4,572	3,080
Punjab	5,089	4,891	12,010	13,121	3,428	3,645	7,714	7,686
Rajasthan	3,388	3,067	7,459	6,914	1,995	1,753	6,598	6,561
Tamil Nadu	8,268	8,232	27,138	27,605	5,160	8,361	4,002	4,004
Uttar Pradesh	10,589	10,387	26,894	28,275	6,398	6,268	8,606	8,756
West Bengal	4,674	4,612	13,591	13,542	1,095	3,594	13,947	14,030
Total	78,293	74,590	1,81,618	1,81,717	46,233	56,501	91,514	85,933

Steamer Sea, River		Motor	r Service	Mail	Carts	Rur	ners	T	otal
1971	1970	1971	1970	1971	1970	1971	1970	1971	197
50	50	21,474	20,809	395	52	49,672	48,974	81,841	79,13
84	119	5,971	5,984	-	-	18,834	13,948	27,005	22,12
-		4,878	4,878	8,307	8,307	30,803	30,760	49,372	49,2
_	_	23	23	-	77.7	270	262	382	3
43	43	12,674	13,257	898	824	18,454	17,999	42,904	40,0
-	-	3,822	3,807	-	76	5,504	5,118	9,326	9,0
1,540	1,540	8,869	8,841	652	629	10,297	10,050	22,636	22,2
1	-	12,855	12,655	533	-	25,587	26,154	45,241	45,6
10	56	49,842	42,554	987	1,005	28,969	28,890	87,227	79,7
76	76	38,301	35,238	125	125	21,727	21,657	62,657	59,5
23	23	9,081	10,204	828	176	27,407	19,885	41,911	33,3
177	-	9,702	8,873	3,871	3,617	28,368	25,866	49,655	46,0
-	-	1,815	1,727	140	109	28,912	28,495	37,465	36,
48	48	19,778	18,448	3,344	4,163	26,730	25,870	53,902	52,
-	100	15,462	15,091	566	621	15,525	12,697	40,159	37,
1,526	1,526	10,498	10,378	1,196	1,185	25,446	25,215	52,613	52,
3,400	3,481	2,25,045	2,12,767	21,832	21,422	3,62,505	3,41,840	7,04,296	6,65,

*

APPENDIX VIII

Post Offices

Permanent Post Offices

	Departm	ental Post Offic	es	Pos			
Year	Urban	Rural	Total	Sub Offices	Branch Offices	Total	
1970-71	8,610	69,683	78,293	1,261	70,286	71,547	
1969-70	8,145	66,445	74,590	898	64,548	65,446	

Experimental Post Offices

1970-71 ... 30,766 1969-70 ... 30,365

Letter Boxes

1970-71 ... 2,19,025 1969-70 ... 2,04,036

APPENDIX IX

Postal Traffic from India to Foreign Countries-Estimated

(excluding Nepal, Pakistan and Ceylon)

		Air Mail an	ticles	Surface Mail	articles	Total		
Class of Articles		Unregistered	Registered	Unregistered	Registered	Unregistered	Registered	
Letters		1,29,07,531	13,98,359	64,55,063	86,534	1,93,62,594	14,84,893	
Post cards		13,11,835	3,897	7,93,293	828	21,05,128	4,725	
Aerograms		2.94.42.527	14,910	-	9=	2,94,42,527	14,910	
All other articles		57,89,543	1,97,390	2,46,37,698	3,59,671	3,04,27,241	5,57,061	
	Total	4,94,51;436	16,14,556	3,18,86,054	4,47,033	8,13,37,490	20,61,585	

Postal Traffic from India to Nepal, Pakistan and Ceylon-Estimated

Manager Construction and Con-		Air Mail articles		Surface Mail articles		Total	
Class of Articles		Unregistered	Registered	Unregistered	Registered	Unregistered	Registered
Letters		12,73,394	84,492	52,08,586	86,616	64,81,980	1,71,108
Post cards		3,16,962	28	78,36,398	83,653	81,53,360	83,681
Aerograms	- 1	19,63,137	952	-	-	19,63,137	952
All other articles		1,83,742	8,820	20,36,134	36,483	22,19,876	45,303
	Total	37,37,235	94,292	1,50,81,118	2,06,752	1,88,18,353	3,01,044

TX

Telephones

	Working EXTENSIONS					Townstein to	Total Telephone	
District/Circle	including junctions	From PBXs/PABXs	From DELs	From P.C.Os	L. D. P.C.Os	Junctions to PBXs/PABXs	sets connected to Departmenta network	
Districts:	AND STATE							
Ahmedabad	14,513	3,581	2,489	31	-	692	19,922	
Bangalore	18,606	6,424	3,196	51	1-1	859	27,418	
Bombay	125,260	55,890	20,177	-	120	10,545	190,782	
Calcutta	107,093	41,628	15,280	100	-	8,527	155,474	
Delhi	84,265	29,786	19,640	-	-	4,642	129,049	
Hyderabad	23,997	6,214	2,893	-	12	1,142	31,963	
Kanpur	10,734	1,750	975	-	17.5	297	13,162	
Madras	46,580	15,332	7,928	-	-	3,415	66,425	
Poona	11,285	4,262	1,661	-		532	16,676	
TOTAL	442,333	164,867	74,239	82	1	30,651	650,871	
Circles: Andhra	38,256	2,538	2,481	53	316	356	43,288	
Assem	19,467	4,309	2,461	112	121	340	26,130	
Sihar	34,300	3,753	2,675	116	284	404	40,724	
Gujarat	47,950	2,738	3,774	334	126	526	54,396	
ammu & Kashmir	7,664	2,649	1,185	25	43	88	11,478	
Corala	37,997	3,851	4,213	93	122	645	45,631	
Madhya Pradesh	34,945	3,152	3,124	166	124	302	41,209	
Maharashtra	49,648	4,715	4,577	700	298	565	59,373	
Tysore	30,975	1,452	2,451	555	470	216	35,687	
Orissa	12,298	1,493	1,509	188	185	110	15,563	
unjab	53,713	5,647	4,753	193	289	- 415	64,180	
tajasthan	28,721	3,206	2,402	746	278	389	34,964	
famil Nadu	58,896	3,828	5,634	311	219	884	68,004	
Jttar Pradesh	63,276	7,877	4,203	391	368	563	75,552	
Vest Bengal	20,917	3,432	1,720	269	160	265	26,233	
TOTAL	539,023	54,640	47,162	4,252	- 3,403	6,068	642,412	
GRAND TOTAL	981,356	219,507	121,401	4,334	3,404	36,719	1,293,283	
ercentage in Districts to Grand Total	45.07	75.10	61.15	1.89	0.03	83.47	50.32	

APPENDIX XI

Telegraph Offices

Circle; Dist	Departmental	Combined offices	Railway & C Railway	anal offices Canal	Total
Andhra	22	1,296	482	_	1,800
Assam	9	499	216	-	724
Bihar	33	1,181	[13]	2	1,32
Delhi	13	82.	-	-	9
Gujarat	11	3,004	1,061	4	4,08
J & K	2	123	3	12.	14
Kerala	10	995	130	77.0	1,13
Madhya Pradesh	13	952	482	-	1,44
Maharashtra	37	1,041	470	120	1,66
Mysore	14	1,242	296	750	1,55
Orisia	6	600	110	-	72
Punjab	17	450	328	478	1,27
Rajasthan	9	711	497	108	1,32
Tamil Nadu	27	1,486	565	-	2,07
Uttar Pradesh	28	1,539	409	809	2,78
West Bengal	.18	1,249	315	96	1,67
Total	247	16,450	5,503	1,629	23,82

APPENDIX XII

Personnel - Gazetted and Non-Gazetted

Gazetted

		Class I	Class 11	Tota
Chairman, P & T Board / Director-General		1	_	i
Senior Members, P & T Board		3	-	3
Members, P & T Board		3	_	3
Senior Administrative Grade		50	_	50
Chief Engineer (Civil)		1		1
Secretary, P & T Board		1	-	1
Indian P & T Traffic Service				
Presidency Postmasters		5	-	5
Telegraph Engineering Service Class I				
Junior Administrative Grade		97	120	97
Senior Time Scale		402	-	402
Junior Time Scale		104	-	104
Telegraph Engineering Service Class II		-	1,654	1,654
Telegraph Traffic Service		13	150	163
Indian Postal Service				
junior Administrative Grade		44	-	44
Time Scale		232	_	232
Postal Superintendent's Service		-	282	282
Postmaster's Service		14.	68	68
Central Secretariat Service				
Grade I		9	-	9
Section Officers		2	58	60
Private Secretaries		_	8	8
General Central Service		166	497	663
	Total	1,133	2,717	3,850
Audit & Accounts		23	144	167

Non-Gazetted

	Class III	Class IV	Total
P & T Directorate	985	251	1,236
Circle Offices	3,847	1,030	4,877
ostal Services			
Postal	139,552	35,319	174,871
Railway Mail Service	24,079	14,073	38,152
Mail Motor Service	1,113	291	1,404
Returned Letter Offices	682	85	767
Postal Life Insurance	91	20	111
elegraph Services	7		
Telegraph Traffic	15,991	8,387	24,378
C.A.O. Telegraph Check	343	54	397
Telegraph Engineering	109,450	16,521	125,971
elecom, Factories			
Administrative	974	443	1,417
Industrial Workers	-	-	7,164
tores			
Administrative	1,784	1,165	2,950
C.A.O. Telecom, Stores	397	84	481
Training Centres	268	210	478
Civil Engineering Wing	1,262	394	1,650
Extra Departmental			199,798
Audit & Accounts	6,953	687	7,640


					Summary
		Garetted	Non-Gezetted	Others	Total
Departmental		3,850	379,146	_	382,996
Extra-Departmental				199,798	199,798
Industrial Workers			-	7,164	7,164
	Total	3,850	379,146	206,962	589,958
Audic & Accounts		167	7,640	terrand 5	7,807

APPENDIX XIII

Number of Employees-Scheduled Castes/Tribes

as on I-I-1971

	Total number of	Schede	uled Castes	Scheduled Tribes		
Classification of Posts / Services	employees as on I-I-71	Number	Percentage to total employees	Number	Percentage to total employee	
Permanent						
Class I	465	5	1%	_	-	
Class II	1,022	4	-	2	-	
Class III	1,91,693	22,734	11.3%	4,150	2,1%	
Class IV (excluding aweepers)	47,104	7,138	15.0%	1,837	3.9%	
Class IV (sweepers)	925	829	89.6%	7	0.75%	
Temporary						
Class I	382	4	1%	2	0.5%	
Class II	994	29	3%	. 3		
Class III	76,703	11,422	14.6%	2,919	3.8%	
Class IV (excluding sweepers)	21,863	4,761	21.0%	1,078	4.9%	
Class IV (sweepers)	494	439	92.9%	7	1:4%	





REPORT 1970 - 71

(ACTIVITIES)


INDIAN POSTS & TELEGRAPHS



GOVERNMENT OF INDIA

POSTS AND TELEGRAPHS BOARD

NEW DELHI



CONTENTS

4000								PAGE
ENTRO	DUCTORY							
T.	Organisation of the Depa	rtme	nt .	44				
2.	Administrative Units .						75	1
3.	Setting up of a Medical (Cell in		AT	Dire	ctores		3
4.	Formation of a new P. &	TC	ivil Cir	ele M	o V	at Ma	dene	4
	and Telephone District	at	Kanpi	ET.			-	- 2
5-	Creation of a cell regarding and Scheduled Tribes	g res	ervation	i for	Sched	uled C	Instes	
6.			*	+	*		1	4
	Efficiency Bureau Civil Defence	- 30	*	+			34	5
7.	Civil Detence .		+2	+				5
FINAN	ICIAL REVIEW							
11.	Commercial Character of	the T						
7.50	surplus	the T	separtn	icnt :	and u	tilisati	on of	6
2.	Budget Estimates 1971-72					12		6
3.	Capital Outlay	9	3				1	77
4-	Renewals Reserve Fund			W. P.		71.07	+	7
5-	49 1 4 W			-				7 8
6.	Revenue Reserve Fund	150		100	-		*	
7-	Integration of Accounting	Proc			*			9
		1000	30000		-			9
GENE	AL							
I.	Traffic Statistics .				400			10
2.	Staff			9				10
3-	Central P. & T. Advisory	Com	ncil				. 40	10
- 4-	O. & M. Activities .						8	11
5-	Work Study Unit .						9	11
6.	Welfare Activities .							12
7-	Staff Relations				188	1		16
8.	Public Relations	N	100					20
9.	Vigilance Organisation.							22
10.	Propagation of Hindi .	-			1	2	7	
11.	Dak Tar				4.1		-	22
12.	Broadcast Receiver Licer					1	200	22
13.	Complaints Organisation					<i>iii</i>	*	23
34.	Dultding					*	1	24
100	Dutining + .	-	**		. +	-		2.4

		P	AGE
ġ	STAL		
	1.	International Postal Relations	27
	2.	Foreign Airmail Letters	27
	3.	Foreign Air Parcels	28
	4.	Foreign Letter Mail Account ,	28
	5.	Postal Life Insurance	29
	6.	Savings Bank	30
	7.	Enhanced Rate of Interest on 12 Year National Plan Savings Certificates retained beyond the date of maturity ,	31
	8.	Increased rate of interest on 12-Year National Defence Certificates	31
	9.	Increase in the rate of commission payable to authorised Agents for the sale of Savings Certificates	32
	10.	Vesting of power with E. D. Branch Postmasters to do Savings Certificates work independently	32
	II.	Enhanced rate of interest at 4.75 per cent per annumn on 10-Year Defence Deposit Certificates introduced on	
		10-11-1962	32
	12.	Increase rate of interest on 7-Year N. S. Ca. (IV Issue) .	32
	13.	Revision of Tariffs (Postal)	33
	14.	Amendment of the Indian Post Office Act, 1898 .	33
	15.	Postal concessions to troops serving in Jammu and Kash-	
	20-	mir	33
	16.	Revision of sale price of books of Form R. F. 54 and M. O. 51	33
	17.	Provision of Letter Boxes for Local Letters	34
	18.	Delegation of powers to Senior Superintendents of Post Offices with regard to grant of Ex-gratia Compensation	34
	19.		34
		man and the state of Circles	34
	20.	The second secon	35
	21.	Night Post Offices Concession to National Defence Fund, Prime Minister's	
	22.	National Fund etc.	35
	23.	1808	35
	24.	of conveyance	35
	25.	Introduction of speedier and cheaper routeing to Foreign	36
	26.	Country of the countr	36
	27.	as a second Committee	36
	28.		38
	20.		41

							PAGE
30.	Expansion of Post Offices	+27	10	*	1977	9	42
31.	Delivery and collection of mails			13	34		43
32	and the second second			+00	200	3	44
	OMMUNICATIONS						
							45
I.	Departmental Telegraph Service		B.				45
2.	Teleprinters	+	14				45
3-	Special Telegraph facilities	*	-			14	45
4-	Telegraph circuits on lease					83	45
5	Teleprinter Exchanges (Telex) International Telex Service				*		46
6.		想	3	1	70		48
7+	V. F. T. Systems				*		48
8.	Telegraph Offices		200	-		7.4	48
9.	Local Telephones		-	*	53	110	48
10.	Waiting List		10	+	+1		700
II.	Exchange capacity	3.5	1.5	100	7		48
12.	Crossbar Exchanges , +	+		1	+	100	39
13.	Trunk Telephone Services	-	- 60		\$3		50
	(a) Manual + +	141	(0)	190	13	iit.	50
	(b) Subscriber Trunk Dialling	+		34	1		50
	(c) Trunk Automatic Exchanges (d) Special Service	-		4			50
	(d) Special Service	- 2		+		33	52
	(e) Trunk Traffic			3	40		52
14	en t C. b and nobie	veme	nts	1740			52
-	(i) Coaxial Cable Schemes	-					52
	(ii) Microwave Radio Rday Sy	stems			4		53
	(iii) Indo-Ceylon UHF Link				4	400	57
	(io) Railway Electrification				1	2	57
	(v) Open Wire Carrier System	*		-			58
	(or) Long Distance Public Call (Offices				- 20	58
							50
15	. Development Louis and Cree	ins					60
16	. International Telephone Service	SE .		-	14		
17	Regional Maintenance Organis	ation	-	-	110		61
18		the P	. & T.	Box	ird		62
19	. Own Your Telephone Scheme			1. 1	+	-	64
20	Telephone Advisory Committee	res.		3	383	13	65
21		4					65
22	and a second of the Title of	li			7		67
23	The second secon				+		67

		PAGE
24. Tel	ecommunication Training Centres	71
The second secon	ecommunication Research Centre (T. R. C.)	73
	rision of Tariffs	84
400000000000000000000000000000000000000		
APPENDICES		
I,	List of stations where new Telephone Exchange have been opened during the year 1970-71 upto 31-12-70	85
II(A)	Main Automatic Exchanges Installations com- pleted from 1-4-70 to 31-12-70	91
III(A).	List of important buildings completed between 1-4-70 to 15-12-70	92
III(B).	List of Auto Telephone Exchange building completed during 19970-71	94
IV.	Training capacty of Training Centres .	95
V.	Number of Trainees trained during 1970-71 in initial courses	964
VI.	Particulars of Refresher Courses	96
VII.	Number of Trainees trained during 1970-71 in refresher courses	97
VIII	Expansion Plans for Training Centres .	98
IX-(A),	Comparative statement showing the number of postal complaints	99
IX(B),	Statistics of Telegraph Complaints .	101
X.	Statement showing circle wise information regard- ing progress made in provision of accommodation in Post Offices and R. M. S. Buildings	100
XI.		100
XII.		101
XIII.		tol
XIV.		3.10

INTRODUCTORY

1. Organisation of the Department.-The Posts and Telegraphs Department comes under the administrative control of the Government of India in the Department of Communications of the Ministry of Information, Broadcasting and Communications. The Secretary of the Department of Communication is holding charge of the office of the Director-General, Posts and Telegraphs, and is also the Chairman of Posts and Telegraphs Board. The P. & T. Board and Director-General, Posts and Telegraphs, between them, exercise all the powers of the Department of Communications in administrative matters. The P. & T. Board is responsible for the development maintenance and expansion of Postal, Telegraph, Telephone and Wireless Communications throughout the country. In addition to the work relating to wireless licences it discharges certain agency functions in respect of the Government Savings Bank, National Savings Certificates, Postal Life Insurance Policies and collection of customs duty on Postal articles on behalf of other departments of the Government of India,

The P. & T. Board was reconstituted with effect from the 1st May, 1966 and since 1st August, 1967 the P. & T. Finance functions have been fully integrated with the P. & T. Department on the pattern of the Railway Board.

The Board now consists of the following:-

- 1. Chairman (Director-General).
- 2. Senior Member (Finance).
- 3. Senior Member (Posts).
- 4. Senior Member (Telecommunications Operations).
- 5. Member (Banking and Insurance).

- 6. Member (Telecommunications Development); and
- 7. Member (Administration).

The Sr. Member (Finance), Sr. Member (Posts), and Sr. Member (Telecommunications Operations) are ex-officio Additional Secretaries to the Government of India in the Department of Communications, (P. & T. Board). Sr. Member (Finance), continues, in addition, to function as Additional Secretary to the Government of India in the Ministry of Finance (Department of Expenditure). The other three Members, namely Member (Banking and Insurance), Member (Telecommunication Development) and Member (Administration) are ex-officio Joint Secretaries to Government in the Department of Communications (Posts and Telegraphs Board).

The Sr. Member (Finance) controls the Finance and Accounts Service and is incharge of the Financial Advice, Accounts and Budget cells of the Board and of the new financial service units namely the Statistics and Costing Cells and the Efficiency Bureau. He is also responsible for the billing and collection of telephone revenue. The Senior Member (Posts) is incharge of all matters relating to the Postal and R.M.S. branches including Foreign Post, Mail Motor Services etc. He is responsible for operational matters, rates and tariffs as well as all staff and establishment matters and planning pertaining to the Postal and R.M.S., branches. The Sr. Member (Telecommunications Operations) is incharge of matters relating to traffic rates and tariffs, maintenance of telecommunication assets and all staff and establishment matters pertaining to the telecommunication branch. The Member (Banking and Insurance) is incharge of agency functions of the Department such as Savings Bank, Savings, Certificates, Postal Life Insurance and Broadcast receiver licences. The Member (Telecommunications Development) is incharge of Planning and Development on the Telecommunications side and the P. & T. Civil Wing. The Member (Administration) is incharge of general service matters like disciplinary cases; O. & M., publicity, petitions, welfare and staff and establishment matters of the Directorate.

The constitution of the P. & T. Board provides for the setting up of Sub-Boards to deal with matters concerning only one particular Branch with a view to expedition of work. The decisions taken in such Sub-Boards are, however, to be reported to the P. & T. Board for information. Three such Sub-Boards have been constituted so far:—

- 1. Postal Sub-Board for the Postal Branch,
- Telecommunication Sub-Board for the Telecommunications Branch, and
- Workshops Sub-Board for the P. & T. Workshops Organisation.
- 2. Administrative Units.—For administrative convenience the activities of the Department have been divided into a number of territorial and functional units. The major units are in the charge of officers in the Senior Administrative Grade while the minor units are under officers of the Junior Administrative Grade. There are at present 15 territorial units called P. & T. Circles, viz., Andhra Pradesh, Assam, Bihar, Gujarat, Jammu and Kashmir, Kerala, Madhya Pradesh, Tamil Nadu, Maharashtra, Mysore, Orissa, Punjab, Rajasthan, Uttar Pradesh and West Bengal. Functional units consists of one postal unit at Delhi and nine Telephone Districts one each at Bombay, Calcutta, Delhi, Madras, Hyderabad, Bangalore, Ahmedabad, Poona and Kanpur in addition to units for specific purposes viz., Additional Chief Engineer, Posts and Telegraphs, Jabalpur, Director Telecommunications Training Centre, Jabalpur, Regional Directors Telecommunications Bombay, Madras, Calcutta and New Delhi, General Managers, Projects, P. & T. Calcutta and Madras, General Manager, Telecommunication Factories, Calcutta, Chief Controller of Telegraph Stores, Calcutta, Deputy Director of Postal Life Insurance, Calcutta, P. & T. Training Centre, Saharanpur, Postal Training Centres, Baroda, Mysore, and Darbhanga and four P. & T. Civil Circles, two at Delhi and one at Calcutta and one at Bombay.

- 3. Setting up of a Medical Cell in the P. & T. Directorate.—
 It has been decided to set up a Medical Cell in the P. & T. Directorate under the charge of a senior medical officer for bringing about improvement in the working of the P. & T. Dispensaries, coordinating the activities connected with the medical facilities, strengthening and expanding of medical organisation of the Department, etc., etc. A post of Director (Medical) in the scale of Rs. 1,300/1,800 plus Non-Practising Allowance of Rs. 600 p.m. and other usual allowances has accordingly been sanctioned on 3rd November, 1970.
- 4. Formation of a new P. & T. Civil Circle No. V at Madras and Telephone District at Kanpur.—A new P. & T. civil circle No. V under the charge of a Superintending Engineer has been sanctioned on 26th June, 1970, with headquarters at Madras, to handle the building work of Southern region. The civil Division at Madras, Trivandrum, Bangalore and Hyderabad and a new planning Division have been placed under the control of this civil circle.

A new Telephone District under the charge of a District Manager has been sanctioned on 30th September, 1970 by upgrading the Kanpur Phones Engineering Division. The jurisdiction of the newly formed Kanpur Telephone District extends over the entire Kanpur Telephone system.

5. Creation of a Cell Regarding Reservation for Scheduled Castes and Scheduled Tribes in Services.—A Cell under the control of Director (Staff) P. & T. Directorate who is also the Liaison Officer for work relating to representation of Scheduled Castes and Scheduled Tribes in services/posts for the P. & T. Department was created in the Directorate towards the end of April, 1970. The functions of the Cell are to ensure compliance of the orders of reservation issue from time to time by Government in favour of Scheduled Castes and Scheduled Tribes, prompt disposal of the grievances of the employees of these classes and scrutinise and consolidate the statistical data-received from offices subordinate to the Directorate.

- Efficiency Bureau,—The Efficiency Bureau submitted two reports:—
 - (i) A study on supply of spare parts for telephone exchanges.
 - (ii) A study on Telecommunication Stores,

These reports were considered by the P. & T. Board. The report on Spare Parts has been accepted with some amendments and necessary further action is being taken in the Directorate.

The report on the Telecommunication Stores is under consideration.

A further report on 'Analysis of expenditure on overtime allowance and measures for controlling it' will be submitted shortly.

7. Civil Defence.—Full advantage continues to be taken of the facilities provided for training in various aspects of Civil Defence at the National Civil Defence College, Nagpur. During the year twenty six officials were deputed for training. Other appropriate measures were also being taken in accordance with the instructions of the Ministry of Home Affairs in regard to Civil Defence.

FINANCIAL REVIEW

Commercial character of the Department and utilisation of surplus.-The accounts of the Posts and Telegraphs Department are maintained on a commercial basis. According to the revised convention between the Department and the General Revenues effective from 1st April, 1970, the Department pays dividend to the General Revenues at the rate of 4.75 per cent on the net Capital advanced upto 1963-64, reduced by its share of accumulated surplus as on 31st March, 1960 and further reduced by the balance in the Renewals Reserve Fund till the end of 1963-64. On the additional Capital Outlay after 31st March, 1964 (including mean Capital Outlay during the year on account) reduced by the net accretion to the Renewals Reserve Fund from 1st April, 1964 to 31st March, 1970 and thereafter by the balance at the end of the relevant year in the P. & T. Capital Reserve Fund, the dividend is payable at the rate of 6.75 per cent. The latter rate of dividend will be kept 0.75 per cent above the railway rate of dividend from time to time

2. Budget Estimates 1971-72.

(In crores of Rupces)

Item		B.E. 70-71	P.E. 70-71	B.E. 74-72
Revenue Receipts		256.82	260.93	285.12
Working Expenses (Net)	-	229,88	239.13	260 (9
Net Receipts	1	26.94	21,80	25.03
Dividend to General Revenues	+	14.80	13.87	15.42
Surplus + +	-	12,14	7.93	9,61
Appropriation to Revenue Reserve Fund		10.98	7.93	3 61
Appropriation to Capital Reserve Fund		1.16	11	6,00

Two loans amounting to Rs. 19.61 crores and Rs. 7.71 crores were taken from the General Revenues in the years 1967-68 and 1968-69 respectively. Each of these loans is repayable in three equal annual instalments. However, during

the year 1969-70, the second instalment of the loan taken in 1967-68 and the first and the second instalments of the loan taken in 1968-69 were re-paid to the General Revenues. A sum of Rs. 9.59 crores is due to be paid to the General Revenues during 1970-71 in respect of the last instalment of the loans taken in 1967-68 (Rs. 6.89 crores) and that in 1968-69 (Rs. 2.70 crores). The amount available for repayment of this loan liability is anticipated to be Rs. 7.93 crores resulting in a shortfall of Rs. 1.66 crores. After meeting this shortfall, partially from the balance of Rs. 0.65 crores in the P. & T. Revenue Reserve Fund, the balance of Rs. 1.01 crores will have to be covered by taking another loan from the General Revenues during 1970-71. A sum of Rs. 0.39 crores will be required during the year 1971-72 to repay the first instalment of the loan taken in 1970-71. Including the anticipated loss of Rs. 4.49 crores in the payment of dividend due for the year, a loan of Rs. 4.88 crores will be required from the General Revenues during 1971-72.

The financial position having improved at the Final Grant Stage, no loan was taken during 1970-71. Consequently no provision has been made in BE 1971-72 towards repayment of loan. The regular Budget BE 1971-72, however, assumes a surplus of Rs. 9.61 crores after meeting the due dividend for the year.

- 3. Capital Outlay.—On the first April, 1970, the total Capital Outlay of the Department stood at Rs. 430.60 crores. At the end of the current year and ensuing year, it is expected to be at Rs. 492 crores and Rs. 581 crores respectively.
- 4. Renewals Reserve Fund.—This fund is designed to meet the cost of rehabilitation of wasting assets and transfer of the cost of assets sold or abandoned without being replaced. Annual contribution to the fund is charged to Working Expenses on the basis of a formula which takes into account lives of assets and the likely increases in replacement values. With effect from 1967-68, no interest accrues on the balance in the Fund. The contributions, include, in addition to the amount calculated according to the above formula, the amount

of interest which the balance in the Fund would have earned at the rate of 3.75 per cent. The Fund closed with a balance of Rs. 118.77 crores on 31st March, 1970,

The Fund has been closed at the end of 1969-70 and the balance at its credit on 31st March, 1970 has been netted against the dividend bearing capital Outlay. Depreciation calculated on the historical cost of assets, will be charged to expenditure and transfered annually to meet a part of Capital expenditure of the year. Supplementary provision will also be made towards the inflationary element of the cost of replacement of assets. This will be funded initially in the P & T Capital Reserve Fund and will be utilised for meeting the Capital expenditure.

5. Capital Reserve Fund,-This Fund has been created with effect from 1st April, 1968 with a balance of Rs. 2.20 crores by transfer of balances at credit of the Telephone Development Fund (Rs. 1.34 crores) and Posts and Telegraphs Development Fund (Rs. 0.86 crores) on closure of Funds with effect from 31st March, 1968. Contribution to the Fund is made out of the surplus of the year. With effect from the year 1970-71, provision for supplementary depreciation towards inflationary element is also to be credited to this fund. No contributions were made to the Fund during the years 1968-69 and 1969-70. A sum of Rs. 1.20 crores was withdrawn from the Fund during the year 1969-70. The Fund closed with a balance of Rs. 1.17 crores. With effect from 1st April, 1970, no interest accrues on the balance in the the Fund. Sums of Rs. 4.23 crores and Rs. 3.89 crores being the anticipated. Supplementary Depreciation provisions for inflationary element in the renewals and replacement of assets are expected to be transferred to the Fund during the years 1970-71 and 1971-72 respectively. A sum of Rs. 6 crores will also be appropriated to the Fund during 197-72 out of the surplus of year, (Rs. 4.23 crores and 3.69 crores) will be withdrawn from the Fund during 1970-71 and 1971-72 respectively. The estimated balance in the Fund at the end of the years 1970-71 and 1971-72 will be Rs. 1.17 crores and Rs. 7.36 crores respectively.

6. Revenue Reserve Fund.—This fund was introduced in 1960-61. The object was to meet out of the balance in the Fund, any shortfall in payment of dividend to General Revenues in case the net surplus of the Department in any year is not sufficient to meet the liability. Contributions to the Fund are to be made out of the surplus of the year. Interest on the balances of the Fund is also credited to it.

During 1969-70, a sum of Rs. 13,38 crores was contributed to the Fund. After withdrawing Rs, 12.77 crores towards repayment of instalments of loans together with interest thereon to the General Revenues, the Fund closed with a balance of Rs. 0.65 crores (including interest accrued thereon). Loans amounting to Rs, 1.01 crores and Rs. 4.88 crores will be advanced to the Fund by the General Revenues during the year 1970-71 and 1971-72 respectively as mentioned in para 2 above. In RE 1970-71 a loan of Rs. 1.01 crores was proposed to be taken from the General Revenues. The financial position having improved at the final Grant Stage, no loan was taken during that year. Instead, a sum of Rs. 2.65 crores was anticipated to be appropriated to the Fund. During 1971-72, a sum of Rs. 3.61 crores is anticipated to be appropriated to the Fund.

7. Intregation of Accounting Procedures.—(i) With the take over of Telecommunication accounting work in respect of the remaining units, the phased programme of taking over of the accounting work of the Telecommunication Branch from the Audit Department and integration of the same with the P. & T. Department has been completed during the year. Hereafter final accounts for the Telecommunication Branch will be consolidated in the P. & T. Department instead of in the office of the Accountant General, Posts and Telegraphs.

(ii) Based on the Finance and Revenue accounts prepared by the Accountant General Posts and Telegraphs, the P & T. Department compiled on the normal commercial pattern, a profit and loss account and a Balance Sheet in respect of Telecommunication Branch for the year 1968-69 which have been audited by the Accountant General Posts and Tele-

graphs.

GENERAL

Traffic Statistics

		190	18-49	1969-70 Actuals	1970-71 Estimated
I.	Postal Articles (excluding Mor Orders) (Millions).		264	6,176.4	6,522.4
2,	Registered Article (Millions)		75.8	181.1	183.6
3+	Money Orders Do.	-4	14.9	94.8	96.6
4-	Savings Bank Transaction (Mil	tions)	0.09	76,1	85-4
5.	Telegrams I	Do. 1	27.1	49-3	50,3
6.	A TOTAL TO A TOTAL	Do.	4-4	78.3 40.4	86.9 53.3
H-	Value of Money Orders issued (In Crores of Rupees)		150	591.5	611.3
9.	Telephones (Thousands)		170	1,217	1,319

- Staff.—The total staff (including Audit and Accounts employed in the Posts and Telegraphs Department on the 31st March, 1970 was 567.134 (including 189,701 Extra-Departmental Agents and 3,721 Gazetted Officers.)
- Central P. & T. Advisory Council.—The Heads of Circles' Conference was held in New Delhi from the 4th to 7th April, 1970.

The Eighth Meeting of the Central P. & T. Advisory Council was held on the 19th December, 1970 at Vigyan Bhavan New Delhi. A number of items were discussed and the recommendations of the Council obtained,

The Regional P. & T. Advisory Committees continued tofunction satisfactorily during the year. O. & M. Activities.—Importance continued to be attached to organisational methods. Work studies and methods of improvement of procedures continued to receive attention.

The Suggestion Scheme under which officials at all levels in the Department are encouraged to send in useful suggestions for consideration became more popular. As against 269 suggestions received during 1969, as many as 740 were received and considered in 1970. Cash awards amounting to Rs. 2,850 were made in respect of 31 suggestions which were found acceptable.

The Inspection Organisation was also quite active during the year. The Circle Offices at Lucknow, Trivandrum, Ahmedabad and Jaipur and the Telephone Districts at Delhi and Madras were inspected by this Organisation during the year. Officers of the Inspection Organisation also inspected 8 Divisional Offices and visited 60 field offices during the year.

5. Work Study Unit.—An Internal Work Study Unit was set up in 1967-68 in the P. & T. Department to undertake detailed studies of work done in various branches of Department with a view to evolve standards for staff for various items of work handled. The Unit was also required to conduct method study in respect of the above said items for simplification of methods and procedures of work, elimination of waste and enhancement of efficiency.

The programme for work study is approved and priorities fixed by the P. & T. Board. Earlier, in the year 1969-70, work studies on 12 assignments were completed. During the year 1970-71, 8 studies have already been completed and about six more studies are likely to be completed by March, 1971. Some of the reports have been accepted by the P. & T. Board, while some are under examination at various stages. The recommendations of the WS Unit are likely to result in rationalization of working procedures and in appreciable recurring annual savings to the Department too in some of the studies completed,

The Internal work study unit has also been providing necessary clarifications to the S.I.U. of the Ministry of Finance with regard to finalisation of their proposed standards in respect of studies concerning the P. & T. Department undertaken by them. As a result thereof, standards for sanction of Supervisory (Gazetted and non-Gazetted Staff in Circle Offices have since been finally approved by the P. & T. Board. The standards in respect of Postal Divisions, Clerical and Supervisory Staff, bifurcation/creation of divisions etc., have also been finalised.

6. Welfare Activities

P. & T. Welfare Advisory Board.—The Board held two meetings—one in January and the other in July, 1970.

Central P. & T. Welfare Fund Committee.—The Committee met twice during the year in January and in July 1970. The grant-in-aid to the Welfare Fund remained at Rs. 14 lakhs during the year.

During the year the ad hoc committee set up to consider hard cases for the grant of financial assistance from the Welfare Fund in relaxation of the existing rules approved financial assistance in 21 deserving cases involving a sum of Rs. 6,569.00.

Ministers' Benevolent Fund (P. & T).—The Ministers' Benevolent Fund has been functioning since August, 1966. It is based on the basis of self help as it is financed out of the contributions/subscriptions made by its members. The membership of the Fund is open to all wholetime (regular) P. & T. employees. The members of the Fund or their dependents only are entitled to get the benefits of the Fund. The present number of members of the Fund is 6,622 out of which 4,561 were enrolled during 1970-71.

Scholarships for Technical Education.—As in the previous years 350 scholarships (including 50 for diploma courses) were granted to dependents of P. & T. employees for technical education. 200 awards of Rs. 150 each for purchase of books were also given.

Co-operative Societies.—As a result of liberal financial assistance for furthering the cooperative movement, there has been further increase in the number of cooperative during the year, the number of cooperatives as on 30th June, 1970 was 444 as against 427 on 30th June, 1969. The break up is as under:—

Credit			7	\$1.00 E	183
Consumer	4	68	1	\$ 16	193
House building	E	-	14	4 24	45
Others		3	12	# 240	23
					444

Dispensaries.—The number of sanctioned full time P. & T. dispensaries remained at 20 in 19 stations. It has been decided to open an additional dispensary at Hyderabad where there is one dispensary already functioning. The existing dispensary at Meerut is being taken over by the C.G.H.S.

T.B. Beds.—The reservation of T.B. beds in various sanatoria hospitals for the benefit of P. & T. employees and members of their families continued to be extended. The total number of reserved T.B. beds is at present 162.

Holiday Homes.—Holiday Homes for the P. & T. staff continued to function at seven places viz., Matheran, Mount Abu, Mussoorie, Pachmarhi, Puri, Raigir and Simla,

A Holiday Home for Nainital was sanctioned but it could not be opened owing the non-availability of a suitable building. However, efforts are being made to get a suitable building early. Further efforts are being made to open more Holiday Homes in other places particularly in the South where there is non at present. According to the decision of the National Council (JCM) it has been decided to permit Central Government employees of other Ministries/Departments to avail of the facility of the P. & T. Holiday Homes, subject to availability after meeting the requirements of the P. & T. staff.

Other Welfare Institutions.—The number of other important welfare institutions as on the 30th June, 1970 was as under:—

Canteens:

Departmental		*0 1	+		+		61]	
Cooperative				6			169	417
Others		*					187	
Tiffin Rooms		1		1	9	4		621
Recreation Clubs		4	*		1		*	1,587
Dormitories	1	4		-	1	3	4	338
Rest Rooms/Retir	ring l	Rooms	00	10		14	- 3	384
R. M. S. Rest Ho	sases		25	4	1	14		305
Staff Welfare Cor	nmit	tees			2	400	-	1,440

Family Planning.—Wide publicity was given to the Family Planning programme in collaboration with the State Governments. Instructions were issued to the Heads of Circles to extend all possible assistance in the observation of National Family Planning Fortnight from 14th September, to 27th September, 1970 by organising the display of family planning films, lectures on Family Planning in P. & T. staff colonies, exhibition of notices of programmes in all post offices, dispensaries etc., and by using special cancellation marks during the Fortnight.

The Depot Holders Scheme in Post Offices for distribution of contraceptives was extended for one year from March, 1970.

P. & T. Sports.—The P. & T. Sports Control Board is now affiliated with almost all the National Federations except Hockey and Football. Efforts are being made to seek affiliation with these two Sports Federations and it is hoped that in the near future the P. & T. Sports Control Board will be recognised by them as well.

During the year, All India P. & T. competitions were held and teams in different games were selected to represent the All India P. & T. team in major tournaments and National championship of India. The All India P. & T. Teams took part in the following competitions:—

- 1. XXVII National Aquatic Championship at Bangalore.
- 2. IX Open National Atheletic Meet at Gurdaspur.
- 3. IV Open National Volleyball Championship at Allahabad.
- XXXII National and Inter Association Table Tennis Championship of India at Calcutta.
- IX Junior National Weightlifting and Best Physique contest at Bangalore.
- XI National Wrestling Championship of Indian Style at New Delhi.
- 7. National Kabadi Championship at New Delhi.

The All India P. & T. teams did very well in National Championships of the Country. The P. & T. Board has since agreed to organise coaching camp, in all the games for a week before participation in the National Championships and it is hoped that the P. & T. Sports standard will improve considerably.

Like last year the P. & T. Sports Control Board drew up the sports calendar for the year 1970-71 and accordingly the All India Sports competitions were held at various Regional Headquarters as given below:—

Events	Venue	Month
1. Badminton 2. Acquatics 3. Kabaddi 4. Volley ball 5. Table Tennis 6. Athetics, Cultural, Arts and Grafts 7. Wrestling, weightlifting & Best Physique 8. Football 9. Hockey	U.P. Trivandrum M. P. Rajasthan Maharashtra West Bengal Orissa Andhra Delhi	June 1970 July 1970 August 1970 September 1970 October 1970 November 1970 December 1970 January 1971 February 1971

During these All India competitions, P. & T. officials who were qualified in different games were given the opportunity to act as officials, judges, Referees and Coaches. These officials also acted as Members of the selection committee and helped the Board in spotting out the new talent on the basis of their performance and select a team to represent the P. & T. Sports Control Board for participation in National Competitions.

Daily Allowance to local players.—The Board decided to pay Rs. 2 per head per day to the local participants during the course of the All India competition and this will be implemented from next year.

Staggering of Athletics and Cultural Meet.—The P. & T. Sports Control Board has also decided to stagger Athletics from Cultural Meet from the next Sports Calendar year.

7. Staff Relations.-The relations between the Administration and the Staff during the period under review generally remained cordial. The recognition of the National Federation of Posts and Telegraphs Employees and its affiliated Unions/ Associations, which was withdrawn in September, 1968 as a consequence of their participation in the illegal strike, was restorted in the month of February, 1970 as a result of an Andhra Pradesh High Court judgment. The present position is that there are two recognised Federations in the Department, namely the National Federation of P. & T. Employees and the Federation of National P. & T. Organisations. The number of Unions/Associations federated to the first Federation is 9 and that federated to the other Federation is 14. there 6 Unions/Associations which are not federated to any of the above two Federations. A list of the recognised Unions/Associations of non-gazetted, non-industrial employees in the P. & T. Department is given below:-

National Federation of P. & T. Employees and the Unions/ Associations federated with it:-

 All India Postal Employees Union Class III, Dada Ghosh Bhavan, 1-Patel Road, New Delhi-8.

- All India Postal Employees Union—Postmen and Class IV, Dada Ghosh Bhavan, 1-Patel Road, New Delhi-8.
- All India R.M.S. Employess Union Class III, P. & T. House, 9-Pusa Road, New Delhi-5.
- All India R.M.S. Employees Union, Mailguards and Class IV, Dada Ghosh Bhavan, 1-Patel Road, New Delhi-8.
- All India Telegraph Engineering Employees Union Class III, Dada Ghosh Road, 1-Patel Road, New Delhi-8.
- All India Telegraph Engineering Employees Union— Line Staff and Class IV, Dada Ghosh Bhavan, 1-Patel Road, New Delhi-8.
- All India Telegraph Traffic Employees Union Class III, P. & T. House, Pusa Road, New Delhi-5.
- All India Telegraph Traffic Employees Union Class IV, Dada Ghosh Bhavan, 1-Patel Road, New Delhi-8.
- All India (P. & T.) Administrative Offices Employees Association Class III and IV, P. & T. House, 9-Pusa Road, New Delhi-5.

Federation of National P. & T. Organisations and Unions/ Associations federated with it:—

- National Union of Postal Employees Class III, EPT-31, Dev Nagar, New Delhi-5.
- National Union of Extra-Departmental Agents, EPT-31, Dev Nagar, New Delhi-5.
- National Union of Postal Employees Postmen and Class IV, City Head Post Office, Bangalore-2.
- All India P. & T. Accountants Association, EPT-9, Dev Nagar, New Delhi-5.
- All India Telegraph Traffic Ministerial Employees Union, T-8, Atul Grove, New Delhi-1.

- National Union of R.M.S. Employees Class III, 1-Murghkhana, Muktinagar, Lucknow-1.
- National Union of Telegraph Engineering Employees Line-staff and Class IV, 32-A, Jamaluddin Hussain Street, Tiruchirapalli.
- National Union of Telegraph Traffic Employees Class IV, Quarter No. EPT-52, Sarojini Nagar, New Delhi-23.
- All India R.M.S. Asstt. Superintendents and Inspectors' Association, Quarter No. EPT-35, Dev Nagar, New Delhi-5.
- All India P. & T. (including R.M.S.) Administrative Offices Association, No. 5249, Atul Grove, New Delhi-1.
- National Union of Telegraph Engineering Employees Class III, T-8, Atul Grove, New Delhi-1.
- Telecommunication Engineering Supervisors' Association (India), 5080, Kasera Mohalla, Ambala Cantt.
- National Union of R.M.S. Employees Mailguards and Class IV, Office, 144, Scindia House, New Delhi-1.
- National Union of Telegraph Traffic Employees Class III, (except Ministrial Employees and Officials belonging to Telegraph Traffic Supervisors cadre). B-5, P. & T. Colony, Jaipur.

Non-federated Unions/Associations:-

- All India Postal Accountants Association, 25, R. N. Mookerji Road, Calcutta-1.
- All India Association of Inspectors and Assistant Superintendents of Post Offices, C/o Office of the Postmaster General, Maharashtra Circle, Bombay-30.
- All India Savings Bank Control Employees Union, C/o S.B.C.O. Parleshwar, H.P.O. Bombay-30.

- Telegraph Traffic Supervisors Associations, H. No. 5058, Gali No. 3, Sant Nagar, New Delhi-5.
- All India P. & T. Civil Wing Non-Gazetted Employees Union, C/o 27/WZ-231, Sri Nagar, Shakur Basti, Delhi-34.
- All India Association of Postal Supervisors (General Line) Sri Guruvayur Nilayan, 3-Fourteenth Cross Road, Bangalore-3.

Unions of Industrial Workers:-

- P. & T. Mazdoor Union, No. 177-B, Acharya Jagdish Bose Road, Sarmik Bhavan, Calcutta-14.
- P. & T. Industrial Workers Union, 7/C Gokhale Road, Calcutta-20.

Composite Union—Representing both Industrial and Non-Industrial Staff:—

 Telephone Workers Union (District and Workshops), Rattan House, Roback Street, Bombay-11. (Representing both Industrial and Non-Industrial Employees).

Associations of Gazetted Officers:-

- Telegraph Engineering Association, F-48, NDSE Part-1, New Delhi.
- Postal Officers Association, UD-6 (P. & T.), Dev Nagar, New Delhi.
- All India Association of Postmasters (Gazetted and H.S.G.) 15, Balmukund Makkar Road, Calcutta-7. (Representing both Gazetted and Non-Gazetted Officers).
- Telegraph Communication Engineers Association, Post Box No. 1466, Delhi-6.
- Telegraph Traffic Officers' Association, 5/209, W.E.A. Karol Bagh, New Delhi-5.
- P. & T. Accounts Officers' Association, C/o 5-B, Raja Bazar, New Delhi-1.

- P. & T. Workshops Engineers Association, C/o the Asstt. General Manager (D), Office of the General Manager, P. & T. Workshops, 3-A, Chowringhee Place, Calcutta-13.
- Telecommunication Engineering Officers' Association, T-39, Atul Grove, New Delhi-1.
- Indian Postal Service Association, Room No. 510, Dak-Tar Bhavan, New Delhi-1.

In order to discuss staff problems and other items of mutual interest, a system of meetings at various levels between the representatives of the staff and the Administration has been chalked out and is being followed in the Department. These meetinsg at the Directorate, Circle and Divisional levels are generally being held between the recognised Unions/Associations and the Administration regularly. A number of items are discussed during such meetings and solutions found for many of them to the satisfaction of the staff.

- 8. Public Relations,—Public relations showed marked improvement during the year under review. Efforts were made on the one hand to encourage larger participation by P. & T. employees to improving P. & T. services and on the other hand to seek public co-operation through various campaigns. Some of the steps taken in this regard were:—
 - (a) Release of display advertisements on postal and telecommunications subjects such as P. & T. rates, advance booking of greeting telegrams, subscriber trunk, dialing, radio/TV licence. India National Philatelic Exhibition 1970 (INPEX), and free transmission of words upto 5 after the first 5 in a telegram address.
 - (b) Production of folders on 'Copper Wire Theft'; "Foundation Laying of New P. & T. Building on Ashoka Road".
 - (c) Production of posters on P. & T. Week, Suggestion Scheme and INPEX. A strip on telegraph address.

- was also produced. A few Circles and Districts also brought out folders during P. & T. Week.
- (d) Release of film on 'Journey of a Money Order'. Films shows were also arranged.
- (e) Release of a number of articles on P. & T. subjects.
- (f) Arrangements for Press Conferences in connection with P. & T. services on events such as Heads of Circles Conference, INPEX etc. These were addressed by Minister, Minister of State, Secretary and Members of P. & T. Board.
- (g) A number of rejoinders were issued to the Press to clear the misunderstandings created by reports/ letters to the Editors appearing in the press.
- (h) Wide publicity was given to INPEX through various media such as Broadcast,, T.V. and newsreel.

The theme for this year's P. & T. Week was 'P. & T. and Progress'. In addition to the usual publicity arrangements such as broadcasts, advertisements, display of posters, film shows, publication and distribution of special folders etc., certain new items were introduced as part of the programme. An interesting book-mark carried P. & T. rates. The P. & T. Week Essay Competitions evoked considerable interest amongst students in P. & T. activities. A function was organised for giving away prizes to the local winners of essays in the competitions. The Minister's interview with three prominent citizens from diverse fields during P. & T. Week made an impact. A very large number of articles by senior officers appeared in press. Cultural programmes and fetes were also organized at some places.

Stress was laid on tapping commercial publicity as a source of revenue for the P. & T. Department. Wide publicity was given to the tariff and terms and conditions for display of posters/hoardings in P. & T. officers. Rates for neon signs are being decided. Some noticeable progress towards sale of space for commercial publicity was made by General Manager Telephones, Bombay.

9. Vigilance Organisation.—During the year the Vigilance Organisation in the Department under the charge of Deputy Director-General (Vigilance) who also acts as the Chiel Vigilance Officer, enquired into 2825 complaints against corruption, took up 2298 vigilance cases for departmental or criminal proceedings and handled 4141 appeals, etc. Of these 1686 complaints of corruption, 1255 vigilance cases and 3188 appeals, etc., were finally disposed of.

208 officials were removed, dismissed or compulsarily retired from service, 61 officials were awarded other major penalties of reduction in rank, etc., while 542 officials were awarded minor penalties including warning.

- The P. & T. Board had entrusted to its Efficiency Bureau the examination and suggestion of remedies of a permanent nature to reduce the incidence of the medical reimbursement claims. The Efficiency Bureau has submitted its recommendations. The P. & T. Board has examined the various suggestions and these are under process of implementations.
- 10. Propagation of Hindi.—Besides the functioning of P. & T. Night Hindi classes for imparting Hindi training to Officers/staff, and organising a workshop, being the first of its kind, for imparting training in Hindi noting and drafting, it has been possible to bring out in Hindi the P. & T. Manual Volumes III, V, VII and Rules for Branch Offices and they were presented to the Minister of State (Communications) alongwith Hindi version of Codes used in the Indian Telegraph Message Code, 1954 and Telegraph Code for use in Service Telegrams. Besides, Key Board of the Devnagri Teleprinter has been revised to enable it to suit the needs of other regional languages.
- 11. Dak Tar.—The circulation and advertisement business of Dak Tar showed considerable improvement. The competitions in Hindi and English Writings and Photography organised by Dak Tar for P. & T. employees drew a large number of entries. A number of interesting articles appeared in the

various issues. A special number on Postal Planning and Research was appreciated by readers and the Union Postal extracted some material from it.

Broadcast Receiver Licensing.—Wireless licence statistics as on 30th September, 1970, are given below:—

Domestic								84,05,361
Concessional:								111111111111111111111111111111111111111
Cheap. Community School Hospital Commercial:				104.4.4		* * * * *	*****	23,12,239 83,042 19,216 2,637
I. Urran 2. Rural . 3. Low cost	: :					19 (6)+		1,07,457 22,328 10,356
Demonstration .		. 2	4	2	-	4	111	5,591
Possession: 1. Dealer 2. Non-Dealer		11	-		4	Ť		31,949 2,456
Additional sets .			17	-	14	+		3,54,424
Transistor sets .		-		-		-		14,13,816
Imported sets .				-	±			74,015
Car Radios .					13.5	*	940	8,463
Tourist Licences		-			125			1,440
Duplicate Licences		10	940		88	+:-		54,062
T.V. licences as on 3-0	9-70				-	*	4	20,916
In addition to	at.			Aut.			9	404 4

In addition to the above activities an amnesty was declared for a period of three months commencing from 1st February, 1970. The result was as below:—

Ras		

Revenue realised

				Rs. P.
Issued . Renewed .	4	40	3,82,163 18,76,464	54,67,212.50 2,47,82,304.00

Issued	10 10 10		4	2,091	62,126.00
Renewed	4.			2,005	66,856,50

13. Complaints Organisation.—The Complaints Organisation investigates into complaints of all kinds against the Postal
and Telecommunication Services. At the end of each quarter,
detailed analytical studies are submitted to the P. & T. Board
with a view to evolving effective measures to keep the incidence
of complaints to the minimum and to provide quicker redressel
for public grievances. Complaints against the telegraph and
telephone services have also been centralised and are now dealt
with by the Complaints Organisation.

During the year under review, 653,728 postal complaints were received. This works out to 0.0099 per cent of the total traffic (about 6,620 millions) against 0.0108 per cent in 1969 in which year the total traffic was about 6045 millions. The corresponding figures in 1968 and 1969 were 0.0114 per cent and 0.0108 per cent respectively. A comparative statement showing the number of postal complaints received and disposed of is given in Appendix IX (A).

During the year 1969-70, 28200 telegraph and 161,254 telephone complaints were dealt with in all the Circles and Telephone Districts. This works out to 0.066 per cent of the total traffic in telegrams (42.78 millions approximately) and to 13.65 per cent of the total number of working telephones in the country (1.18 millions approximately). Comparative statements showing the statistics of telegraph and telephone complaints are shown in Appendix IX(B).

14. Buildings.—During the period April to December, 1970, 53 buildings for post office, 2 for Telegraph office, 19 for Telephones Exchanges, 11 buildings for Administrative Offices and buildings for repeater stations, amenity blocks and 11 extensions etc. were completed. In addition 399 units of staff quarters have also been completed during this period. The list of important buildings completed is given in the Appendix III(A). During this period sites for 72 operative and office buildings and 42 sites for staff quarters were acquired.

64 buildings for post offices, 10 for Telegraph offices, 34 for Telephone Exchanges, 4 for Administrative Offices and 23 for other operative offices are under construction and are likely to be completed by the end of the financial year. In addition 672 units of staff quarters are also likely to be completed by the end of March, 1971.

115 buildings for Post Offices, 2 for Telegraphs Offices, 37 for Telephone Exchanges, 8 for Administrative Offices, 9 for other Operative Offices and 1352 units of staff quarters and one hostel at Jabalpur Telecommunication Training Centre under construction. These will be completed progressively in 1971-72 and subsequent years,

Sites for 474 office buildings, and 71 sites for staff quarters are at various stages of acquisition at different places in the various circles and Districts.

18 Auto Telephone Exchange buildings were completed during the year under review. A list of these buildings is given at Appendix III-B.

39 Auto Telephone Exchange buildings are in progress, out of which 14 buildings are expected to be completed upto March, 71 and the remaining 25 buildings are likely to be completed progressively in 1971-72 and subsequent years.

During the period from 1st April, 1970 to 31st December, 1970 sixty four post office and R.M.S. buildings were constructed. Fifty seven buildings have been extended to provide more accommodation and eleven buildings have been completely reconstructed. Two hundred and one buildings are under construction at present.

The tabular statement furnished hereunder indicates the progress made in the provision of accommodation for Post Offices and R.M.S. operative offices from the beginning of First Five Year Plan upto 31st December, 1970. Circle wise details of the progress achieved may be seen in the appendix X to XIV.

	During Ist Five Year Plan	During second Five year Plan	During Third five year Plan	1966-67	1967-68	1968-69	1969-70	1970-71
No. of new buildings constructed	80	150	170	48	53	66	72	64
No, of departmental build- ings extended	173	178	220	53	97	104	95	57
No. of departmental build- ings reconstructed	58	92	47	9	13	7	24	11
No, of cases in which accommodation for staff amenities like canteen recreation clubs etc. have been provided	345	420	348	48	134	91	73	54

the same advise bor . - -

International Postal Relations.—Sarvashri L. K. Narayanswamy Senior Member (Posts) and K. Gopalakrishnan, Deputy Director-General (Mails) attended the Annual Session of the Executive Council of the Universal Postal Union held at Berne (Switzerland) from 6th to 21st May, 1970.

Sarvashri K. Gopalakrishnan, Deputy Director-General (Mails) and N. C. Talukdar, Director (Postal Research and Planning) were deputed to attend the annual meeting of the Consultative Council of Postal Studies held at Berne (Switzerland) from 28th September to 14th October, 1970.

Shri N. C. Talukdar, Director (Postal Research & Planning) was deputed from 5th to 17th November, 1970, to Kyoto (Japan) to attend the Second Congress of the Asian Oceanic Postal Union as an Indian Observer to the Congress. He was also deputed to attend the U.P.U./A.O.P.U. Regional Postal Seminar at Manila (Philippines) from 23rd November to 5th December, 1970.

 Foreign Airmail Letters.—Insured airmail letter service was introduced to the following countries with effect from 1st December, 1970:—

Bahrain, Dubai, Iran, Iraq*, Italy, New Zealand, Portugal, Poland, Singapore, Spain and U.S.S.R.

Asmara Bab-Aisharki, Baghdad, Basrah, Diwaniyah, Erbil. Hab-Aniyah, Hilluh, Kadhimiya, Karballa, Khanaqin, Kirkuk, Kut, Mosul, Najar, Ramad and Sulaymanilya.)

^{*}Limited to following towns:-

Foreign Air Parcels.—(i) Air parcel service was introduced to the following countries w.e.f. 28th March, 1970.

Albania, Algeria, Bolivia, Bulgaria, Combodia, Congo (Dem. Rep). Congo (Brazzaville) Iceland, Laos, Libya, Luxemburg, Morocco, Portugal, Rumania, South Vietnam and Spain.

From the same date insured air parcel service was introduced to Italy Congo (Brazzaville), Morocco, Portugal, Spain, Bulgaria, Rumania and Iceland,

(ii) Air parcel service was introduced to the following countries with effect from 17th August 1970.

Ascension, Cameroun (Rep.) Cape Verde Islands, Caroline Islands, Cayman Islands, Cook Islands, Ecuador, Falkland Islands, Gabon, Gambia, Ivory Coast, Macao, Maldive Islands, Panama Canal Zone, Porto Rico and St. Helena.

From the same date insured air parcel service was introduced to Gabon, Ivory Coast and Macao.

4. Foreign Letter Mail Account.—With a view to securing greater efficiency, economy and co-ordination, a decision was taken as early as in 1962 to centralise the entire accounting work relating to Foreign Parcel Posts, Foreign Money Order and Foreign Lettermail in the Directorate. Under the phased programme the accounting work was taken over and gradually centralised. Though the final accounting work for foreign lettermail account was also taken over in the Directorate by 1962, the work relating to triennial statistical operation conducted under the provisions of the Universal Postal Union Convention was left with the office of the Director, Foreign Post, Bombay till 1969. With the commencement of triennial statistical operation of 1970 (October-November) this work has also been taken over by the Directorate. By this, the entire Foreign Post Accounting work is now centralised in the Directorate.

5. Postal Life Insurance

New Business.—Proposals relating to 23,432 policies for Rs. 9,05,46,300 were accepted during the period April 1970 to December, 1970 as against 22,169 policies for Rs. 8,21,70,500 during the corresponding period in the previous year.

Bonus.—Bonus at the rate of Rs. 28 and Rs. 22 per thousand sum assured per anum has been declared for the period 1967-69 in respect of Whole Life and Endowment Assurance policies respectively. The rates are the highest ever declared by the Fund and compare very favourably with those declared by other Insurers.

New Scheme of Insurance.—With effect from the 1st April 1970 the scheme of Endowment Assurance policies maturing at age 58 years and Whole Life policies with payment of premia ceasing at that age has been introduced.

P.L.I. Central Office Work.—A long-felt want has been removed in April 1970 by issuing a "Manual of office procedure" for the central Fund Accounting Office.

New Proposals.—The following proposals are under active considerations:—

- (a) Introduction of Non-medical business.
- (b) Issue of convertible Whole Life policies.
- (c) Liberalisation of the existing scheme of medical business by appointing registered private practitioners.
- (d) Issue of Endowment Assurance policies maturing at age 35 years.
- (e) Revival of lapsed policies on receipt of arrears premia in instalments instead of in one lump as at present.
- (f) Adjustment of non-credits of premia against unadjusted and lump credits upto March, 1965.
- (g) Rationalisation of the procedure of work in the circles for giving a better service to the P.L.I, clientele.

6. Saving Bank

Expansion of Savings Bank Facilities.—It has been ordered that all Branch Post Offices opened from 1st April, 1970 will normally do savings bank work from the date of opening, unless for any reasons, orders are issued to the contrary. The existing offices which are not doing savings bank work also being empowered to do so on the basis of yearly targets fixed in advance. It is expected that on account of these measures almost all the Branch Offices will be doing savings bank work in the near future.

Savings Bank Accounts.—With effect from 1st April, 1970, the rate of interest in single, joint and teachers' provident Fund accounts which is normally 3½ per cent has been increased to 4 per cent per annum on the minimum balance, not below Rs. 100 held through out the financial year. Depositors of these accounts can also block amounts in their accounts in multiples of Rs. 100 for two or three years and obtain a higher rate of interest, viz., 4½ per cent compound approximately and 4½ per cent compound approximately respectively.

With effect from 1st January, 1971 the rates of interest have been increased from 3½ per cent to 4 per cent in the case of aforesaid accounts, and from 4 per cent to 4½ per cent on minimum balance not below Rs. 100 held throughout the financial year, and from 4½ per cent compound approximately to 4½ per cent compound approximately for blocked deposits for 2 years.

Time Deposit Accounts.—In such accounts introduced from 16th March, 1970, a depositor can keep amounts in multiples of Rs, 50 for one, three or five years, the rate of interest being 5½ per cent, 6½ per cent and 6½ per cent respectively. The interest in respect of these accounts is payable annually. The aforesaid rate of interest have been increased w.e.f. 15th January, 1971 to 6 per cent, 7 per cent and 7½ per cent respectively.

Recurring Deposit Accounts.—Another new type of account introduced from 1st April, 1970 is the Recurring Deposit Account which is similar to a 5-Year C.T.D. account with the different that the interest earned in the former is subject of Income-Tax. The rate of interest is 64 per cent per annum. The amount payable inclusive of interest at the end of 5 years of an account of this type of Rs. 5 denomination becomes Rs, 350.

With effect from 15-1-1971 the rate of interest has been increased. As a result the amount payable in the account referred to has been increased to Rs. 355. In respect of accounts of other denominations, proportionate increase has been made.

C.T.D. Accounts.—The rate of interest has been increased w.e.f. 1-4-1970 to 4.75 per cent compound approximately in the case of 5-Year and 10-Year accounts and 5 per cent in the case of 15-Year account. There has been further increase in the rate of interest in these accounts where the interest is free of Income-Tax.

Fixed Deposit Accounts.—The maturity value of a 5-Year Fixed Deposit account has been increased with effect from 16th March, 1970. The amount payable on a fixed deposit account of Rs. 100 will now be Rs. 126 instead of Rs. 125 previously.

- 7. Enhanced rate of interest on 12 year National Plan Savings Certificates Retained beyond the date of Maturity.—It was decided on 7-9-1970 by the Government of India that holder(s) of 12-Year National Plan Savings Certificate(s) which were introduced on 1-6-1957 could retain the said certificate(s) after maturity for a further period of 5 years. Interest payable could be earned on the enhanced rate of 5 per cent (simple) for each completed period of six months.
- Increased rate of interest on 12-Year National Defence Certificates.—On 21-10-1970, the Government of India announced an increased rate of interest on 12-Year National Defence

Certificates introduced with effect from 15-11-1962. Consequently, the surrender value of the aforesaid certificates which stood un-encashed on 21-10-1970 was raised.

- 9. Increase in the rate of Commission Payable to Authorised Agents for the Sale of Savings Certificates,—Rate of commission payable to authorised Agents was raised from 14 per cent to 13 per cent for working in urban areas and to 24 per cent for working in rural areas by the Government of India on 1-9-1970.
- 10. Vesting of Power with E.D.B.P.Ms to do Savings Certificates work Independently.—It has been decided that as an experimental measure, powers may be vested with selected Extra Departmental Branch Postmasters to issue and discharge 7-Year N.S.Cs on a limited scale for the denominations of Rs. 10 and Rs. 100 only independently of the account office. This scheme will take effect early.
- 11. Enhanced rate of Interest at 4.75 per cent per annum on 10-Year Defence Deposit Certificates Introduced on 10-11-1962.—The Government of India announced on 14-10-1970 that increased rate of interest at 4.75 per cent per annum will be paid on those D.D.Cs only which had a period of not less than 7 years still to maturity on 16-3-1970.
- 12. Increased rate of Interest on 7-Year N.S.Cs (IV Issue) Introduced on 16-3-1970.—The Government of India announced increased rate of interest from 7½ per cent to 7½ per cent in respect of 7-Year National Savings Certificates (IV Issue) with effect from 15th January, 1971. As a result, the surrender values in respect of these certificates have also been changed.

In respect of 7-Year N.S.Cs (IV Issue) issued prior to 15th January, 1971 corresponding increase in the rate of interest has also been announced.

Revision of Tariffs (Postal).—Witherfect from 15th
 May, 1970, the following changes in Inland postage rates have
 been introduced:—

T.	Parcels	For 400 grams	90 Paise
2.	*Registration Fee		95 Paise
	Value Payable articles Posting Fee .	Not exceeding Rs. 10 Exceeding Rs. 10	10 Paise 25 Paise
4-	Money Order Commission	Per Rs. 10-/. Upto Rs. 100/- Per Rs. 20/- above Rs. 100/-	20 Paisc 40 Paisc
5.	Telegraphic Money Orders— Supplementary Fee		50 Paise
6.	Book, Pattern & Sample Packets (ex- cluding book packets containing printed books only or periodicals only.)	Upto 50 grams . Per 25 grams thereafter.	20 Paise 10 Paise

^{*}This applies to registered articles in the foreign post also with effect rom 1-6-1970.

- 14. Amendment of the Indian Post Office Act, 1898.—Under section 45 of the Indian Post Office Act, 1898, the Central Government was authorised to issue Postal Orders only upto Rs. 10/-. This limit was found to be very low. This Section has since been amended doing away with the limit and authorising the Central Government to make Rules for fixing the maximum denomination of the Indian Postal Orders.
- 15. Postal Concessions to Troops Serving in Jammu and Kashmir.—The existing concessions to troops serving in the J. & K. area viz. (1) allowing the purchase of Indian Postal Orders without payment of commission and/or (2) booking of money orders without payment of commission, upto Rs. 30 in a month by the same individual member have been extended to the 28th February, 1971.
- Revision of sale price of books of form R.P. 54 and M.O.
 With effect from the 1st September, 1970, the sale price of books of (i) form R.P. 54 (Acknowledgement form) has been

revised from 12 paise to 15 paise and (ii) form M.O. 51 (V. P. Money Order form) from 25 paise to 30 paise per book.

- 17. Provision of letter boxes for local letters.—Orders were issued to Heads of Circles in August, 1970, permitting them to provide green letter boxes for local letters wherever they are considered necessary in the interest of efficiency.
- 18. Delegation of Powers to Senior Superintendents of Post Offices with regard to Grant of Ex-Gratia Compensation.—
 Under Clause 163 of the Post Office Guide, Part 1, the Head of a Circle was authorised to grant to the sender or at his request to the addressee, solely as an act of grace, and not in consequent of any legal liability compensation upto a limit of Rs, 25 for the loss of any registered inland letter, packet, or parcel or its contents or for any damage caused to it in course of transmission by post, subject to the conditions stipulated therein. This power to grant the ex-gratia compensation has since been delegated to the Senior Superintendent/Superintendent of Post Offices in respect of inland articles subject to the above limits.
- Orders.—Telegraphic money orders amounting to more than Rs. 600 in one day could not be paid to a person who is not either a resident within the jurisdiction of the office of payment or personally known to the postmaster in charge of such office until confirmation of the telegraphic advice had been received by post, unless in the meantime the payee could get a respectable resident to stand surety for him. As difficulty was being experienced in the payment of telegraphic money orders of higher amounts, it was decided in September, 1970, that the above limit of Rs, 600 should be raised to Rs, 1000.
- 20. Delegation of Financial Powers to Heads of Circles— The question of delegation of additional financial powers to Heads of Circles was examined by a Departmental Committee and on the basis of the recommendations the P. & T. Board had issued orders in August, 1970, delegating enhanced financial powers in

respect of several items. In many cases, they have been vested with the same powers as were vested in the Director-General.

- 21. Night Post Offices,—During 1970-71, orders for opening of 18 more night post offices have been issued. All of them are likely to start functioning by the end of the year 1970-71,
- 22. Concession to National Defence Fund, Prime Minister's National Relief Fund etc.—Money Orders for the various National Funds, viz., National Defence Fund, Prime Minister's National Relief Fund etc., were accepted without payment of money order commission as in the past. The concession was extended to the Assam Chief Minister's Relief Fund for a period of three months with effect from 22nd August, 1970.
- 23. Law Commion's Report on the Indian Post Office Act, 1898.—The Law Commission of India has submitted a report (38th report of the Commission) on the Indian Post Office Act, 1898. The Commission has examined the various sections of the Act and suggested certain changes in accordance with the changed constitutional position as well as the modern legislative trends. Their recommendations are under examination.
- 24. Replacement of Runner's Lines by more Expeditious Modes of Conveyance.—In pursuance of the policy of providing more expeditious service in rural areas, 530 runner's lines covering a total distance of 9,141 Kilometres were replaced during the year ending 31st March, 1970 by quicker modes of conveyance, as detailed below:—

Modes	of conveyance to which runner's lin were converted	nes Number of Kilometern lines converted converted	
(a) (b) (c) (d)	Mail Motor Service Horse drawn vehicles Camels, mules, etc. Bicycles	6 1	25 43 09 78
(e)	Other means i.e., Bouts, Steame Railways etc.	40	86
	TOTAL	530 6,1	41

25. Introduction of Speedier and Cheaper Routing to foreign countries.—During the year 1970-71, the Posts and Telegraph Directorate have introduced speedier and cheaper routing to foreign countries to carry out surface letter mail and parcel mail despatches.

This arrangement (1) has reduced the transit time taken to convey mail to these countries (2) has resulted in application of lower postage rates for parcels particularly and (3) has resulted in saving of considerable amount of intermediate countries for handling our letter mail and parcel despatches in transit.

- 26. Stitching of Uniforms.—With a view to provide properly fit and better stitched uniforms, the P. & T. Board have decided to get the bulk of the work of stitching of uniforms of the P. & T. staff entrusted to the Ordinance Clothing Factories of the Department of Defence Production, which have in-built qualitative control arrangements while some work may continue to be given to Welfare and Rehabilitation agencies including any new Welfare Agency that may be set up for P. & T. employees. The Board have also decided that the uniforms which are now being stitched in 6 standard sizes, may hereafter be stitched in 12 standard sizes so that staff of all dimensions may be covered by these sizes and they may look smart in their proper size of uniforms.
- 27. Formation of Extra Departmental Committee.—The question of examining the working of the Extra-Departmental System in the P. & T. Department and reviewing the basis for remunerating the services of Extra-Departmental Agents has been under consideration of the Government of India for some time. The Government of India have now decided to set up a one-man committee for the purpose.

Shri Madan Kishore, retired Member, P. & T. Board will be the Chairman of the Committee.

The Committee will examine generally the working of the Extra-Departmental System in the P. & T. Department and suggest such modifications and improvements as may be necessary to make the system more efficient consistent with economy. In particular, the Committee will

- (a) review the basis remunerating the services of Extra-Departmental Agents and the procedure for periodical revision of their allowances;
- (b) examine the adequacy of facilities provided to Extra-Departmental Agents in connection with Post Office work;
 - (c) suggest suitable conduct and disciplinary rules for such Agents;
 - (d) look into the qualifications and other conditions to be prescribed for different classes of Extra-Departmental Agents and the facilities to be given to them for absorption in the regular grades in the P. & T. Department;
 - (e) examine the facilities provided to the public at different classes of extra-departmental post offices;
 - (f) suggest the facilities which can be extended to associations of Extra-Departmental Agents in regard to legitimate trade union activities;
 - (g) consider whether any change is called for in the present system of grant of gratuity to Extra-Departmental Agents,

The Committee will make its recommendations having regard, among other factors, to the historical background, the resources and financial condition of the P. & T. Department the demands of developmental planning and the wages and other conditions of employment prevailing in the localities where such Extra-Departmental Agents are normally employed.

In case the need for consideration of relief of an interim character arises during the course of enquiry by the Committee, it may consider the same and send a report thereon. Should the Committee recommend any interim relief, the date from which the relief should take effect will also be indicated by the Committee.

The Committee will keep the Pay Commission informed of the progress of its work from time to time.

The Committee will devise its own procedure and may call for such information and take such evidence as it may consider necessary.

The Headquarters of the Committee will be New Delhi.

The Committee will make its recommendation within a period of one year from the date of its formation.

 Commemorative Stamps—The following postage stamps have been issued during the year under review i.e., 1970-71:

	Name of Issue	Denomi- nation	Date of issue	No. of Stamp issued
1.	V.I. Lenin (Birth Centenary)	20 P.	22-4-70	r
2.	U.P.U. Building (To mark the opening of the new building at Berne)	9	20-5-70	1
3-	Sher Shah Suri	20	22-5-70	T
4	V.D. Savarkar (Patriot)	11	28-5-70	10
5-	Foundation Day of the United Nations (25th Anniversary)	,,,	26-6-70	1
6.	Asian Productivity Year (APY) 1970	-31	18-8-70	1
7.	Dr. Maria Montessori (Coinciding with International Education Year 1970)		31-8-20	to
8.	Jatindra Nath Mukherjee (Patriot)	-11	9-9-70	edinia.
9.	V.S. Srinivasa Sastri	10	22-9-70	THE PERSON
0.	Ishwar Chandra Vidyasagar Edu- cationist (150th Birth Anniversary)	THE STATE OF	26-9-70	inute.
DES	Maharishi Valmiki (Saint Poet)		14-10-70	act ell

Name of 1stuc	Denomi- nation	Dute of issue	No. of Stamp Issued
z. Calcutta Port Trust (Centenary)	20 P.	17-10-70	21
 Jamia Millia Islamia—University (50th Anniversary) 		29-10-70	1
4. Jamanalal Bajaj (Patriot)	28	4-11-70	1
5-, Indian Red Cross Society (50th Anniversary of its foundation)		5-11-70	1
6. Namdev—Saint (700th Birth Anniversary)		9-11-70	1
7. Ludwig Van Beethevon (German Musician)	44	16-12-70	1
8. India National Philatelic Exhibition (INPEX 1970) 2 stamps	Re. 1 & 20 P.	23-2-70	2
9. Girl Guide Movement (Diamond Jubilee)	20 P.	27-12-70	r
o. Gentenary of Life Insurance in India	1	11-1-71	1
z. Kashi Vidya Peeth		10-2 71	1
2. Sant Ravi Das Saint	- 10	10-2 71	1
3. Deenbandhu C.F. Andrews	**	12-2-71	10
4. Acharya Narender Dev	- 21	19-2-71	1
		10-3-71	T

In order to make our stamps popular in foreign countries we are participating, by sending our stamps exhibits in number of Philatelic Exhibitions organised by different organisations in foreign countries. The Department has already participated in the following exhibitions through our Missions trade Wings abroad,

^{1.} Sabria-1970 Sarbruecken, West Germany . 29-4-70 to 3-5-70

^{2 &}quot;10 Day for Children-1970" Exhibition Oslo, Norway . June 1970

3-	Topex-1970 at Montreal, Canada	June 1970
4	Philympia-zono London	September to

- 4. Phaympa-1970, London . . . September 1970
- Gandhi Stamp Exhibition Chicago, U.S.A. 26-1-71 to 12-2-71
 Inter-American Philatelic Exhibition in

7. Malta Philatelic Exhibition Malta December 1970; January 1971

It may not be out of place to mention that the Department has been awarded medals or certificates of merit in many of the above exhibitions, notably amongst them is the Philympia where we have been given a silver medal. Reports received from our embassies abroad indicate that our stamps are appreciated much in these countries and the interest for the Indian stamps among foreign collectors is on the increase.

The Department organised special postal stamps in memory of:

- (i) V. D. Savarkar at All India Fine Art Gallery.
- (ii) Two Stamps were issued on 23rd December 1970 inauguration of INPEX 70

Besides, the Department have also participated in the following functions which were organised by the organisers of sponsors.

- 1. Dr. Maria Montessori.
- 2. Calcutta Port Trust.
- 3. Jamnalal Bajaj.
- 4. Indian Red Cross Society.
- 5. Nam Dev (Saint).

INPEX '70,—The Indian National Philatelic Exhibition, a land mark in the History of Post Offices, was held in New Delhi in the auditorium of Modern School, Barakhamba Road from 23rd December 1970 to 6th January 1971. This was the first time that our exhibition was organised on a Nation-wide scale, where not only the rare collections of the Indian

Postal Department since 1852 were shown but also several valuable private collections were displayed in 600 frames. The Army Post Office and India Security Press also actively participated in the exhibition. The collections included Indian classics, proofs and essays of many of its issues, Indian stamps used abroad, Indian Cancellations, Indian States (convention and Feudatory), Indian Air Mails, Postal stationery and literature. The neighbouring countries were also invited to participate and the Postal Administrations of Nepal, Bhutan, Burma, Indonesia, Malaysia, Ceylon participated with their nice collections:

On this occasion, the P. and T. Department brought out two special postage stamps of denominations of 20 paise and Re. 1 to commemorate the INPEX'70 on 23rd December. 1970 on the theme of stamp collecting.

In addition to the usual First Day Cover which are brought out the Department arranged to provide special slogan postmarks from 23rd December 1970 to 6th January 1971 at the site of the special P.O. INPEX'70.

- 29. Postal Research Centre.—During the year under review the Postal Research Centre carried out studies on the following:
 - 1. Evaluation of National Code.
 - 2. Introduction of letter-sorting machines.
 - 3. Mechanisation of Parcel Sorting.

Apart from this, the Postal Research Centre collaborated with the Central Mechanical Engineering Research Institute, Durgapur, for the development of portable conveyor; with Mechanical Engineering Research and Development Organisation, Ludhiana, for the development of stamp Emitter Cabinets and Coin-Operated Stamp Vending Machine; with M/s. Republic Engineering Co., of Calcutta for the development of Multi-Value Franking Machines; with M/s Instrument Apparatus Co., Madras for the development of Numbering and Dating Machines. The Postal Research Centre also collaborated with

the Invention Promotion Board for encouraging various prospective inventors for the development of Letter-Sorting Machines, Stamp Cancelling Machines, Coin Counters, etc. The Postal Research Centre is collaborating with I.I.T. Bombay for the development of a new design letter-box. Arrangements are also being made to hold a national competition for the same purpose.

Electrically operated Coin Changers are also being tried out.

During the year under review, two officers from the Directorate visisted some of the industrially advanced countries in Europe and America on U.P.U. Fellowship. They studied the latest trends in the mechanisation of counter service, manufacture of postal machines and their maintenance etc.

30. Expansion of Post Offices.-There were 1.06,587 post offices at the end of December, 1970 as compared to 1,03,410 post offices at the end of December, 1969. Out of this number, 96,586 post offices were in rural areas and 10,001 post offices were in urban areas. 5233 of 96,586 rural post offices were functioning in Very Backward areas where post offices are opened at a higher limit of loss of Rs, 1000/- or Rs, 2500/- as against the limit of loss of Rs, 500/- or Rs, 750/- in other rural areas. 209 of these post offices have been opened under the limit of loss of Rs. 2500/- per annum. A post office, at present serves on an average, an area of 28.54 square kilometres and a population of 4120 compared to 142,08 square kilometres and a population of 16,134 on the eve of Independence and an area of 28.60 square kilometres and a population of 4270 at the end of December, 1969. By the close of the financial year 1970-71, 3000 more post offices are expected to be opened.

During the period April—December, 1970, 87 extra departmental sub-post offices were opened either by upgrading the existing extra departmental branch post offices or by opening them straightaway. During this period, 297 extra departmental post offices, branch post offices and extra departmental sub-post offices have also been upgraded to departmental sub-post offices with a view to ensuring better delivery in rural areas and improved financing of rural post offices. 435 more post offices are likely to be upgraded before the end of March, 1971.

There are at present 17 mobile post offices in the country in all the 'A' Class and B-I Class cities including some State Head Quarters. 15 mobile post offices were planned to be introduced during the 4th Plan period. One such mobile post office has been introduced at Jaipur (Rajasthan) on 3rd January, 1971 and another is likely to be introduced at Madurai before the close of the financial year 1970-71.

The P. & T. Department, as a matter of policy, opens post offices in the rural areas and retains them on a permanent basis by incurring loss within the prescribed limits. Many post offices which are likely to work at loss beyond these limits cannot be opened or retained permanently unless the extra loss is made good by the interested parties. Since village panchayats are interested in acquiring and retaining post offices as a vital communication need, it was suggested to the State Governments to empower in the village panchayats to incur expenditure on this account when they find if possible. Many state Governments like Maharashtra, Bihar, Mysore, Pondicherry, Kerala, Orissa, Goa, Daman and Diu, Punjab, Union Territories of Chandigarh and Delhi, Uttar Pradesh and Rajasthan have either amended the Panchayat rules or instructed the Panchayats to take necessary action within the frame work of existing rules to make good the losses if they so desired. Thus the cooperation of the Panchayats has been enlisted in extending postal facilities in the rural areas to supplement the above liberal policy of the P. & T. Department.

31. Delivery and Collection of Mail.—As on 31st December, 1970, 3,40,144 villages were receiving delivery of mails daily compared to 3,37,655 villages at the end of the last year. The number of villages receiving delivery of mails at an interval of one week has been brought down from 48,994 at the end of December, 1969 to 47,525 at the end of December, 1970. It is the endeavour of the P. & T. Department to introduce delivery

of mail, at least once a week in about 7,458 villages which at present receive delivery at an interval of more than a week.

Facilities continued to be extended to members of public to post their mails without having to go a post office by increasing number of letter boxes. There were 1,01,120 such letter boxes at the end of December, 1970, at against 98,028 at the end of December, 1969. Of these, 65,193 letter boxes were in rural areas at the end of December, 1970,

32. Training Facilities.—There are four residential Postal Training Centres at Saharanpur, Baroda, Mysore and Darbhanga catering to Northern, Western, Southern and Eastern Regions of the country respectively. These are preliminarily intended to impart pre-appointment training to the operative staff of the RMS and Post Offices, and staff promoted to Supervisory cadres like Inspector of Post Offices/RMS Postmaters service Grade 'A' and Postal Superintendents Service Class-II. Training is also given to the direct recruits to Indian Postal Service Class-I. Probationary officers of T.E.C. Class-I are also being imparted training in P. & T. Training Centre, Saharanpur along with the probationers of IPS Class-I, in common subjects like staff relations, disciplines etc. special arrangements for training the lady candidates also exist in the residential training centres. Nominees of foreign Postal Administration are also being imparted training in various courses under Assistance Plans like the Technical Cooperation Scheme of Colombo Plan. Special Common Wealth African Assistance Programme and the United Nations Development programme.

TELECOMMUNICATIONS

- Departmental Telegraph Offices,—In order to ensure expeditious handling of telegraph traffic, the telegraph branches of large Combined Offices are being progressively converted into Departmental Telegraph Offices. The total number of Departmental Telegraph Offices on 31st December, 1970 was 245.
- Teleprinters.—The total number of teleprinters in use as on 31st December, 1970 was 15,993. This figures includes 600 Devnagri teleprinters.
- 3. Special Telegraph Facilities.—As in the past, camp telegraph offices were opened to cope with the traffic in connection with the various important occasions, such as fairs, festivals, political conferences and visits of foreign dignitaries. Special mention may be made about the arrangements made in connection with the visits of Their Majesties the King and Queen of Nepal, His Excellency Mr. Lee Quan Yew, Prime Minister of the Republic of Singapore, Their Highness the Chogyal and Gyalmo of Sikkim; H.E. General Ne Win, Chairman of the Revolutionary Council of Union of Burma and Madam Ne Win, Their Majesties the King and Queen of Belgium and on the occasion of all India Bhartiya Jana Sangh session at Chandigarh; All India Congress Committee Session at Patna, Praja Socialist Party Session at Sakharwadi near Poona and during the inauguration of Iron Ore Project at Bailadila in Madhya Pradesh.
- Telegraph Circuits on Lease.—63 Telegraph circuits were leased to Government Press and Industrial concerns during the year bringing the total number of leased circuits to 1347 as on 31st December, 1970.
- Teleprinter Exchanges (Telex).—During 1970-71 the number of Telex Exchanges has increased from 27 to 32 while

the installed capacity of telex network has gone up from 6,760 lines to 7,130 lines.

The new exchanges that have been commissioned are a 20-line telex at Shillong, a 100-line at Ludhiana, and 50-line telexes each at Bhopal, Cuttack and Chandigarh. The capacity of Secunderabad telex has been increased from 200 to 300 lines. It is further expected that a 50-lines telex may be commissioned at Vishakhapatnam by March, 1971. Besides these, the capacity of Bombay telex is expected to be increased from 1500 to 2000 lines and that of Amritsar and Baroda telexes from 50 to 100 lines each by 31st March, 1971. With the completion of these works the capacity of the telex network is expected to increase from 6,760 lines as on 31st March, 1970 to 7,780 lines as on 31st March, 1971.

- International Telex Service—Direct & Switched.—Radio-Telex Service has been introduced between the following countries from the dates noted against them:—
 - (a) Telex Service Direct:
 - 1. New Delhi-Moscow from 22-9-1970 in the Western Region.

(+)	22-6-70
¥	₫ 6-7-70
- 97	1 6-7-70
14	1 6-7-70
4	13-7-70
	13-3-70
	13-7-70
30	13-7-70
31	10
+1	. 17
	-11
**	.11
	· 中 · · · · · · · · · · · · · · · · · ·

13. People Repu	ıblic o	of Cor	ugo .		3	(4)	#8	10	13-7-70
14. Dahamay	*	30	*	*0	3.4	-	*	99	.00
15. Gahon .	*	33	*	*	14		te	93	.10
26. Ivory Coast		-	*	€0	98		12	(4	
17. Malagasy	*	*	*	*0	1	(+)	0	13	
18. Mali .	**		*	*8	13	35	69	*	.10
19. Mauritania	tii		*	*/	-	*	10	38	.00
20. Morocco	*3	-		*0	1/8	*	63	+	10
21. Liberia .	*	18	t	100	**	*	**	+	
22. Nigar .	2.0	3	7		17			V	.00
23. Senegal	*		**	0.57		*		100	**
24. Costa Rica	tic	+	*	*	85	*		20	
25. Togo .		+	**			*3		170	.11
26. Fr. Antilles	ta.	+	đ3	33	+	83	4	*	
27. Rawanda	10	*				*3		t.	**
28. Dominican I	Repub	lic		5.0	38	23	e .	* 1	10
29. Nicaragua	ti	t	*	25.0	3.	*	e e	+	
30. Natti .	٠,	St.	+ 1	- 4		*		*	
31. El Salvador	300	*	**	2.4	100	**	,	*	ш
32. Ryuku Island	1	*	*:	224	100	**		*	
33. Behamas		+	**	2.4		80	21		M
34. Suriram		et.		54	96	**		(8)	29
35 Paraguay	200	9.9				*0	300	œ	.10
36 Lesotho.		1		4	+				to
37. Swaziland					4	20	. T		-91
38. Cambia				-					.90
39. Sierra Leone	7								**
40' Malawai			7				117	-	.,
41. Netherlands,	Antil	les	7.				+	+	

42. Ecuador	1	14	141	1	2	32	12	-	13-7-70
43. Abu Dhabi	-4	16	4.	(4)6	112	2	1		in
44 Reunion		30	-			1	3	100	89
45. Turks Island	is	84	7	21	1/4	1	100	4	**
46. Alaska .	-	74	-			4	13	7	**

- 7. V.F.T. Systems.—In the year 1970-71 the number of VFT channels has increased from 6,948 as on 31st March, 1970 to 7,312 channels as on 31st December, 1970. During the remaining 3 months, some more VFT systems are expected to be commissioned and the total number of VFT channels in the country is expected to increase to approximately 7,400 by 31st March, 1971.
- 8. Telegraph Offices.—Against the target of 500 Telegraph Offices to be opened during 1970-71, 150 telegraph offices have been opened during the period 1st April, 1970 to 15th December, 1970. It is expected that 150 more Telegraph Offices will be opened during the period 16th December, 1970 to 31st March, 1971. Shortfall has been due to unsatisfactory supply of the line materials.

II-A. Local Telephone Service

- 9. Local Telephones.—Telephone connections—the number of D.E..Ls. has risen from 891,327 on 31st March, 1970 to 949,368 on 31st December, 1970. A further increase is likely to be made during the remaining three months of the financial year, bringing the total additions during the current financial year to about 85,000 telephone lines.
- Waiting List.—Due to the introduction of application fee of Rs. 10 for each telephone connection, the waiting list has dropped from 414,378 on 31st March, 1970 to about 320,000 on 31st December, 1970.
- Exchange Capacity.—In order to meet the ever increasing demand for telephone connections new telephone exchanges

have been installed and the existing ones have been expanded. The number of telephone exchanges which stood at 3722 on 31st March, 1970 has risen to about 3846 on 31st December, 1970, the exchange capacity having risen from 1,120,490 to 1,160,695 during the same period.

Appendix I gives the various types of new exchanges installations completed from 1st April, 1970 to 31st December, 1970.

The summary of Telephone Installations completed or expected to be completed is given below:—

			Installation pleted upto		Installations to be comp 31-3-1	pleted by
1.	Main Automatic Exchang	es:				
	(a) Crossbar (b) Strowger (MAX-I)			lines lines	:3500 22260	
2.	Strowger (MAX-II)		9300	lines	18000	lines
3.	SAXs .	*	4890	lines	10000	lines
4.	Manual Exchanges		7275	lines	14000	lines
	TOTAL .		37825	lines	77760	lines

 Crossbar Exchanges.—The following local exchanges have so far been commissioned during 1970-71:—

1+	Ranchi	ter 3	4000 lines	commissioned	on	11-10-71
2.	Bombay—Gamdevi	7	3000 **	**	-17	5-9-70
-	Delhi-Okhla	w .	2500 4	310	**	25-7-70

The following local Crossbar exchanges are likely to be commissioned during 1970-71:—

2. Madras-Mambalam Extn. . . 2000 lines (5000-0700)

The following Crossbar local exchanges are under installation:---

1. Calcutta-Panihati		180	200	at.	4	2000	lines
2. Bhubaneshwar]	8		**		1	3000	23
3. Cuttack .	1	*	20	2	+	5000	311
4. Jodhpur .			*	< 4	*	4000	30
5. Jharia			*		+	2000	
6. Gwalior .	3		*	9	+	4000	**
7. Ambala Cantt .		18	*	3	+	1500	20
8. Delhi-Chanakyap	uri		*			4000	
9. Delhi-Janpath	3.9	. t.	to			6000	23
10. Bombay Matunga		100	*	34	-	3000	227
at. Ajmer	8			-		2000	
12. Allahabad .			+	33		4000	**
13. Lucknow Alamba	gh	*		-1		1000	
14. Trivandrum .	3	4				3000	

13. II-B Trunk Telephone Service

- (a) Manual.—170 Trunk boards have been added upto 31st December, 1970. A further lot of 120 boards are expected to be added upto 31st March, 1971, making a total of 290 positions during 1970-71. New MLOD centres at Agra, Hubli and Guntakkal have been commissioned during the year.
- (b) Subscriber Trunk Dialling was introduced between Madras and Chingleput from 28th June, 1970, New Delhi and Amritsar on 11th September, 1970, Shillong and Gauhati on 29th November, 1970. JL-ASR and Dehradun-Mussorie STD service is likely to be commissioned by March, 1971.
- (c) Trunk Automatic Exchanges.—Till about 2 years ago, the Subscriber Trunk Dialling (STD) system of dialling trunk calls was only on point to point basis. The department has since installed Trunk Automatic Exchanges (TAXs) which provide the facility to subscribers of one station to dial the

subscribers of other stations which are connected to the same TAX. Such TAXs have since been installed at Madras, Bombay, Delhi and Kanpur and stations as shown below connected to them providing STD service on a regional basis.

Name of TAX		Date of Commissioning	Stations	connected with		
1. Madras .		, Dec. 1967	Madras Bangalore Coimbatore	Dec. 1967 28-3-69		
z. Bombay	25° 50	. 29-3-69	Bombay Poona Ahmedabad Surat	3-5-69 3-5-69 24-5-69		
3. Delhi .	: es 9:	19-4-69	Delhi Agra	19-4-69		
			Chandigarh Jullundur	} 25-4-70		
4. Kanpur	63 GE	. 7-3-70	Kanpur Lucknow Varanasi	} 7-3-70		

It will be seen from the above table that Juliundur was connected to Delhi TAX and Varanasi to Kanpur TAX during 1970-71.

Work to connect Patna with Kanpur TAX is progress and has reached an advanced stage. This is likely to be commissioned before the end of 1970-71.

It is also planned to provide point-to-point STD service between Delhi—Bombay and Delhi—Madras. This service on Delhi—Bombay route is likely to be available by about April— May, 1971 and on Delhi—Madras route by about the end of 1971.

Installation of Trunk Automatic Exchange at Calcutta has just been taken up, and is expected to be ready by about the end of 1972-73.

- (d) Special Service,—Arrangements for dissemination of results of Mid-term election in Kerala held on 17th September, 1970 were made through special Election Information Service in all important exchanges with the main coordinating centre at Trivandrum,
- (e) Trunk Traffic,—Additional SAX circuits were provided between (a) Patna and Delhi and (b) Patna and Bombay to expedite disposal of trunk traffic during annual session of Congress (R).

14. II-C Development Schemes and Achievements

(i) Coaxial Cable Schemes.—The various coaxial cable schemes continued to make further progress during the year 1970-71. Bearwar-Jodhpur, Ambala-Patiala and Coimbatore-Ernakulam sections were added to the coaxial network before December, 1970. The system-wise position of works on different projects is detailed below:—

Bombay—Delhi—Calcutta route.—The work on the last subsection of this route between Bearwar and Jodhpur was completed in March 1970. A scheme to increase the circuit capacity between the principal towns over this route is already under execution. Additional circuits are provided during the year.

Bombay-Madras route.—The work of increasing the circuits capacity on this route is already in progress. Further circuits were added between the important towns during the year.

Delhi—Jullundur—Amritsar route.—Most of the equipments for the expansion scheme on this route have since been received. New buildings at Meerut, Saharanpur, Ambala are likely to get completed by April/May, 1971. Actual installation work on this scheme will be taken up during 1971-72.

Madras—Coimbatore—Ernakulam route.—The coaxial system between Coimbatore and Ernakulam was brought into service during May, 1970.

Ambala—Patiala—Bhatinda—Ferozepur Section,—The coaxial system between Ambala and Patiala was brought into

service during December, 1970. Proving-in-tests on Patiala— Bhatinda section are in progress. Testing work in Bhatinda— Ferozepur section has been nearly completed and this sub-section is likely to be commissioned by May, 1971.

Ernakulam—Trivandrum route.—Testing work in coaxiai system between Ernakulam-Kottayam is nearing completion. The system is expected to be formally commissioned after some proving in period by April/May, 1971. The work on the remaining section between Kottayam and Trivandrum is in an advanced stage and this section would be commissioned by end of 1971.

In addition to the above routes, works on the following coaxial cable schemes are in various stages of execution:---

- (i) Bombay-Nagpur.
- (ii) Jodhpur-Bikaner.
- (iii) Meerut-Aligarh-Agra,
- (iv) Delhi-Bareilly-Lucknow,
- (v) Calcutta-Madras/Vijayawada-Secunderabad.
- (vi) Rajkot-Dhoraji-Veraval/Porbandar.
- (vii) Equipping remaining pairs of Calcutta-Asansol trunk cable for 60-channel working.

Orders for 12 MHz coaxial line equipment proposed to be installed on Bombay-Nagpur, Delhi-Bareilly-Lucknow, Madras, Vijayawada-Secunderabad and Calcutta-Cuttack sections have already been placed.

New Coaxial schemes have been sanctioned for the undermentioned routes:—

- (i) Bangalore-Salem-Coimbatore.
- (ii) Nagpur-Secunderabad-Bangalore.
- (iii) New Delhi-Karnal-Ambala-Chandigarh.
- (ii) Microwave Radio Relay Systems.—Communication by Microwave System was available on a route length of 2270 Kms.

in the beginning of the year 1970-71. During 1970-71 further progress was made on the installation of a number of Microwave links. The installation works were completed on the following routes and these were given for Traffic during the year under review:—

Route length in Kms.

1. Delhi-Jaipur	+	4.7		260
2. Asansol-Dhanbad-Ranchi .				185
3. Belgaum-Panjim			-04.0	90
4. Coimbatore-Ooty-Kozhikode	1	2		160
s. Dehradun-Mussoorie-Muzaffarnas	rar	10		130

72 additional circuits were added between Gauhati and Shillong and STD service was provided on this route. The installation works on the Asansol-Singharsi Microwave route is in on advanced stage and it expected that these systems will be given for traffic before the end of the current financial year.

The position in respect of the other projects, where further progress was made in installation, is as indicated below:—

- (1) Calcutta-Assam (1610 Kms.).—Work on the entire link except for a small section of 30 Kms. (between Dibrugarh-Tinsukhia) has already been completed. Completion of work on the remaining section i.e. Dibrugarh-Tinsukhia has been held up due to want of tower materials for Tinsukhia. The matter is being actively pursued and this is expected to be completed by about the middle of 1971.
- (2) Poona-Secunderabad (550 Kms.).—The work of construction of building and erection of towers has been completed. Equipment supply have not been made and is expected by the end of the current financial year. Installation of the equipment, its detailed testing and system lineup will be done during the year 1971-72.
- (3) Cuttack-Bhubaneshwar (25 Kms.).—Civil works in respect of tower foundation and erection technical buildings are

in progress. The major part of the equipment has been received, however, tower supply is still awaited. It is expected that the work of installation of equipment erection of towers and detailed testing and system line-up will be completed before the end of 1971.

- (4) Patna-Muzaffarpur (75 Kms.).—Civil works in respect of tower foundation and technical buildings are in progress. The major part of the equipment has been received, however, towers supply is still awaited. It is expected that the work of installation of equipment, erection of towers and detailed testing and line-up will be completed before the end of 1971.
- (5) Rajkot-Bhuj (175 Kms.) —Sites have been acquired Civil works in respect of tower foundation and construction of technical buildings are in progress at three stations. The work is expected to be completed during 1972.
- (6) Vijayawada-Tenali-Guntur (60 Kms.)—Tower foundation work has been completed at all stations. Construction of technical buildings at Vijayawada and Guntur has been completed, whereas the building work at Tenali is in progress. The work of installation of equipment is being taken in hand. The scheme is expected to be completed during 1971-72.
- (7) Alleppy-Kottayam (25 Kms.).—Tower foundation at Kottayam has been completed. The construction of building and tower foundation is in progress at Alleppy. Equipment is being received and installation work will be completed during 1971-72.
- (8) Delhi-Sonepat-Gurgaon (70 Kms.).—Site at Gurgaon is under acquisition. Civil works connected with construction of technical buildings at Sonepat is in progress.
- (9) Hyderabad-Warrangal (140 Kms.).—Civil work in respect of construction of technical buildings and tower foundation have been completed at two stations, Hyderabad and Warrangal. These are in progress at other two intermediate two stations. This work is expected to be completed during 1971-72

- (10) Bareilly-Nainital-Pilibhit (215 Kms.).—Civil works have been completed. Installation of equipment is in progress. Supply of tower material is awaited. The work is expected to be completed on this route by the end of 1971.
- (11) Calcutta-Assam Expansion including installation of new microwave links of a route length of 650 Kms.—Some equipment supplies were received for installation of channelling equipment at existing microwave stations covered by these schemes. Installation of this equipment was taken up and the equipment needed for providing circuits for introduction of STD between Gauhati and Shillong was installed and commissioned. Part supply of the equipment for new microwave schemes was also received. The work of acquisition of sites for new microwave stations is in progress.
 - (12) Jaipur-Bombay (1897 Kms.).
 - (13) Dhulia-Kharagpur (1492 Kms.).
 - (14) Lucknow-Asansol-Calcutta (1321 Kms.).

Survey works for the three schemes mentioned above have been completed. Work of acquisition of sites is in progress. Orders have been placed for import of equipment.

(15) Delhi-Bhatinda-Jullundur (455 Kms.).—Survey work has been completed. Acquisition of sites is in progress. Orders for equipment have been placed on I.T.I.

The survey and engineering of the following schemes has been completed and the installation work will be taken in hand during 1971-72:—

- Ahmedabad-Gandhinagar.
- Bhatinda-Abohar-Sriganganagar.
- 3. Coimbatore-Ooty-Khozikode expansion.

The other sanctioned schemes, in respect of which detailed engineering and site survey work were initiated, are as follows:—

- 1. Bombay-Madras-Trivandrum.
- 2. New Deihi-Agra-Kanpur-Allahabad-Jabalpur.

- (iii) Indo-Ceylon UHF Link (90 Kms).—The work of the construction of building and erection of tower is in progress at Rameshwaram. The installation of equipment and its testing is in progress. The commissioning of the system will be done in consultation with Ceylon P. & T. Administration during 1971-72.
- (iv) Railway Electrification.—Work of protecting P. & T. network to be affected by the railways conversion to A.C. high voltage traction was continued during the year. Details are given below:—

Rourkela-Durg (452 Kms.).—The Railways were given clearance to energise the last sub-section in the route, viz., Bilaspur-Durg in August, 1970, thus completing the works in the entire section. Disposal of old lines is in progress.

Kanpur-Tundla (222 Kms.).—P. & T. works of protection have been completed in January 1971 ahead of the Railways. Dismantlement of old lines is in progress.

Virar-Sabarmati (452 Kms.).—A revised scheme of planning has been finalised and construction works are expected to be commenced in March 1971 so as to give clearance to railways for energisation of the sub-section Ahmedabad-Baroda by about December 1971.

Waltair-Kirandul (415 Kms.).—Cost estimates have been accepted by the railways. Detailed survey of the section will be commenced.

New Sections.—Railways have been considering electrification of Tundla-Delhi, Haldia-Pansura, Durg-Nagpur, Nagpur-Bhusaval, Krishnagar-Lalgola Ghat, Dum Dum-Pricepghat, Cost estimates of P. & T. works in the Tundla-Delhi section is to be accepted by railways. On other section preliminary surveys have been completed and finalisation of plans of protection is on hand,

Telecom. Cable route.—Additional 12 channel cable carrier systems to meet the needs of expansion continued to be installed.

The works enumerated above resulted in addition to following carrier and V.F.T, systems,

Open wire:-

0,44		el	systems					,		systems 2
	3 chann	iel	systems				7			10
	V.F.T.	V.F.T. system				12 channels		 		5
				6					20	5
S+3DX									to	4
Cable	12 Char	une1	System							6

(v) Open wire Carrier Systems.—The provision of long distance circuits to meet the rapid growth in the trunk telephone traffic by open wire carrier systems has continued to be progressively implemented during the period under review.

The work carried out during the period from 1st April 1970 to 31st December, 1970 is indicated below:—

I.	12 channel carrier system	13
2.	8 channel carrier systems including re-arranged systems	37
3-	3 channel carrier systems including re-arranged systems	52
4	Stackable carrier system including re-arrangements .	64

These add up to 714 telephone channels (including replacement and rearrangements) provided over various routes on the open wire net work during the period under review.

186 more channels are expected to be added to the general telephone net work during the last 3 months of the financial year.

(vi) Long Distance Public Call Offices.—Against the target of 400 long distance P.C.Os. to be opened during 1970-71, 150 long distance P.C.Os have been opened during the period 1st April, 1970 to 15th December, 1970. The shortfall has been mainly due to unsatisfactory supply of materials from various sources. It is expected that 250 more P.C.Os will be opened during the period 16th December, 1970 to 31st March, 1971.

15. Development Loans and Credits.—Upto 31st December, 1970 the Department has been able to place orders for the following items on firms abroad, against the Loal of 27.5m US dollars from the I. B. R. & D. and Credit of 40 million Canadian dollars (37 m US dollars) from Canadian International Development Agency.

	Qty.	Value US	Schedule be su by	
1. Copper Covered steel wire	e 300 MT	372,400	April	1971
2. Copper Weld Wire .	:00 MT	124,133	Do.	
3. Do.	375 MT	473,278	July	197t
4. Do.	375 MT	473,278	July	1971
5. U/G Telephone Cables .	2500 Skms	4,831,639	April	1971
6. Do.	146 Skms	1,442,364	July	1971
7. Do.	700 Skms	1,693,920	January	1972
E. Do.	fico Skms	1,712,749	Do,	
9. No Break Power Plant .	147 sets	753,741	March	1972
10. 12 MHz Coaxial Line Equipment routes	4 routes	1,749,811	Sept.	1972
11. Coaxial Multiplexing Eq ment	uip- 4 routes	377,209	March	1972
12. Coaxid Testing Instru- ments	176 ins- truments	621,955	July	1971
13. Do.	30 ins- truments	68,390	October	1971
14. Coaxial Testing Instrume	ents 50 ins- truments	11,240	March	1971
t5. Do.	16 ins- truments	100,441	June	1972

Orders for some other items e.g. Testing Instruments for T.R.C. Microwave Equipment and Microwave Testing Instruments etc., are also expected to be placed during the period 1st January, 1971 to 31st March, 1971.

With the arrival of the above items, it may be possible to accelerate the rate of progress of telecommunication development in the country as a whole.

The World Bank has also started negotiation with the Department for a 4th Loan to meet the foreign exchange requirements for importing raw materials and components etc., for the uncovered period of 1972-74 of the 4th Plan. An Appraisal Mission from the World Bank visited India in this connection during November-December, 1970.

16. International Telephone Service.—The International Trunk Exchange in the Western Region was shifted from Poona to Bombay on 15th August, 1970. Radio Telephone service has been introduced between the following countries from the dates noted against them.

Radio	Telephone Service switched:					
1.	Malagasy + - + +	-	40	+	.41	1-4-1970
2.	Cameroon Republic	+	*		+	
3-	Republic of Guinea		*			
4-	Republic of Ivory Coast .		*		38	39
5.	Republic of Mali ,		+	3.4	*	37
6,	Republic of Mauritania .	+	*			(8)
7.	Republic of Niga		*	-4		19
8.	Republic of Togolese		4	30	oti	39
9-	Republic of Upper Volta .	23	*	5 to 5	7	
10.	Afars and Issas	28	*	- 53		
11.	Colombia	87				. 00
12.	Democratic Republic of Korea			-		1-7-1970

17. Regional Maintenance Organisation.—Specialised maintenance problems relating to the telecommunications network in the country are supervised by the four Regional Maintenance Organisations with their Headquarters at Calcutta, Bombay, Madras and New Delhi. The Organisation exercises control and supervision over the maintenance standards, guides and assits the local maintenance staff whenever necessary.

Details of annual overhauls in respect of Carrier and VFT systems as well as Trunk Exchanges carried out during the period 1st April, 1970 to 31st December, 1970 are given below:—

- (a) Carrier and VFT Systems:
 - (i) 12 channel systems 90 out of 170 systems.
- (ii) 8 channel systems 210 out of 388 systems.
- (iii) 3 channel systems 204 out of 768 systems.
- (iv) VFT systems 186 out of 739 systems.
- (b) Trunk Exchange Equipments:
- (i) Positions 2808 out of 4470 positions.
- (c) Teleprinters:

About 2100 Teleprinters out of 14000 have been overhauled/repaired,

(d) Coaxial Routes:

6413 Kms, of routes has been adjusted and lined up.

(c) Microwave Routes:

Following routes were acceptance tested:-

- 1. Belgaum-Panjim.
- 2. Dehradun-Mussorie.
- 3. Asansol-Ranchi.
- 4. New Delhi-Jaipur,
- 5. Coimbatore-Ooty-Kozikode.

(f) Systems proposed to be overhauled during the period from 1st January, 1971 to 31st March, 1971,

12 channel Carrier system	100	-	30	30	3	24
8 channel Carrier systems	-		+		74	81
3 channel Carrier systems		-		10		97
VFT systems	+ 11	30		415	14	72
Trunk positions	1	15				873
Teleprinters , , ,			-	-		850

18. Exchange Maintenance Cell of the P. & T. Board.—In the P. & T. Board, a Central Maintenance Control Organisation has been set up since 1966 with the specific object of achieving better standards of exchange maintenance by suitable guidance and control.

At the beginning of the First Five Year Plan, the number of telephones in the country was 1.5 lakhs which has grown to about 12 lakhs now. The content of service offered by the department has also increased in the recent past due to introduction of new facilities like Point to Point Subscriber Trunk Dialling and introduction of Trunk Automatic Exchanges. The calling rate in the country per telephone is also very high as compared to many foreign countries. This is, in a way, due to the department not being able to meet the heavy demand for new telephone connections due to limited resources. Hence the aim is to tone up the quality of maintenance of our telephone exchanges within the limited resources available.

With this end in view, the Minister of Communications set up a Committee to go into the various aspects to improve the telephone service. The Committee was set up in April—May, 1969, under the Chairmanship of the Senior Member (Telecommunication Operation). The Committee has considered various aspects of the telephone service and has suggested useful solutions. All the recommendations of this Committee have been implemented.

One of the main difficulties being faced in keeping up the quality of the maintenance is the acute shortage of spare parts tor telephone instruments as well as for telephone exchange equipment. The Indian Telephone Industries Limited, Bangalore, nave been asked to set apart sufficient manufacturing capacity to meet in full the requirements of spare parts and tools required by the P. & T. The Efficiency Bureau of the P. & T. Department has made a detailed study of this problem and recommended setting up of a separate organisation for proper attention to problems with regard to spares, viz., production, distribution, repairs to sub-assemblies etc. This organisation is being created.

Due to the very high traffic obtaining in the country, and introduction of new facilities line Subscriber Trunk Dialling and introduction of Trunk Automatic Exchanges, the traffic handled by the local exchanges is very high compared to similar exchanges in foreign countries. In order to give relief to the heavy traffic faced by our exchanges, it has been decided that adequate manufacturing capacity of equipment will be set up apart for traffic relief purposes.

The Circle level organisations have been strengthened suitably to pay more attention to the maintenance problems. A Service Observation Unit has been set up in the P. & T. Directorate to observe the efficiency of various telephone systems in the country and advice the local officers to improve the working.

Statistical quality control has been introduced to tone up the uperational efficiency of the telephone systems. Suitable norms have been fixed as a basis for assessing the efficiency of the telephone systems. In spite of the phenomenal growth over the past years, there has been a gradual decrease in the number of complaint per telephone and the average duration to clear a fault has also been reduced.

Maintenance organisations are being strengthened to carry out the jobs at greater speeds. Vehicles have been sanctioned for the telephone exchanges of medium and large size. A Pilot Scheme has been introduced of providing scooters to maintenance staff for greater mobility in attending to the maintenance works, and also to ensure a higher level of attention to fault repair works.

Maintenance schedules incorporating the latest trends in the maintenance field have been formulated for crossbar exchanges and telex exchanges in the country. Hand Books for various types of jobs handled by the officers of the Department are being brought out to ensure greater degree of attention to the problems.

The Telephone Exchange Maintenance Committee, which was appointed by the Government in 1969 had given 54 important recommendations to improve the quality of maintenance. 50 recommendations have already been given effect to and the remaining will be implemented in due course.

The Exchange Maintenance Cell has done very useful work in the field of STD Exchanges and telex Exchanges also. The problems faced in the working of these systems have been analysed in detail. Design defects have been solved with the help of the Telecommunication Research Centre. The adequacy of equipment at various exchanges and also the number of interconnecting circuits is being watched very closely and action taken with the concerned units in time. More aids for the proper maintenance of the exchange equipment and trunk/telex circuits have been developed and are being added.

The Exchange Maintenance Cell also investigated serious technical breakdowns with a view to improve the design, if necessary, or take suitable preventive steps. Manufacturing defects or design defects etc., are also being watched and suitable action initiated.

19. Own Your Telephone Scheme.—Originally introduced in December, 1950 at some specific stations, it was extended with effect from 1st January, 1968 to all such telephone systems where the equipped capacity is 1000 lines or above. The scheme is now functioning at 104 stations all over India. The total number of connections given under this scheme upto 15th November, 1970 was 179,496 and the revenue collected thereon was Rs. 46,04,59,026.

The anticipated figure from 16th November, 1970 to 31st March, 1971 based on the last year figures are as under:—

Telephone connections.

9,530

Collections.

2,32,38,924

- (b) Provision of regular telephone connections to ex-Members of Parliament.—It has been decided that such of ex-Members of Parliament who had been having 'free' telephones on the account of the Lok Sabha/Rajya Sabha Secretariat at New Delhi/or in their constituency/State may be permitted to retain such telephones on private account on normal rental.
- (c) Retention of telephone connections on private account by Government Officers under certain conditions.—It has been decided that Government officers proceeding on transfer, training or deputation, etc., should be allowed to retain their telephone connections on private account on normal rental for periods not exceeding one year.
- (d) Provision of telephone to the staff side members of the National Council.—On a suggestion from the Ministry of Home Affairs, it has been decided that the staff side members of the National Council (Joint Consultative Machinery) may as a special case, be provided private telephones on priority basis at the place of their residence on out of turn basis without O. Y. T. deposit and without reference to Telephone Advisory Committees.
- 20. Telephone Advisory Committees.— There is change in the functioning of the Telephone Advisory Committees. At present such Committees are functioning at 68 places in the country and orders for the formation of new Telephone Advisory Committees at 7 places have been issued.
- Measured Rate System.—Measured rate system has been introduced in 322 exchanges in the country so far, Measured

rate system has been introduced in the following 29 exchanges during the period 2nd January, 1970 to 31st December, 1970:—

- 1. Alagappapuram (Tamil Nadu)
- 2. Anakappale (Kerala).
- 3. Balyapatam (Kerala),
- 4. Behrampur (West Bengal).
- 5. Berhampore (Orissa).
- 6. Burdwan (West Bengal).
- 7. Dahanu Road-Thana Distt, (Maharashtra),
- 8. Dhantari (Madhya Pradesh).
- 9. Deogarh (Bihar).
- 10. Farukhabad (U.P.).
- 11. Gangtok (Sikkim).
- 12. Hardwar-Jawalapur (U.P.).
- 13. Hanamkonda (Hyderabad).
- 14. Hazaribagh (Bihar).
- 15. Ichalkaranji (Maharashtra),
- 16. Jhansi (U.P.).
- 17. Kaithal (Punjab).
- Kopargaon (Maharashtra).
- Kovvur (Nellore-Hyderabad).
- 20. Mangalgiri (Local area of Vijayawada (Hyderabad),
- 21. Ollur and Alagappanagar (Kerala).
- 22. Phagwara (Punjab).
- 23. Sulur (Tamil Nadu).
- 24. Raigarh (M.P.)
- 25. Ratlam (M.P.),
- 26. Rewari (Punjab).
- 27, Tezpur (Assam).
- 28. Veniyambadi (Tamil Nadu).
- 29. Vasco-de-gama (Goa in Maharashtra).

- 22. Telephone Directories in Hindi.—In accordance with the policy of the Government, telephone directories in Hindi for Bihar, Madhya Pradesh, U.P. and Rajasthan Circles and Delhi Telephone District have been published. Instructions have also been issued to publish Hindi Directories for Bombay and Hyderabad Districts and Punjab Circle comprising of Haryana State and Himachal Pradesh and the Union Territory of Chandigarh.
- (b) Regional Language Directories (Other than Hindi).—It has been decided that telephone directories in regional languages (other than in Hindi) should be published departmentally if there is reasonable demand for them. The previous method of getting these printed on licence basis will be discontinued,

The Indian Export Trade Journal, Baroda are being issued a license for publishing one issue of 'All India Telephone Directory' during the years 1971 and 1972.

- (c) Telephone Directories 3-column.—The P. & T. Board has accepted the recommendations of Telephone Directory Standardisation Committee, regarding publication of telephone directories in 3-Column, for all Circles/Districts.
- 23. Wireless Installations.—During the course of the year, the Department met several demands for wireless communication channels in various parts of the country where land-line communication facilities were either inadequate or not feasible due to the difficult nature of the terrain. In addition to opening of a number of Departmental Wireless Stations/links, the demand for wireless circuits from Government, Semi-Government and private parties between their offices and work sites and Project sites continued to be large during the year. The following wireless links were provided and wireless stations opened during the year:—
- New Departmental wireless stations/circuits opened during 1970-71;
 - (i) Carnicobar-Portblair R/T circuit,
 - (ii) Diskit-Leh W/T circuit.

- (iii) Nyoma-Leh W/T circuit.
- (iv) Rajahmundry-Bhadrachalam R/T circuit,
- (v) Imphal-Tamenglong W/T circuit.
- (vi) Shillong-Silchar Multichannel VHF link.
- (vii) Dibrugarh-Duliajan Multichannel VHF link,
- 2. Wireless Circuits leased during 1970-71:
- (i) Calcutta-Ranchi W/T circuit for M/s National Coal Development Corporation.
- (ii) Bhillai-Ranchi W/T cum R/T circuit for M/s Hindustan Steel Ltd. Ranchi.
- (iii) Durgapur-Ranchi W/T cum R/T circuit for M/s. Hindustan Steel Ltd, Ranchi.
- (iv) Calcutta-Namrup Radio Teleprinter circuit for M/s Fertilizer Corporation of India.
- (v) Surinsar-Jammu R/T circuit for Oil & Natural Gas Commission.
- (vi) Bombay-Ambernath R/T circuit for M/s K. T. Steel Industries.
- (vii) Patherkhera-Umrer W/T circuit for M/s Coal Development Mineral Corporation.
- (viii) Bombay-Kota R/T circuit for Department of Atomic Energy Power Project.
- (ix) One additional R/T circuit between R/T control station, Ankleshwar and drill site for Oil & Natural Gas Commission.
- (x) Mokokchung-Zunbeboto W/T circuit in Assam.
- (xi) Mokokchung-Wokha W/T circuit in Assam.
- (xii) Five Wireless Telegraph Circuits linking Talwara Dehragopipur, Anur, Sujanpur & Haripur for Beas-Sutlej authorities.
- (xiii) Five flood warning wireless telegraph stations in the catchment area of river Sutlej for passing flood warning

- message for the Bhakra Dam authorities during the period June, 1970 to October, 1970.
- (xiv) Three flood warning Wireless Telegraph Stations for the Central Water & Power Commission for forecasting floods in Sahibi Nadi, during the period July, 1970 to September, 1970.
- (xv) Betal-Simla seasonal Wireless Telegraph circuit for Himachal Pradesh Government in Lahaul & Spiti valley from 27th June, 1970 to 15th September, 1970.
- 3. Wireless Circuits closed during 1970-71:
 - (i) Banki-Jamuna Wireless Telegraph Circuit,
- (ii) Garia-Badra Radio Telephone Circuit,
- Wireless communication channels provided on special occasions:
 - (i) Special Radio Telephone & Wireless Telegraph facilities were provided on the occasion of Gangasagar fair in West Bengal.
 - (ii) Special RTP service was provided between Calcutta and Kathmandu in connection with the marriage ceremony of the Crown Prince of Nepal in February, 1970.
 - (iii) Special R/T and Radio Teleprinter service was provided between Calcutta and Kathmandu in connection with the visit of the American Vice President to Nepal in January, 1970.
 - (iv) Special communication maintenance from 7th May, 1970to 10th May, 1970 in connection with Stone laying ceremony of Bailadila Iron Ore Project Deposit No. 5.
 - (v) For pilgrimage to Amarnath, a wireless station at Sheshnag working with Srimagar was opened on 13th August, 1970 and closed on 22nd August, 1970.
 - (vi) HF Radio Telephones and Wireless Telegraph Circuit was provided between Rajahmundry-Bhadrachalam from 20th August, 1970 to 27th August, 1970 and 31st

-tions:

August, 1970 to 2nd September, 1970 when normal land-line communication was disrupted due to floods in the River Godavari. (vii) Wireless Telegraph Circuit was provided between Calicut and Sabrimala in Orissa during pilgrimage season, 5. Improvement of wireless services facilities at coastal sta-(i) 2 Nos. MF HF Eddystone Receivers installed and commissioned at Coastal Station, Portblair and Calcutta. (ii) 2 new MF/RF Eddystone Receivers type 830/7 were installed at Vishakapatnam and Goa Radio. (iii) Quadrant aerials were erected at Madras Radio (Transmitting Station). (iv) Two 20 KVA Automatic Voltage Regulators installed at Bombay Transmitting Station. 6. Statistical data relating to Wireless Stations:-(a) Number of Wireless Stations functioning in the P. & T. Department at the end of 1970:-(i) No. of Coast Stations . . . 1.3 (ii) No. of Monitoring Stations (iii) No. of other wireless stations : (a) Departmental 65 (b) Leased . . 179 (b) Number of Wireless Circuits :-(i) No. of Radio Telegraph Circuits: (a) Departmental 36 74 14 0 15 15 15 80 (b) Leased (c) International , , , , , , (ii) No, of Radio Teleprinter Circuits :

(c) International

(b) Leased

6

8

(iii) No. of Radio Telephone Circuit	W.T.			
(a) Departmental HF & VHF				23:
(b) Leased HF & VHF	Va		2.5	76
(c) International		7	p 15	2
(iv) No. of Marine Circuits :				
(a) MF W/T			10 St	12
(b) MF short range R/T .	35		*/ St	12
				3
(d) HF long range W/T .	14		* *	3
(e) VHF Ship to Shore R/T	-			3

24. Telecommunication Training Centers —Training facilities offered by the P. & T. Department. In the rapid expansion and modernisation of the telecommunication network it has become necessary to get a large number of officials trained in both initial courses and refresher courses to make them familiar with the latest equipment they are required to handle and also to maintain them. The role played by the Telecommunication Training Centres in this development cannot be overstressed. Now all the telecommunications personnel recruited in the Department are imparted theoretical and practical training in one of the training centres before appointment. An idea of the enormity of training facilities available now in the Department can be had by perusal of Appendix IV wherein is shown the capacity of the various training centres.

To cater to the increasing demand of engineering supervisors, there exist 5 main training centres at Jabalpur, Nagpur, Calcutta, Bombay and Trivandrum. The total capacity of these telecommunication training centres is about 1600 per year which, under the present circumstances is adequate to meet the requirements of supervisory cadre in the Department. These training centres mainly conduct training classes for engineering supervisors. In addition to training Engineering Supervisors, the Telecommunication Training Centre at Jabalupr is also conducting training

classes for Assistant Divisional Engineers Telegraphs (Probationers).

Alongwith the expansion in the main Training Centres, hostel facilities are also being suitably expanded. At present cent per cent hostel accommodation is available at Jabalpur, Nagpur and Trivandrum Telecommunication Training Centres. At Bombay and Calcutta some part accommodation is available.

At present every P. & T. Circle/District (except Poona, Kanpur and Ahmedabad Districts) has a Telecommunication Training Centre for training subordinate cadres like Mechanics, wiremen, linemen, R.S.As., A.Es., Telephone Inspectors, Telegraphists, Telephone Operators, etc., with an overall capacity of 11,000 trainees per year. The Training Centres for Poona and Ahmedabad Districts have also been sanctioned and necessary action is being taken to set up these training centres.

The number of persons trained during 1970-71 is indicated in Appendix V.

We have also undertaken the job of revision/modification of the various syllabii keeping in view the latest developments in the telecommunication wing of the Department. The revised syllabii lay greater stress on practical training with a view to ensure optimum efficiency of the equipment,

Practical training facilities for Engineering Students,—During the year 1970-71, 207 seats in the short term and 71 long term seats in long term courses were placed at the disposal of the Ministry of Education for practical training of Engineering degree and diploma students of the various educational institutions of the country.

Refresher Training.—In order to keep the staff constantly in touch with the latest development and the sophisticated equipment, various refresher courses for the different cadres are being conducted. These courses are indicated in Appendix VI. Number of persons trained in refresher courses is shown in Appendix VII.

Training of Foreign Personnel.—Arrangements are made for training of the nominees of Ceylon, Malaysia, Philippines, Nepal, Bhutan and PRSY Government (Yemen) and other Governments, under the Colombo and ITEC Programme in the various fields of telecommunication engineering. Arrangements are also made for the training of the candidates of African countries under special Commonwealth African Assistance Programme. During 1970-71 we have provided facilities for training of 30 Nepalese candidates, under India's programme of Economic Cooperation. One nominee of the Government of Ceylon has been trained under UNTAP programme, one nominee from Government of Bhutan is also under training.

Future Plans.—We have plans to expand the main Training Centres to meet the future requirements and hope to have a total capacity of 2,730 engineering supervisor trainees per year by 1973-74. Details of the expansion plans are shown in Appendix VIII.

The Department has introduced shortly a course in Administration and Management for A.D.Es.T. It would shortly be introducing refresher courses in various topics for different cadres from Divisional Engineers to Mechanics. With the introduction of these refresher courses, it is hoped that the staff would be in a position to fare much better and higher efficiency will be achieved.

25. Telecommunication Research Centre (T. R. C.).—As in the past, the Telecommunication Research Centre made significant progress in research and development work. Microwave equipment which was being imported is being manufactured in I.T.I. on the basis of the designs brought out by T.R.C. The important equipment manufactured by I.T.I. during the year include 6 KMHz, 7 KMHz microwave systems and VHF Transreceivers. With regard to Power Plant, a prototype of 45 Watt Solid-State Ringer has been taken up for regular production by the I.T.I. A new technique for SCR control inverter has been developed and a prototype of 500 VA capacity has been tested

successfully. A larger inverter of 4 KVA capacity employing this new technique is being developed,

For developing the crossbar exchanges, prototype equipment for the crossbar local tandam is under test.

Approximate cost of equipment produced to T.R.C. designs by I.T.I.

(i) 6 K!	MHz	Microwave	Equipment		-	Rs.	48	lakhs
(ii) 7 K	MHz	Microwave	Equipment	4	43	Rs.	15	lukhs
Gio VHI	Tra	ns-receiver				Re		50,000

Designs in prototype/pilot production in the manufacturing units according to T.R.C. designs:—

- (i) PCM Terminals and Repeaters.
- (ii) 66 bays of 6 KMHz.
- (iii) 6 VHF Trans-receivers,
- (iv) Prototype of 45 Watt Solid-State Ringer for which designs had been released earlier was successfully field tried at Mysore Exchange and now been taken up for regular production,
- (v) A new technique for SCR control inverter has been developed and a prototype of 500 VA capacity has been tested successfully. A patent is being taken out on this new technique. A larger inverter of 4 KVA capacity employing this new technique was being developed and was subsequently passed on to LT.I.
- (vi) 2.6 MHz system on type 174 small tube coaxial cable.
- (vii) Prototype equipment for the crossbar local tandam is under test and testing expected to be completed.
- (viii) Prototype of the following expected from I.T.I .: -
 - (a) Crossbar Outgoing Trunk Tandam.
 - (b) Crossbar 2 Wire TAX.
 - (c) Crossbar Call Queuing Equipment.
 - (d) Automatic Trunk Switching Centre.

- (c) Register storage arrangement for hinge exchanges,
- (f) S. T. D. Routiner.
- (g) Telex Routiner.
- (h) Telex Supervisory panel.
- (i) Charge Indicator,

Designs completed or likely to be completed during 1970-71:

- (a) Digital Transmission Section:
- (i) Fault locating test set for 24-channel PCM System.
- (ii) P. C. M. Simulator.
- (iii) Logic Probe (already completed).
- (b) Designs in progress:
- (i) 24-channel PCM system Mark 2.
- (ii) 200 bands date terminal.

Microwave VHF Section:

- (i) Design of a 4 KMHz 960 channel fully solid state microwave equipment was taken up. Preliminary design for several of the circuits and hardware items was completed.
- (ii) Work on a 6 channel VHF system in the 150 mc/s band and 24 channel system in the 400 mc/s band has also been initiated.
- (iii) Preliminary design for a corner reflecter antenna for 400 mc/s range for use in multi-channel system has been completed.
- (iv) The design for the 10 Watt fully solid state single channel trans-receiver has been followed up with the I.T.I. and the factory prototype is expected to be completed during the year.

- (a) Systems Group:
- (i) 12 MHz Coaxial System on Standard Core:
- (a) System layout and design specifications for hyper group translation equipment nearing completion.
- (b) System layout and design specifications of the 12 MHz terminal repeater and line equipment nearing completion.
- (c) System layout and design specification of frequency generating bay in progress.
- (d) System design layout including detailed noise calculations carried out on 4 MHz Coaxial System on small tube.
- (ii) Designs and investigations to be taken up during January to March, 1971:
 - (a) System analysis based on noise considerations in respect of 1.3 MHz Coaxial System on small tube.
 - (b) System analysis based on noise considerations in respect of 6 MHz Coaxial System on standard tube.
 - (c) Evaluation test on super group regulating equipment.
 - (d) System design of super group translation and super group carrier equipment (Mark II version).

Net Works Group:

- (a) Networks in respect of Coaxial Cable Carrier Systems:
 - (i) Revised design of 14 filters completed for super group translating equipment. The revised design was undertaken to achieve improved performance with regard to the attenuation characteristics, pass band response and return loss.
 - (ii) Revised designs of filters for the receive direction completed for the group carrier bay (5 filters).
 - (iii) The equaliser portion of the filters for dropping super group I and super groups I and II using

standard IEC cores was completed. In addition, 1.3 MHz low pass and 2.6 MHz high pass filters were designed for harmonic test set up.

- (iv) Equalisers and inter stage network for 4 MHz flat amplifier designed.
 - (v) Fixed equalisers were designed, fabricated and tested for the following sections:—
 - 1. Jodhpur-Bikaner.
 - 2. Kolhapur-Sangli.
 - Ernakulam-Kottayam.
 - 4. Ambala-Bhatinda.
 - 5. Nokha
 - 6. Jodhpur-Nagpur.
 - 7. Nagpur-Karappa.
 - 8. Kottayam-Quilon.
 - 9. Bhatinda-Ferozepore.
- 10. Trivandrum-Quilon.
- (vi) Band pass filters for broadcast carrier system designed.
- (vii) Design of filters for hyper group carrier and translation equipment including terminal repeater will be taken up before March, 1971.

(b) Networks for PCM Project:

- (i) Line Building Out networks, 10 in number.
- (ii) Band pass filter for repeater fault location,
- (iii) Revised design of voice input filter to minimise the number of components.
- (iv) Band reject filter for 1100 Hz.
- (v) The design of pilot pick off filters numbering 12 has been taken up, out of which, one filter has been completed. The rest wil be designed during January-March, 1971.

- (vi) Psophometer network for quantization noise tester will be designed during January—March, 1971.
- (c) VHF Project.—Design of one low pass and high pass filter including a 2 MHz band pass filter completed.
- (d) Bush Button Receiver Project;
 - 2 band reject filters have been designed. Design of 8 band pass filters has been undertaken, out of which, 2 units have been completed. The design of the rest will be taken up during January—March, 1971.

(e) 6 GHz Project.

- (i) 16 group delay equaliser designed for a variable equaliser.
- (ii) Group delay equaliser designed for 6 GHz.
- (iii) 70 MHz Group delay network designed with 40 NS slope. The work is in progress and will be completed by March, 1971.

Electronic Switching Group:

The design for the following units of the prototype Electronic Exchange was completed.

- 1. Switching Network,
- 2. Programme data and translation store.
- 3. Central Pulse Distributor.
- 4. Scanners.

Complete details for these units have been forwarded to I.T.I. for fabrication of the prototype units.

The system design of the proposed electronic exchange was reviewed and certain modifications to the hardware as well as software organisation were incorporated with a view to speed up the real time call handling capacity of the central processor. These changes also take into account the future development of multi-processor control arrangement after the first prototype has been tried out. The I.T.I. have now finalised in consultation with the T.R.C. the mechanical design of the reed matrix and have taken up the fabrication of the network control bays.

Orders were placed for importing tape reader and tape punch which will form the input-output devices for the electronic exchange. Part consignment of the memory blocks ordered on Messrs Siemens have been received and the balance consignment is expected shortly. With this consignment, all imported components required for fabrication of prototype exchange will be available,

External Plant Section:

Investigations on the Negative Impedance Repeater were continued and based on these, detailed specifications for the gain unit and line matching networks of the repeater were finalised. These are now being designed. Various other investigations are in progress such as on use of aluminium conductors for cables, halide leak detection method of locating sheath faults, gas pressure protection of cables, use of cable ducts etc.

Computer Section:

6) Electronic Exchange Software Development.—Two compilers, one for testing Electronic Exchange Call processing programs on the 803 computer and the other for storing Electronic Exchange Programs in the store of the Electronic Exchange have been prepared and tested out.

A large number of call-processing programs for Electronic Exchange have been written and tested.

A review of the Software Organisation was undertaken to provide for multi-processor working that enables increase of the call-handling capacity of the Electronic Exchange and the call processing programmes have been recast, where required.

(ii) Computer aid in Electronic Exchange Hardware Development, (iii) Transmission and Network Applications;

Programs were prepared for:

- Design of filters, delay equalisers, impedance simulating networks etc.
- (ii) Nodal analysis of active networks.
- (iii) Transient analysis of networks.
- (iv) Impedance calculations for Yagi antenna,
- (v) Noise calculations in coaxial systems.
- (vi) Planning of microwave systems.
- (vii) Satistical analysis of channel level variations,

(iv) Switching and Traffic Applications:

Programmes were prepared for: :.

- Optional location of centralised services in multiexchange areas.
- (ii) Tables of radical distance between charging centres.
- (iii) Optimal dimensioning of junction circuits in multiexchange areas with alternative routing;
 - (a) with single tandem exchange;
 - (b) with 2 tandem exchanges.

The computer and off-line equipment continue to be maintained by departmental engineers.

Active Circuit Section:

Designs completed or expected to be completed during the year:

- 4 MHz line and supervisory equipment for working on 174 Coax, cable.
- Transistorised molulators for Chl, group and super group stages.
- 3. Negative impedance repeater,
- Group and super group reference pilot monitoring and regulating equipment Mark-II.

Designs in progress:

- 1. Channel signal receiver Mark-II.
- 2. Rural and subscriber carrier,
- 3. Negative Impedance Booster.
- 4. Transistor Modulators for 15 Supergroup assemblies,
- 5. Flat amplifiers for 12 MHz Coaxial system.

Miscellaneous:

Evalution tests on the 6 MHZ coaxial system on Thana-Poona Section.

Switching Section:

Design work:

- (i) Large sized crossbar Tandem Exchange.
- (ii) Strowger Trunk Tandem with local routing.
- (iii) 4-wire Multi link operator dialling equipment.
- (iv) Junctors for increased signalling limits,
- (v) Equipment for Mechanised Meter Reading.
- (vi) 4-wire cord type trunk board,
- (vii) Equipment for introducing Time and Zone M tring in local network.
- (viii) Channel concentrator, in the land of the land

Designs which are in progress:

- I. Automatic Message Accounting,
- 2. Crossbar Telex.
- 3. Push Button Dialling.

Advisory and Investigation Work:

Digital Transmission Section:

- (i) Investigation of field programme of transistorised telegraph store used in Intelex service.
- (ii) A second full fledged field trial of 24 channel PCM system spanning a distance of 10 miles is expected to be completed during the year 1970-71.

- (iii) Preliminary investigation and feasibility study of the following research project are in progress:—
 - (a) Broad band PCM system.
 - (b) Integrated Switching and Transmission System.
 - (c) Rural electronic exchange.

Microwave and VHF Group:

Extensive investigation work in Asansol-Dhanbad Ranchi 7 KMHz system were undertaken to sort out several problems and suggest remedial measures for adoption.

Miscellaneous:

Microwave and VHF system:

- Deputy Director from this group participated in a joint study at Lincoln Laboratory U.S.A. for the design of an Indian National Multipurpose satellite.
- (ii) This Group participated in the committee to revise the specifications for the Air Force tropo-scatter system project.
- (iii) Studies and evaluation of the tender offers for wideband microwave equipment proposed to be obtained under Canadian aid.

System Group:

- (i) Determination of proportion factor for any output spectrum of type P+Qe Bx.
- (ii) Modifications carried out in the designs of T.D.M.S. and coaxial cable fault locator based on the problems faced in the field.
- (iii) Investigations carried out in respect of cross talk at G.D.F. and S.G.D.F. for determining the desired levels and impedances at these points.
- (iv) Investigations done on the regulated and unregulated repeaters for 1.3 MHz small tube coaxial system.

(v) Investigations on the problems relating to the performance of 8 channel system with a view to develop Mark II version.

Computer Section:

A programme has been written for the use of the film store for storage and retrieval of information relating to bibliography in Telecommunications.

Papers Presented:

The following papers written by officers of T.R.C. were presented and read in national seminars on Telecommunications:-

- Use of PCM in Telecommunication Network' presented by Shri G.S.S. Murthy, Asstt. Director in the Seminar on Digital Electronic held at Bangalore from 4-12-1970 to 13-12-1970.
- (ii) The under noted papers were also read in the 14th Technical Convention of Institute of Telecommunication Engineers held in January 1971.

Subject.

- (a) Memory Systems for Electronic by Shri Vijay Kumar, Asstt.

 Exchange Director.
- (b) Switching Net Works for Electronic Exchange by Shri R. Narayanan, Asstt.
- (c) Control Technique for Electro- by Shri K. N. Gupta, Asstt., nie Exchange Director.
- (d) Active Transistor Modulation by Shri V. Vijayaraghvan Asstr. for Broad Board Systems. Director.
- (e) P.C.M. Simulator by Shri G.S.S. Murthy, Asstt .

 Director.
- (iii) The following papers read at the 6th Annual Conference of the Computer Society of India held at Bangalore from 14th to 16th January, 1971:—
 - Computer Control of Telephone by Shri G.B. Meemamsi Deputy Exchanges
 - Computer aided residual level by Shri T.K. Ramaswamy, Asstt. equalisation in Coaxial Systems

26. Revision of Tariffs:

- (a) Telephones.—With effect from 15-5-1970, call charges beyond the first 750 calls per quarter have been increased to from 15 paise to 20 paise per call.
- (b) Telegraph.—With effect from 15-5-1970 the following revised Inland Telegraph rates have been introed:—
 - 1. Phonogram Fee-40 Paise per phonogram.
 - 2. Greetings Telegrammes.

Items.				Ordinary	Express
				Rs.	Rs.
First 8 words · .			14	1:40	2.80
Each additional word .	2	27	1	0.10	0.30

APPENDIX-I

LIST OF STATIONS WHERE NEW TELEPHONE EXCHANGES HAVE BEEN OPENED DURING THE YEAR 1970-71 UPTO 31-12-1970.

	I. Name	of Exchang	te		Туре	Capacity	Date
	Andhra Pri	idesh Circle					
1	Boath .		10	7	SAX	25	19-10-70
2	Cherukupalli			12	SAX	25	2-0-70
3	D. Hirehal .	¥ 2		100	SAX	25	26+7-70
3	Chatkesar .	\$ 5		227	SAX	2.5	22-10-76
5	Indukurpet .	\$ 46		(2)	SAX	25	2-4-70
6	Komitivada .	22 188	4	20	SAX	25	30-9-70
7	Maddikera ,	F 83	4	-	SAX	25	21-10-70
8	Medehal ,	# 25	1	\$0	SAX	25	25-10-70
9	Molagavalli .	F 85	82	- 23	SAX	25	15-7-70
10	Mulug	4 4		-	SAX	25	16-7-70
11	Munna .	W. 14	÷	13	SAX	25	20-10-70
12	Pathapatnam	4 (6)	Ž.	\$	SAX	25	21-10-70
13	Ponnamanda	40, 19	*	33	SAX	25	15-7-70
14	Rajanagaram	# 14	3	25	SAX	10	15-8-70
15	Somandepalli		4		SAX	25	21-16-70
16	Sultanabad .	2 %	÷		SAX	10	10-10-70
17	Ulvapadu .		40	100	SAX	25	20-9-70

t	2						3	4	5
Assan	m circle			SOLET					
1	Bishenpur -					*0	SAX	25	17-4-70
2	Goreswar .			+		**	SAX	25	1-6-70
3	Hon .			e.			SAX	50	8-4-70
4	Phek .						SAX	50	24-5-70
-5	Ukhrul .						SAX	50	8-9-70
-									
,	Adapur					4	SAX	25	30-6-70
2					1	100	SAX	25	28-11-70
3			9		14	2	SAX	25	28-11-70
4	Bibut ·					1	SAX	25	29-10-70
-	Exma					4	SAX	10	30-6-70
5	Ghogherdiha				93	14	SAX	25	30-11-70
7	Gola						SAX	25	30-11-70
8					1	200	SAX	25	29-10-70
9					477		SAX	25	29-7-70
10					*		SAX	25	28-7-70
11	Jharmundi						SAX	25	17-8-70
12			-		40	500	SAX	25	4-4-70
13					4	47	SAX	25	30-9-70
I							SAX	25	23-11-70
- 15					+	-	SAX	25	30-9-70
10		lagar		74			SAX	3000	10-1-71
1			100	-	-	+:	SAX	25	29-10-70
1		+	#30				SAX	25	29-10-70

				-	_	_			
1	2						3	4	5
19	Ramgarh		94	-	-	4	SAX	25	30-8-70
20	Righa	427	84	(8)	47	14	SAX	25	28-11-70
21	Simri Bh	aktiarp	ur	4	100	1	SAX	25	30-11-70
22	Sonauli		4	93	*	10.0	SAX	25	30-9-70
Guja	rat circle								
1	Deodar						SAX	50	24-11-70
2	Dhanera		+	7	,		SAX	50	24-11-70
3	Mahauya						SAX	50	26-11-70
4	Tharavs						CBNM	100	5-5-70
5	Vagra	-	-	4		-	SAX	25	29-12-70
	nu & Kashm	úr circh							
ı	Srinagar	P&T		5.00		-	SAX	25	27-4-70
2	Srinagar	P&T			taff		SAX	50	27-4-70
Keral	la circle.								
1	Arangottu	Kara		177	33.		SAX	10	27-7-70
	arashtra c								
1	Bembli	17.04	102	2	- 25	-	SAX	50	8-4-70
2	Doisar			4	13	1	SAX	50	22-11-70
3	Calangute			120			SAX	25	9-4-70
4	Deoni	100			4.8		SAX	25	1-4-70
5	Jeur	12	2		1921		SAX	25	25-10-70
6	Kasar Si	iroi.	200	2	181	14	SAX	50	14-5-70
7	Kasba T	advale		100	768	100	SAX	25	8-4-70
8	Kelwa	8%		10	1925	77	SAX	25	31-12-70
9	Medha	200	3	20	12	927	SAX	25	23-10-70
201	40000							- 10	

1	2					3	4	5 1
10	Pali				-	SAX	50	15-8-70
11	Parner , .			1.0	+	SAX	25	28-12-70
12	Rahnal		0	4	40	SAX	50	10-9-70
13	Sanguem		5	1	+1	SAX	50	4-4-70
7.4	Shreepur		S#	4	97	SAX	25	18-6-70
15	Jhugaon	+ -				SAX	25	10-6-70
16	Vangaon		1+	*	*	SAX	25	30-12-70
Mad	hya Pradesh circle							
1	Belghana		100	4		SAX	25	16-12-70
2	Saraipali					CBNM	50	17-5-70
Mys	ore Circle							
1	Anklalgi		-		4.	SAX	50	30-11-70
2	Bankapur			4		SAX	50	15-12-70
3	Mani				200	SAX	25	30-7-70
4	Menchi		-			SAX	25	24-5-70
5	Telgi		-			SAX	10	38-7-70
-Oris	sa circle.							
1	Badampathara .		*	*	10	SAX	25	24-4-70
Punj	ab circle							
1	Ark I		-	-		SAX	25	11-6-70
2	Chanu Kaur Sahi	ib		-		SAX	25	23-4-70
3	Farrukh Nagar			+	+	SAX	25	25-5-70
- 4	Nalagarh	ti.	(+)	+	+	SAX	25	31-12-70
5	Rujgarh			54		SAX	25	1-12-70
6	Shri Hargobindpu	t			+	SAX	10	31-7-70

1 2	3	4	5
Rajasthan circle		H	
ı Dabli	SAX	25	13-5-70
2 Kishangarh Bas	SAX	25	26-10-70
3 Lalsot	SAX	25	11-7-70
4 Lunkaransar	SAX	25	18-4-70
5 Pertapur ,	SAX	25	19-9-70
6 Riomalsar ,	SAX	25	27-4-70
7 Sri Bijeyanagar	SAX	50	22-7-70
Tamil Nadu circle			
r Attangudi , , ,	SAX	35	3-7-70
2 Chunampet	SAX	10	14-8-70
3 Karimangalam , ,	SAX	25	7-8-70
4 Kelamangalam	SAX	25	7-8-70
5 Kilvelur	SAX	25	30-8-70
6 Kurimbur	SAX	10	3-9-70
7 Odugathur , ,	SAX	50	17-4-70
8 Pallipat	SAX	50	5-12-70
9 Ramasamy-Rajanagar . , .	SAX	10	6-9-70
10 T. Kallupathy	SAX	25/35	30-9-70
II Uthangarai	SAX	25	22-10-70
Uttar Pradesh circle			
1 Chowk	SAX	600	13-4-70
2 Garh Mukteshwar	SAX	50	22-4-70
3 Hathini	SAX	25	29-9-70
4 Jewer	SAX	25	9-10-70

1	2						3	-4	5
West	Bengal cit	rcle							
1	Dupguri	0	2	7	14.5	-	SAX	50	7-7-70
2	Falta	24	14			-	SAX		6-8-70
3	Haripal	12		12	40	-	SAX	50	18-4-70
4	Panskura		4		45		SAX	25	10-12-70
5	Salaz	34	7		48		SAX	50	20-5-70

APPENDIX II (A)

Main Automatic Exchange Installations completed from 1-4-70 to 31-12-1970.

SI. No.	Name of	Hwch	ange			N	lew of Expn.	Capacity added
A. Cr	ross Bar				1665	- 10		
ī	Bombay-Gamdevi II	Ι.	0.0		*0		New	3000
2	Delhi-Okhla .			- 20			New	2500
3	Ranchi		118	*	1.5		New	4000
				7	TOTAL.			9500
B, Sn	romper							
1 /	Ahmedabad-Central		*	*		10	Expn.	300
2 /	Ahmedabad-Raipur G	ate		+7			**	200
3 1	Bombay-Malad .			1.0	-	63	10	1100
4 1	Bombay-Shivaji Park			¥3	2.0		10	800
5 1	Bombay-Mandvi II		383	50	234		19	1000
6 1	Durgapur-Steel .	+	*	13		+		600
7.1	Madras-Kalamandpam	18	*	-	1.4	+	- 10	600
8 /	Madras-Mt. Road		(#3	#86		*	21	300
9 1	Madurai II .		*	-	Ce.	1	.11	600
10 I	Poons-Shivajinagar		*	60		*	.00	1000
11 8	Simla , ,	et.	*		1.6	*	289	160
12 7	Frivandrum	*	*5	9.60		*		200
				Т	OTAL	+		6860

APPENDIX III (A)

List of Important buildings completed between 1-4-70 to 15-12-70

- 1. Circle Office Building at Bhubaneshwar.
- 2. H.P. Office Building at Bhubaneshwar.
- 3. Construction of Extension to P.O. Building at Baliguda.
- 4. Construction to Telephone Exchange Building at Andheri.
- 5. Construction of Telephone Exchange Building at Jadavpur.
- 6. Construction of vertical Expansion of '35' A. F.E. Building Jadav.
- 7. Construction of P.O. Building at Rampur.
- 8. Construction of P.O. Building at Moghalsarai (District Varanasi).
- Construction of P.O. and SPM's Quarters building at Alambugh (Lucknow).
- 10. Construction of H.P. Office Bailding at Ghazipur.
- 11. Construction of P.O. at Govindpuri (Distt. Meerut).
- 12. Construction of P.O. Building at Caopan (Distt. Mirrapur).
- 13. Construction of P.O. Building at Srinagar (Distt. Pauri).
- 14. Construction of P.O. & DTO building at Chouk, Lucknow.
- 15. Construction of Extension to Auto Exchange Building at Varanasi.
- 16. Construction of Tele. Exchange Building at Benjahaber, Kanpur.
- 17. Construction of Amenity Block in TE Compound Alambagh, Lucknow.
- 18. Construction of one Hostel (BRH-3) at T.T.C. Jabalpur.
- 19. Construction of Tele. Exchange at Kellys (Madras).
- 20. Construction of Amenity Block at Madras.
- Construction of P.O. Building at Rajinder Nagar and Sujan Singh Park, New Delhi.
- 22. Construction of T.E. Building at Hauz Khas, New Delhi.
- 23. Construction of Extension to H.P.O. at Ranchi,
- 24. Construction of Telephone Exchange Building at Bareilly.
- 25. Construction of Administrative Block in TH Compound, Karol Bagh.
- 26. Construction of Office Building at SSPO at Baroda.
- 27. Construction of P.O. Building at Ahahibag, Ahmedabad.
- 28. Constructions of R.M.S. Building at Junagadh.
- 29. Construction of R.M.S. Building at Palanpur.
- 30. Construction of P. O. Fateganj, Baroda,
- 31. Construction of Extension to D.T.O. Building at Rajkot.
- 32. Construction of Telephone Exchange Building at Baroda.

- 33. Construction of P.O. Building at Cherrapunji (Assam).
- 34. Construction of P.O. Building at Howli (Assam).
- 35. Construction of Extension to H.O. Building, Agartala.
- 36. Construction of Extension to Tele, Exchange Building at Charali (Assam)
- 37. Construction of Extension to T.E. Building at Dhekiajuli, Assam.
- 38. Construction of Amenity Block at H.P.O. Compound, Gauhati.
- 39. Construction of Pump House and Overhead Steel Tank at Atali (Assam).
- 40. Construction of P.O. Building at Ajitgarh (Amritsar).
- 41. Construction of P.O. Building at Nemmara (Kerala).
- 42. Construction of H.P.O. Building at Kottayam.
- 43. Construction of Telephone Exchange Building at Tirur.
- 44. Construction of Extension to H.P.O. Building at Asansol,
- 45. Construction of P.O. Building at Bahula.
- 46. Construction of P.O. Building at Kalimpong,
- 47. Construction of P.O. Building at Kotalpur,
- 48. Construction of P.O. Building at Ranaghat.
- 49. Construction of P.O. Building at Raniganj.
- 50. Construction of P.O. Building at Durgapur.
- 51. Construction of P.O. Building at Tengra.
- 52. Construction of P.O. Building at Seoraphully (West Bengal),
- 53. Construction of D.T.O. Building at Durgapur.
- 54. Construction of Extension to T.E. Building at Bhind.
- C) astruction to Delivery Hall Khargaon H.O. Hall in first floor of JB C.T.O.
- 56. Construction of Tube Well Pump House in P. & T. Colony, Bhopal,
- 57. Construction of P.O. Building at J.C. pura (Mysore).
- 58. Construction of P.O. Building at Udipi (Mysore).
- 59. Gaastruction of P.O. Building at Talikoti.
- 60. Construction of P.O. Building at Shrialkoppa.
- 61. Construction of P.O. Building at Gubbi.
- 62. Construction of P.O. Building at Periyapatna.
- 63. Construction of T.E. Building at Sagar.
- 64. Construction of Extension to H.P.O. Building at Aurangabad,

APPENDIX III (B)

LEST OF AUTO TELEPHONE EXCHANGE BUILDING COMPLETED DURING-1970-71

- z. Baroda.
- z. Jammu.
- 3. Trivandrum Extension.
- 4. Nasik Extension.
- 5. Belgaum Extension.
- 6. Ambala City Extension.
- 7. Ambala City Extension.
- 8. Tripura.
- 9. Tutocorin.
- 10. Madurai Extension IL.
- 11. Ellos Bridge Ahmedabad.
- 12. Andheri Bombay Extension.
- 13. Alipore Calcutta Extension.
- 14. Jadavpur Calcutta.
- 15. Hauz Khas New Delhi.
- 16. Shahdara Delhi.
- 17. Kalamandpam Extension Madras.
- 18. Mushirabad Hyderabad.

APPENDIX-IV

TRAINING CAPACITY OF TRAINING CENTRES

	RAINE	NIA.	2000-000	CHE TO	30° 1 K	AINING	Carp	cinca.		
Regional Telecom.	Train	ning	Cent	re:						
Jabalpur			1		1000	-	22			750
Nagpur			104	200		- 2				120
Calcutta	10						- 3			240
Bombay	18 8			- 10	-		-			240
Trivandrum										240
						OTAL				1590
						O'LINE.				1390
District & Circle	Teleco	w.	Train	uing C	leutre:					
O.1 Di-	148,65									
Calcutta Dist			+			.*		-038	(+)	800
New Delhi I			+	+	+			14		500
Bombay Dist	707		4			+	*			800
Madras Dist	rict		(4)	41	-			+		1000
Hyderabad D	district		4.5							500
Andhra Circl	c							-		500
Assam Circle										400
Bihar Circle								100		500
Guiarat Circi										700
J. & K. Circ					100	*		10	*	
Kerala Circle			*		-	+		1.0	+0	400
M. P. Circle		*	*		- 13	30		3		500
			*		+	*		14	4	500
Madras Circle	Vacation of the	-	4.7	-	+		4		4.7	600
Mysore Circl			+	3.5	*	100		(4)	80	500
Maharashtra (77.77.77				+		4			1000
Orissa Circle			0							400
Punjab Circle						-33				500
Rajasthan Cir-	cle							-		500
U. P. Circle				-		+ -				500
West Bengal	Circle	3			-	13				500

TOTAL . .

200

11800

Bangalore District

APPENDIX V

Number of Trainees trained during 1970-71 in Initial Courses

V 464	N	Number trained					
Name of Cadres	Compl		Under training				
r, ADEs, T (P)	31-12-70	31-3-71	13				
Short term General appreciation course for Telecom, Pactory Engineers.	10	6					
3. Engineering Supervisors .	494	494	622				
4. T.T.S. Class III	143	58	20				
5. Wireless Operators .	62	12	37				
6. Repeater Station Assistants	315	92	32				
7. Auto Exchange Assistants .	. 116	24	39				
8. Phone Inspectors	165	79	56				
9. Mechanics	267	205	568				
10. Telephone Operators	1275	293	105				
11. Telephone Operators (PBX) 12. Glerks:	625	50	- 24				
(i) Engineering Office Clerks	316	176	40				
(ii) Telegraph Office Clerks	47	17	13				
(iii) Phonogram Point Clerks	143	2.2					
13. Postal Singnallers	. 46	57					
t4. I legraphists	. 78	16	3				
15. Lineman Learner	. 191	61	36				
16. L.S.G. TM	. 71	29	22				
17. Cable Jointers	. 138	10					
18. Wireman	. 152	77	25				
TOTAL	4830	1768	163				

APPENDIX VI

PARTICULARS OF REFRESHERS COURSE

No.	Course	Duration		
1	Refresher course in Crossbur Techniques (for	CANADA CONTRA NAME		
	Officers)	16 weeks (12 weeks & 4 weeks practical).		
2	Refresher course in Crossbar Techniques (for			
3	E. Ss./A-EAS) Refresher course in Maintenance of Hindustan	⊈ Do. \		
1	T.Ps. (for ESs, and Mechanics)	12 weeks.		
4	Refresher course in maintenance of stand by	ž		
5	power plant (for Mech). Refresher course in maintenance of Auto	6 weeks.		
18	Equipment (for CB Mech.)	, 8 weeks.		
5	Refresher course in Transmission (for Wireless Supervisors)	t t 3 months.		
7	Refresher course in Maintenance of Auto Tele	3 montus.		
	(for Mech.)	3 weeks.		
8	Refresher course for Instructors for operators' training class	2 weeks.		
9	Refresher course for Telegraphists in Morse	2 WOOMS		
	operations.	575 hours.		
10	Refresher course for Telegraphists in T/P operation.	395 hours.		
11	Refresher course in Wireless Techniques (for	393 1000131		
	ESs-Trans.).	3 months,		
13	Refresher course for L.S.G. Monitor Refresher course for Instructors of Telecom.	3_weeks,		
	Training Centres	z weeks.		
14	Refresher course for AEs Phones in Telephony Refresher course for SDOs T in Telephony	4 Weeks.		
16	Refresher course in Countil Techniques (for	6 weeks.		
	officers).	8 weeks.		
17	Refresher course in Coaxial Techniques for ESs	R weeks.		
		(6 weeks & 2 weeks		
-	201	practical).		
18	Refresher course in Microwave Techniques for officers.	8 weeks.		
19	Refresher course in Microwave Te, hniques	il merga-		
		8 weeks.		
		(6 weeks & 2 weeks practical).		

APPENDIX VII

NUMBER OF TRAINERS TRAINED DURING 1970-71 IN REFRESHER COURSES

				No. trained			
Name of Cadres	Completing Training upto		training				
		31-12-70	31-3-71	beyond			
I. In Crossbar	10	155	34	14			
2. For Mechanics (i) Auto (ii) Telex	*	84	22	++.			
3. A.T.M.	40	123	26	***			
4. Telephone Monitors 5. Hindi Morse Signaller	*	105	110	20			
6. English Morse Signaller	-	46	**	26			
7. Telegraphists in T/P Operation 8. Lineman in Telephony 9. Jointing of Aluminium Conductors for		1278	399	105			
Wireman and Lineman		63	44	199			
10. S D Os. T		85	22				
11. In Maintenance of Hindustan T/P (i) Mechan es (ii) E, Ss		53	25	127			
12. In m inten noe of Die el l'agines Mechanics		119	24				
13. E.S. Transmission in wireless Techniques 14. E. S. in teaching techniques		32 33	18	**			
15. A. E. in Coaxi l Tec nioves 16. E. S. in Coaxial Techniques	1	40					
 A. E. in Microwave Techniques E.S. in Microwave Techniques A. Es. in Maintenance of Strowger. 	}	31	23				
Exchanges		90	15	**			
TOTAL	+	2499	775	337			

APPENDIX VIII
EXPANSION PLANS FOR TRAINING CENTRES

Training Co	entre								Ca ₁	pacity by 973-74
Jabalpur	#33		70	199	3	23		-		
Nagpur				-						70
Calcutta				24						200
Bombay					*	(4	+	4		600
	51	+	10			-		4		600
Trivandru	um	٠	10		*	-	2	27		600
					5	FOTAL.	4		-	2730

APPENDIX-IX(A)

COMPARATIVE STATEMENT SHOWING THE NUMBER OF POSTAL COMPLAINTS RECEIVED AND DESPOSED OF

C	ärcles				From Janua to Decemi	704000000	From Janua to Decemb	ry 1968 er, 1968	From Janua to Decemb	er 1969 oer 1969	From Janu to Decemi	
					Received	Disposed	Received	Disposed of	Received	Disposed of	Received	Disposed of
-				_	2	3	4	5	6	7	8	9
Andhra		-	_	BK	42,949	43,340	38,875	39,508	39,712	39,940	39,449	38,614
Assam		-	1/2		18,118	20,230	17,260	17,485	15,839	16,291	17,020	16,694
Bihar .	-	1			33,362	34,586	30,014	29,731	30,775	31,055	31,341	31,386
Delhi .		1	87		46,389	45,142	46,784	45,224	42,398	44,195	48,045	48,464
Gujarat	85	**	100	1	33,373	33,023	37,471	37,320	30,073	30,666	30,113	29,997
J&K	10				2,785	2,827	2,986	2,992	2,871	2,883	2,918	2,981
Kerala	- 1			de	16,691		17,385	17,302	16,430	16,419	16,847	16,704
Madhya	David	ach.	13	- 43	34-47			34,03	8 30,469	32,23	6 32,978	32,950
		Carr	- 7		+ 12.68			1,11,575	95,960	97,572	91,510	91,336
Maharas	414				25.746			27,046	26,484	26,683	26,794	26,806
Mysore			-	25	. 11,434			11,053	10,331	10,517	11,097	10,94

1				2	3	4	5.	6	7	8	9
Punjab .		to	18	42,546	40,391	53,497	53,193	44,937	47,049	39,376	
Rajasthan .	7	ts		24,232	24,350	35,850	25,820	21,752	22,548	20,241	39,626
Tamil Nadu	7	*	12	54,508	54,780	57,091	56,996	54,003	54,205	49,629	49,523
Uttar Pradesb		1	-27	1,16,031	1,15,909	1,17,058	1,18,197	T,13,048	1,16,535	1,12,747	1,12,114
West Bengal	0	100	Ø.	90,046	96,227	90,204	89,981	83,137	85,420	83,623	83,650
TOTAL	-	100		7,05,668	7,18,527	7,18,391	7,17,461	6,58,219	6,74,934	6,53,728	6,52,210

.

At .

APPENDIX-IX(B)

STATISTICS OF TELEGRAPH COMPLAINTS

Year								otal No. of Tele- grams booked	Total No. of com- plaints received during the year	Percentage of com- plaints to total No. of telegrams booked.
1967-68			7	120				4,53,52,750	41,408	0.001
1968-69	- Hills			78	12		4	4,34,74,676	32,793	0-075
1969-70							-	4,27,84,711	28,200	0.066
				s	TATIST	rics c	or Tu	LEPHONE COMPLAI	NTS	
	car			S	TATIS	rics c	e Te	Total No. of Telephones	Total No. of com- plaints received dur- ing the year	Percentage of complaints to total number of telephones.
	car			S	TATIS	rics c	TE TE	Total No. of	Total No. of com- plaints received dur-	plaints to total num
Ye	car			S	TATIS	ries c	or Tu	Total No. of Telephones	Total No. of com- plaints received dur- ing the year	plaints to total num ber of telephones.

102

APPENDIX X

STATEMENT SHOWING CIRCLE WISE INFORMATION REGARDING PROGRESS MADE IN PROVISION OF ACCOMMODATION IN P.O. AND R.M.S. BUILDINGS.

Name	ofelre	le						Nu	mber of d	lepartmental	buildings	extended.		
							During II five year Plan	During III Five Year Plan	1966-67	1967-68	1968-69		1970-71 upto 31-12-70	
1							2	3	4	5	6	7	8	
Andhra				115				1000	-		THE RES	-	-	
Assam			- 0.0	-		*	23	22	-	4	-	3+5	1	-
Bihar ,		*55			-	+	5	13	4	30	11	2+1	3	03
Delhi .	7	*88	*	+			IO	15	1	3	1	Time !	_	
	*	3.4		40	34	90	1	2	_	1	_	-		
Gujarat	20	34	9	*	1	-	2-	8	723	2		- T- C	700	
J&K	**	110	4		100	4	_	-8			1	3-	3	
Kerala					000				2		1	-	1	
M.P.			-	***		+	_	12	3	6	16	20 II	16	
Maharash						+	6	21	5	10	11	3-	_	
	LIB		4	*			22	29	8	2	9	6		
Mysore		(3)	×	-	1	2	_	17	10	6			8	
										1000	3	3+1	2	

							178	220	53	97	104	70+25	57
West Henga			12	-		100	9	12	3	7	7	-	1
4000		0.		10			38	23	2	14	21	3-	3
Tamil Nad	u	. 3		*	4	+	30	15	3	6	6.	132	10
Rajasthan				4	8		8	7	3	2	4	-1	2
Punjab	-		4	400	34	*	21	24	8	2	12	5 4	8
rissa.	-		4		14		5	12	1	2	I	-1	-

APPENDIX XI

STATEMENT SHOWING CIRCLEWISE INFORMATION REGARDING PROGRESS MADE IN PROVISION OF ACCOMMODATION IN POST OFFICES AND RMS BUILDINGS.

Name of th	se cir	refe					1	Number of	departme	ental buildi	ings constr	tacted	
	00.00						During II Five Year Plan	During III five Year Plan	1966-67	1967-68	1968-69	1969-70	1970-71 upto 31-12-70
1							2	3	4	5	6	7	8
Andhra	+	+	14			24	11	14	4	6	3		
Assam	+	900	7.4	120			13	12				10+4	3
Bilar .			24				3			7	8	10+4	2
Delhi .								15	Y	5	5	2-	700
Gujarat		-03	5.3	*			.3	4		-	2	2+-	1
	+		38	10	-	*	1	11	4	3	1	1+	5
i&K	+	10	+	40			-	-	_		_	-	
Kerala	06	\$15	84	-		80	2	11	9		100		
M.P.		-	44				8	1		2007	2	5-	7
Maharaszor	0			-					1	- TS	1		100
			(+)		34	-	15	10	4	3	3	4+1	2
Mayore	*		*	*	+		2	9	3	4	10	7+3	7

100

Orissa			43	**		**	8	5	1	1	2	3+ -	2
	*	1			16		7	21	2	5	3	6+ -	7
	-	*			*	+	8	12	2	4	8		5
		*	4	-	*	+0		8	2	5	4	3	4
Tamil Nad	u			- 2		*	30	0.00	1	4	2	4+ 3	8
U.P.			37.	+			33	14			13		11
West Benga	1		14	+			4	23	14	6	13		
							150	170	48	53	66	57+ 15	64

APPENDIX XII

STATEMENT SHOWING CIRCLEWISE INFORMATION REGARDING PROGRESS MADE IN PROVISION OF ACCOMMODATION IN POST OFFICES AND RMS BUILDINGS

Name of c	incle							Number	of departs	mental bui	ldings reco	onstructed	
							During II Five Year Plan	During III Five Year Plan	1966-69	1967-68	1968-69	1969-70	1970-71 upto 1-12-70
1							2	3	4	5	6	7	
Andhra	*												
Assam		*	1.00	08	90	53	11	6	.1	L	-	- 1	
			+	2.0	*		4	- 4	- 1	_	4	4 -	- 07
Bihar .	7	(8)	+1	30	+	(0)	10	. 8	1	3			1
Delhi .	3	(40	-61	1	93	100	E	-	-				-43
Gujarat	-	7	+0	114	-		100	3	3	1	100		-
J&K					-	- 4	-		3		82.5		-
Kerala									-	_	1.50		-
	3	+	*	0.0		- 60	-	3	-		1	1.1	-
M.P.	7	+	+11				3	1	-	1	_	2	-1
Maharasht	FH	7	*11	594	(4)	F.	5	22	19	1	-	11	
Mysore		+	-	14		-	-	Y	1		100	1-1	
								1		1	177		-

						1	93	47	9	13	7	21+3	11
West Beng	al		Ĩ.		*		4	11		-			-
U.P.		1			*	4.	16	6	100	1	1	7-	5
Tamil Nad	u.		+	174	4	+.			-29	2	3	3	-
	-			+			22		100	2	-	2	2
W - 200 CO							2	- 1	-	-	-		COSE
Punjab			-		1940	36	9 .	-		-	-	- 1	100
Orissa				*	3000		3	1	1.		-	1-	

APPENDIX XIII

Statement showing circlewise (Figures) Information on the progress made in the provsion of accommodation in Post Oppious and R M S office buildings

Name of a	irele					Number of	f cases in w	hich space provided	for staff are in P.O. at	enities i.e. c	anteens etc. Buildings,	have been
272.0123	ara cac					During II Five Year Plan	During III Five Year Plan	1966-61	1967-68	1968-69	1969-70	1970-71 upto 31-12-70
1						1	3		5	6	7	8
Andhra			,	. +	100	22	29	5	4	4		12
Assam				+	+	7	12	8	55	13	1 -	1
Alhar					+	19	4	4	20	10	3	
Delhi						96	3	-		_	2	3
Jujarat					4.	12	12	-		. 1	2	1
& K		17			+0	_		_	_	_	1 -	
Ceralii							26	4	8	12	12 6	
d, P.						10	23	3	4	10		6
Jaharash	rs					69	27	2	3	6	- 3	8
Mysore						6	28	6	2	4	5 4	6

Orissa .				240	200	6	13	3	2	-	3-	- =
						16	22	-	4	7	5 2	6
			100			13	14	4	4	6	- 13	=
Rajasthan			100		20	72	67	3	5	10	74	4
Tamil Nadu							19	-6	8	- 5	1	-
U.P.		4	-47	79	+		- 3		5	3	2-1	1
West Bengal			**	74	*	20	6	-				
					7	420	348	48	134	gt	44+29	54

APPENDIX

STATEMENT FOR THE PERIOD 1-4-1970

Name of circle	Total No. of departmental P.Os. on 31-12-1970 Partmental Buildings on 31-12-70.
	H. Os. S.Os. B.Os. Total H.Os. S.Os. B.Os. Total

1			2	3	4	5	6	7	*	9
Andhra ,		-	41	1707	100	1748	32	155	14.7	187
Assam _			3 8	587	- 14	609	17	121	374	138
Bihar .	13	+	3.1	1171	- 2	1204	23	192	2	217
Delhi	-	+	:4	229	30	233	-44	25		29
Gujarat .		*	22	969	1	992	13	38	1976	51
J.& K	14	+	4	159	1	164	144	11	14	11
Kerala.	14	*	23	980		1003	14	93	-	107
M. P	(*	+	30	850	I	881	17	120	200	137
Maharashtra		+1	35	1400	3	1438	34	178	7	219
Mysore .	18		32	1208		1240	23	102	34	125
Orissa .	+	+1	17	624	I	642	11	44	45	55
Punjab .	+		28	1096	7	1131	24	124	40	148
Rajasthan	*		25	849	100	874	13	40		53
Tamil Nadu	+		44	1865	**	1909	27	96		123
U.P.			53	1960	1	2014	50	183	77	233
West Bengal	×	-	25	1096	8	1129	22	122	5	149
FOTAL .	**	134	432 1	6750	29	7211	324	1644	14	1982

XIV

to 31-12-1970.

Total N RMS Offi rest hou	ces and	Total No RMS Off Rest h departs build	nouses mental	ings exten-	Build- ings cons- ructed	Build- ings recon- structed	ings where	pro-
Offices	Rest house	Offices	Rest houses				ties pro- vided	
10	n	12	13	14	15	16	17	18
53	18	13	τ	1	3.	4.4	12	8
16	9	2	1	30	2	1	-1	2
41	44	2	1	1049	99			1.5
27		- 8	- 1	193	1	33	3	2
14	31	73	2	- 7		-	1	12
		- 41	140		**	-		4.4
12	9		- 10	16		1	fri	28
26	- 14		1	(EE	**		×	13
60	15		2	- 8	2		-6	12
17	3		44	. 2	7		6	23
19	10							(6
	1			. 8	1	7	6	11
25	11			. 2		5	. 44	13
40				4 16		4	2 4	16
38			*	2 3	7	8	. 17	14
76 23							5 1	20.
481			-	sy 5	7	6.4	11 5	201



REPORT 1970 - 71

(ACTIVITIES)


INDIAN POSTS & TELEGRAPHS



GOVERNMENT OF INDIA

POSTS AND TELEGRAPHS BOARD

NEW DELHI



CONTENTS

INTRO	DUCTORY							PAGE
I. 2.	Organisation of the Departs Administrative Units .					+0	2/2	1
		+			1	- *		3
3-	Setting up of a Medical Ce							4
4-	Formation of a new P. & T and Telephone District	nt of	All Care	cie Ni	N. V. II		Iras	- 4
5-	Creation of a cell regarding							4
5000	and Scheduled Tribes		+			*	astea.	4
6.	Efficiency Bureau .		+3			1	34	5
7-	Civil Defence .	*	415	-	1		18	5
FINAN	CEAL REVIEW							
1.	The state of the s	e De	partm	ent s	and us	tilisatio	n of	
	surplus .	4		*		-		6
2,	Budget Estimates 1971-72		50	31	90			6
3-	Capital Outlay .	9	+	1		(0)		7
4-	Renewals Reserve Fund					119.5		7
5.	Capital Reserve Fund .	+	100	00	+		4	8
6,	Revenue Reserve Fund			34	+		100	9
7.	Integration of Accounting F	roce	dure		+ 1	-	560	9
GENER	AL							
I.	Traffic Statistics .							
2.	Staff	0						10
3.	Central P. & T. Advisory C		sī.	9.4	1		0.40	10
4-	O. & M. Activities .							11
5.	Work Study Unit .							11
6.	Welfare Activities .							12
7.	Staff Relations .				-	8		16
8.	Public Relations							20
9.	Vigilance Organisation.				100			22
30.	Propagation of Hindi .				2/	*		22
11.	Date Was							100
12.	Broadcast Receiver Licens				-			22
13.	Complaints Organisation					8		23
14.	Building				-		1	24
	TO AND DON'T COME AND A STATE OF THE PARTY O		-	-			- 10	2.6

			PAGE
0	STAL		
	I.	International Postal Relations	27
	2.	Foreign Airmail Letters	27
	3-	Foreign Air Parcels	28-
	4.	Foreign Letter Mail Account	28
	5.	Postal Life Insurance	29
	6.	Savings Bank	30
	7.	Enhanced Rate of Interest on 12 Year National Plan Savings Certificates retained beyond the date of maturity.	31
	8.	Increased rate of interest on 12-Year National Defence	31
		Certificates .	20
	9-	Increase in the rate of commission payable to authorised Agents for the sale of Savings Certificates	32
	10.	Vesting of power with E. D. Branch Postmasters to do Savings Certificates work independently	32
	11.	Enhanced rate of interest at 4.75 per cent per annumn on to-Year Defence Deposit Certificates introduced on	
		10-Year Defence Deposit Certificates infroduced on	32
	12.	Increase rate of interest on 7-Year N. S. Cs. (IV Issue) .	32
	13-	Revision of Tariffs (Postal)	33
	14.	Amendment of the Indian Post Office Act, 1898 .	33
	15.	Postal concessions to troops serving in Jammu and Kash-	
	-	mir	33
	16.	M. O. 51	33
	17.	Provision of Letter Boxes for Local Letters	
	18.	Delegation of powers to Senior Superintendents of Post Offices with regard to grant of Ex-gratia Compensation	39
	19.	Increase in the limit of payment of telegraphic Money Orders	34
	20.	Delegation of financial powers to Heads of Circles .	34
	21.	Night Post Offices	35
	22,	Concession to National Defence Fund, Prime Minister's National Fund etc.	35
	23-	Law Commission's report on the Indian Post Office Act 1898	35
	24-	Replacement of Runner's Lines by more expeditious mode of conveyance	35
	25.	Introduction of speedier and chesper routeing to Foreign	
	1-5%	countries	36
	26.	Stitching of Uniforms	36
	27.	Formation of Extra Departmental Committee	36
	28.	Commemorative Stamps , , , , ,	38
	29.	Postal Research Centre	41

							PAGE
30.	Expansion of Post Offices	+11	14	40		4	43
31.	Delivery and collection of mails			*		30	43
32-	Training facilities			+::		7	44
-	OMMUNICATIONS						
HEAD							22
I.	Departmental Telegraph Services		1	*	1	13	45
2,	Teleprinters	*	+			*	45
3-	Special Telegraph facilities	3		+	-	-	45
4-	Telegraph circuits on lease	2	3	-	*	18	45
5-	Teleprinter Exchanges (Telex)		-	+	+11		45
6.	International Telex Service	15	55	1	7.0	27	46
7-	V. F. T. Systems	*	-		*1	*	48
8.	Telegraph Offices	1	66	4		14	48
9.	Local Telephones		98	+	200	5.8	48
10.	Waiting List + +	-	30	7	*//	14	48
II.	Exchange capacity	7.1			-	10	49
12.	Crossbar Exchanges	*	0		+11	()	39
13.	The state of the s		1	1	\$3	+	50
	(a) Manual	140	23	(8)	50	3.5	50
	(b) Subscriber Trunk Dialling	+	4	4		194	50
	(c) Trunk Automatic Exchanges (d) Special Service	10				9	50
	(d) Special Service		+	+	*	33	52
	(e) Trunk Traffic	7.		S	40	6	52
14.	Development Schemes and achie	vemi	ents	- 19	12		52
	(i) Coaxial Cable Schemes			-	+	î	52
	(ii) Microwave Radio Rday Sys	tems		-	1	4	53
	(iii) Indo-Ceylon UHF Link		160	-	+	50	57
	(iv) Railway Electrification		-	14	10		57
	(v) Open Wire Carrier System					1/1	58
	(et) Long Distance Public Call C			14			58
				-	14		50
15	and the second of the second of the second of	ie.	T			3	60
16	The state of the s	ation					61
17	The second second second second second	the F	& T	Bos	rd	- 38	62
18	- Tr - M. Landson Colombia				7	200	64
19	the state of the s	es.					65
20					- 8	22.1	65
21	and the state of t						67
22	many a war and the format				1	100	67
23	Wireless Installations				1700	1200	0.77

		PAGE
24. Tele	communication Training Centres	71
25. Tele	communication Research Centre (T. R. C.)	73
26. Revi	ision of Tariffs	84
APPENDICES		
I.	List of stations where new Telephone Exchange have been opened during the year 1970-71 upto 31-12-70;	85
II(A)	Main Automatic Exchanges Installations com-	
******	pleted from 1-4-70 to 31-12-70	91
III(A).	List of important buildings completed between 1-4-70 to 15-12-70	02
III(B).	List of Auto Telephone Exchange building	94
*******	completed during 19970-71	94
IV.	Training capacty of Training Centres	95
V.	Number of Trainees trained during 1970-71 in initial courses	96A
VL	Particulars of Refresher Courses	96
VIL	Number of Trainees trained during 1970-71 in refresher courses	97
VIII.	Expansion Plans for Training Centres	48
IX-(A).	Comparative statement showing the number	100
STATE OF THE STATE	of postal complaints	99
IX(B),	Statistics of Telegraph Complaints .	101
X.	Statement showing circle wise information regard- ing progress made in provision of accommodation	
WY	in Post Offices and R. M. S. Buildings	102
XI.	Statement showing circle wise information re- garding progress made in provision of accommo- dation in Post Offices and R. M. S. Buildings	104
XII.	Statement showing circle wise information regard- ing progress made in provision of accommodation in n Post Offices and R. M. S. Buildings	106
XIII.		100
AIIL	Statement showing circle wise (figures) informa- tion on the progress made in the provision of acco- modation in Post Offices and R. M. S. Buildings	той
XIV.	Departmental Post Offices and R. M. S. Offices	
	in Departmental Buildings 1	IIC

INTRODUCTORY

1. Organisation of the Department,-The Posts and Telegraphs Department comes under the administrative control of the Government of India in the Department of Communications of the Ministry of Information, Broadcasting and Communications. The Secretary of the Department of Communication is holding charge of the office of the Director-General, Posts and Telegraphs, and is also the Chairman of Posts and Telegraphs Board. The P. & T. Board and Director-General, Posts and Telegraphs, between them, exercise all the powers of the Department of Communications in administrative matters. The P. & T. Board is responsible for the development maintenance and expansion of Postal, Telegraph, Telephone and Wireless Communications throughout the country. In addition to the work relating to wireless licences it discharges certain agency functions in respect of the Government Savings Bank, National Savings Certificates, Postal Life Insurance Policies and collection of customs duty on Postal articles on behalf of other departments of the Government of India,

The P. & T. Board was reconstituted with effect from the 1st May, 1966 and since 1st August, 1967 the P. & T. Finance functions have been fully integrated with the P. & T. Department on the pattern of the Railway Board.

The Board now consists of the following:-

- 1. Chairman (Director-General).
- 2. Senior Member (Finance).
- 3. Senior Member (Posts).
- 4. Senior Member (Telecommunications Operations).
- 5. Member (Banking and Insurance).

- 6. Member (Telecommunications Development); and
- 7. Member (Administration).

The Sr. Member (Finance), Sr. Member (Posts), and Sr. Member (Telecommunications Operations) are ex-officio Additional Secretaries to the Government of India in the Department of Communications, (P. & T. Board). Sr. Member (Finance), continues, in addition, to function as Additional Secretary to the Government of India in the Ministry of Finance (Department of Expenditure). The other three Members, namely Member (Banking and Insurance), Member (Telecommunication Development) and Member (Administration) are ex-officio Joint Secretaries to Government in the Department of Communications (Posts and Telegraphs Board).

The Sr. Member (Finance) controls the Finance and Accounts Service and is incharge of the Financial Advice, Accounts and Budget cells of the Board and of the new financial service units namely the Statistics and Costing Cells and the Efficiency Bureau. He is also responsible for the billing and collection of telephone revenue. The Senior Member (Posts) is incharge of all matters relating to the Postal and R.M.S. branches including Foreign Post, Mail Motor Services etc. He is responsible for operational matters, rates and tariffs as well as all staff and establishment matters and planning pertaining to the Postal and R.M.S., branches. The Sr. Member (Telecommunications Operations) is incharge of matters relating to traffic rates and tariffs, maintenance of telecommunication assets and all staff and establishment matters pertaining to the telecommunication branch. The Member (Banking and Insurance) is incharge of agency functions of the Department such as Savines Bank, Savings, Certificates, Postal Life Insurance and Broadcast receiver licences. The Member (Telecommunications Development) is incharge of Planning and Development on the Telecommunications side and the P. & T. Civil Wing. The Member (Administration) is incharge of general service matters like disciplinary cases; O. & M., publicity, petitions, welfare and staff and establishment matters of the Directorate.

The constitution of the P. & T. Board provides for the setting up of Sub-Boards to deal with matters concerning only one particular Branch with a view to expedition of work. The decisions taken in such Sub-Boards are, however, to be reported to the P. & T. Board for information. Three such Sub-Boards have been constituted so far:—

- 1. Postal Sub-Board for the Postal Branch,
- Telecommunication Sub-Board for the Telecommunications Branch, and
- Workshops Sub-Board for the P. & T. Workshops Organisation.
- 2. Administrative Units.-For administrative convenience the activities of the Department have been divided into a number of territorial and functional units. The major units are in the charge of officers in the Senior Administrative Grade while the minor units are under officers of the Junior Administrative Grade. There are at present 15 territorial units called P. & T. Circles, viz., Andhra Pradesh, Assam, Bihar, Gujarat, Jammu and Kashmir, Kerala, Madhya Pradesh, Tamil Nadu, Maharashtra, Mysore, Orissa, Punjab, Rajasthan, Uttar Pradesh and West Bengal. Functional units consists of one postal unit at Delhi and nine Telephone Districts one each at Bombay, Calcutta, Delhi, Madras, Hyderabad, Bangalore, Ahmedabad, Poona and Kanpur in addition to units for specific purposes viz., Additional Chief Engineer, Posts and Telegraphs, Jabalpur, Director Telecommunications Training Centre, Jabalpur, Regional Directors Telecommunications Bombay, Madras, Calcutta and New Delhi, General Managers, Projects, P. & T. Calcutta and Madras, General Manager, Telecommunication Factories, Calcutta, Chief Controller of Telegraph Stores, Calcutta, Deputy Director of Postal Life Insurance, Calcutta, P. & T. Training Centre, Saharanpur, Postal Training Centres, Baroda, Mysore, and Darbhanga and four P. & T. Civil Circles, two at Delhi and one at Calcutta and one at Bombay.

- 3. Setting up of a Medical Cell in the P. & T. Directorate.—
 It has been decided to set up a Medical Cell in the P. & T. Directorate under the charge of a senior medical officer for bringing about improvement in the working of the P. & T. Dispensaries, coordinating the activities connected with the medical facilities, strengthening and expanding of medical organisation of the Department, etc., etc. A post of Director (Medical) in the scale of Rs. 1,300/1,800 plus Non-Practising Allowance of Rs. 600 p.m., and other usual allowances has accordingly been sanctioned on 3rd November, 1970.
- 4. Formation of a new P. & T. Civil Circle No. V at Madras and Telephone District at Kanpur.—A new P. & T. civil circle No. V under the charge of a Superintending Engineer has been sanctioned on 26th June, 1970, with headquarters at Madras, to handle the building work of Southern region. The civil Division at Madras, Trivandrum, Bangalore and Hyderabad and a new planning Division have been placed under the control of this civil circle.

A new Telephone District under the charge of a District Manager has been sanctioned on 30th September, 1970 by upgrading the Kanpur Phones Engineering Division. The jurisdiction of the newly formed Kanpur Telephone District extends over the entire Kanpur Telephone system.

5. Creation of a Cell Regarding Reservation for Scheduled Castes and Scheduled Tribes in Services.—A Cell under the control of Director (Staff) P. & T. Directorate who is also the Liaison Officer for work relating to representation of Scheduled Castes and Scheduled Tribes in services/posts for the P. & T. Department was created in the Directorate towards the end of April, 1970. The functions of the Cell are to ensure compliance of the orders of reservation issue from time to time by Government in favour of Scheduled Castes and Scheduled Tribes, prompt disposal of the grievances of the employees of these classes and scrutinise and consolidate the statistical data received from offices subordinate to the Directorate.

- Efficiency Bureau,—The Efficiency Bureau submitted two reports:—
 - (i) A study on supply of spare parts for telephone exchanges.
 - (ii) A study on Telecommunication Stores.

These reports were considered by the P. & T. Board. The report on Spare Parts has been accepted with some amendments and necessary further action is being taken in the Directorate.

The report on the Telecommunication Stores is under consideration.

A further report on 'Analysis of expenditure on overtime allowance and measures for controlling it' will be submitted shortly.

7. Civil Defence.—Full advantage continues to be taken of the facilities provided for training in various aspects of Civil Defence at the National Civil Defence College, Nagpur. During the year twenty six officials were deputed for training. Other appropriate measures were also being taken in accordance with the instructions of the Ministry of Home Affairs in regard to Civil Defence.

FINANCIAL REVIEW

Commercial character of the Department and utilisation of surplus.-The accounts of the Posts and Telegraphs Department are maintained on a commercial basis. According to the revised convention between the Department and the General Revenues effective from 1st April, 1970, the Department pays dividend to the General Revenues at the rate of 4.75 per cent on the net Capital advanced upto 1963-64, reduced by its share of accumulated surplus as on 31st March, 1960 and further reduced by the balance in the Renewals Reserve Fund till the end of 1963-64. On the additional Capital Outlay after 31st March, 1964 (including mean Capital Outlay during the year on account) reduced by the net accretion to the Renewals Reserve Fund from 1st April, 1964 to 31st March, 1970 and thereafter by the balance at the end of the relevant year in the P. & T. Capital Reserve Fund, the dividend is payable at the rate of 6.75 per cent. The latter rate of dividend will be kept 0.75 per cent above the railway rate of dividend from time to time

2. Budget Estimates 1971-72.

(In crores of Rupees)

Item		B.E. 70-71	P.E. 70-71	B.E. 71-72
Revenue Receipts		256.82	360.93	285.12
Working Expenses (Net)		229.88	239.13	260.09
Net Receipts	1	26.94	21,80	25.03
Dividend to General Revenues	+	14.80	13.87	15.42
Surplus	-	12.14	7-93	9,61
Appropriation to Revenue Reserve Fund		10.98	7.93	3 61
Appropriation to Capital Reserve Fund		1.16	++	6,00

Two loans amounting to Rs. 19.61 crores and Rs. 7.71 crores were taken from the General Revenues in the years 1967-68 and 1968-69 respectively. Each of these loans is repayable in three equal annual instalments. However, during

the year 1969-70, the second instalment of the loan taken in-1967-68 and the first and the second instalments of the loan taken in 1968-69 were re-paid to the General Revenues. A sum of Rs. 9.59 crores is due to be paid to the General Revenues during 1970-71 in respect of the last instalment of the loans taken in 1967-68 (Rs. 6.89 crores) and that in 1968-69 (Rs. 2.70 crores). The amount available for repayment of this loan liability is anticipated to be Rs. 7.93 crores resulting in a shortfall of Rs. 1.66 crores. After meeting this shortfall, partially from the balance of Rs. 0.65 crores in the P. & T. Revenue Reserve Fund, the balance of Rs. 1.01 crores will have to be covered by taking another loan from the General Revenues during 1970-71. A sum of Rs. 0.39 erores will be required during the year 1971-72 to repay the first instalment of the loan taken in 1970-71. Including the anticipated loss of Rs. 4.49 crores in the payment of dividend due for the year, a loan of Rs. 4.88 erores will be required from the General Revenues during 1971-72.

The financial position having improved at the Final Grant Stage, no loan was taken during 1970-71. Consequently no provision has been made in BE 1971-72 towards repayment of loan. The regular Budget BE 1971-72, however, assumes a surplus of Rs. 9.61 crores after meeting the due dividend for the year.

- 3. Capital Outlay.—On the first April, 1970, the total Capital Outlay of the Department stood at Rs. 430.60 crores. At the end of the current year and ensuing year, it is expected to be at Rs. 492 crores and Rs. 581 crores respectively.
- 4. Renewals Reserve Fund.—This fund is designed to meet the cost of rehabilitation of wasting assets and transfer of the cost of assets sold or abandoned without being replaced. Annual contribution to the fund is charged to Working Expenses on the basis of a formula which takes into account lives of assets and the likely increases in replacement values. With effect from 1967-68, no interest accrues on the balance in the Fund. The contributions, include, in addition to the amount calculated according to the above formula, the amount

of interest which the balance in the Fund would have earned at the rate of 3.75 per cent. The Fund closed with a balance of Rs. 118.77 crores on 31st March, 1970.

The Fund has been closed at the end of 1969-70 and the balance at its credit on 31st March, 1970 has been netted against the dividend bearing capital Outlay. Depreciation calculated on the historical cost of assets, will be charged to expenditure and transfered annually to meet a part of Capital expenditure of the year. Supplementary provision will also be made towards the inflationary element of the cost of replacement of assets. This will be funded initially in the P & T. Capital Reserve Fund and will be utilised for meeting the Capital expenditure.

5. Capital Reserve Fund,-This Fund has been created with effect from 1st April, 1968 with a balance of Rs. 2.20 crores by transfer of balances at credit of the Telephone Development Fund (Rs. 1.34 crores) and Posts and Telegraphs Development Fund (Rs. 0.86 crores) on closure of those Funds with effect from 31st March, 1968. Contribution to the Fund is made out of the surplus of the year. With effect from the year 1970-71, provision for supplementary depreciation towards inflationary element is also to be credited to this fund. No contributions were made to the Fund during the vears 1968-69 and 1969-70. A sum of Rs. 1.20 crores was withdrawn from the Fund during the year 1969-70. The Fund closed with a balance of Rs. 1.17 crores. With effect from 1st April, 1970, no interest accrues on the balance in the the Fund. Sums of Rs. 4.23 crores and Rs. 3.89 crores being the anticipated. Supplementary Depreciation provisions for inflationary element in the renewals and replacement of assets are expected to be transferred to the Fund during the years 1970-71 and 1971-72 respectively. A sum of Rs. 6 crores will also be appropriated to the Fund during 197-72 out of the surplus of year. (Rs. 4.23 crores and 3.69 crores) will be withdrawn from the Fund during 1970-71 and 1971-72 respectively. The estimated balance in the Fund at the end of the years 1970-71 and 1971-72 will be Rs. 1.17 crores and Rs. 7.36 crores respectively.

6. Revenue Reserve Fund.—This fund was introduced in 1960-61. The object was to meet out of the balance in the Fund, any shortfall in payment of dividend to General Revenues in case the net surplus of the Department in any year is not sufficient to meet the liability. Contributions to the Fund are to be made out of the surplus of the year. Interest on the balances of the Fund is also credited to it.

During 1969-70, a sum of Rs, 13.38 crores was contributed to the Fund. After withdrawing Rs, 12.77 crores towards repayment of instalments of loans together with interest thereon to the General Revenues, the Fund closed with a balance of Rs. 0.65 crores (including interest accrued thereon). Loans amounting to Rs, 1.01 crores and Rs. 4.88 crores will be advanced to the Fund by the General Revenues during the year 1970-71 and 1971-72 respectively as mentioned in para 2 above. In RE 1970-71 a loan of Rs. 1.01 crores was proposed to be taken from the General Revenues. The financial position having improved at the final Grant Stage, no loan was taken during that year. Instead, a sum of Rs. 2.65 crores was anticipated to be appropriated to the Fund. During 1971-72, a sum of Rs. 3.61 crores is anticipated to be appropriated to the Fund.

7. Intregation of Accounting Procedures.—(i) With the take over of Telecommunication accounting work in respect of the remaining units, the phased programme of taking over of the accounting work of the Telecommunication Branch from the Audit Department and integration of the same with the P. & T. Department has been completed during the year. Hereafter final accounts for the Telecommunication Branch will be consolidated in the P. & T. Department instead of in the office of the Accountant General, Posts and Telegraphs.

(ii) Based on the Finance and Revenue accounts prepared by the Accountant General Posts and Telegraphs, the P & T. Department compiled on the normal commercial pattern, a profit and loss account and a Balance Sheet in respect of Telecommunication Branch for the year 1968-69 which have been audited by the Accountant General Posts and Tele-

graphs.

GENERAL

Traffic Statistics

		1948-49	1969-70 Actuals	1970-71 Estimated
L	Postal Articles (excluding Mon Orders) (Millions).	2,264	6,176.4	6,523.4
2,	Registered Article (Millions)	75.8	181.1	187.6
3-	Money Orders Do.	44.9	94.8	96.6
4.	Savings Bank Transaction (Mil)	lions) 9.09	76.1	85.4
5.	Telegrams D	No. 27.1	49-3	50.3
6. 7-	A COLUMN TO THE WAY AND A COLUMN TO THE COLU	00, 4-4	78,3 40.4	86.9 53.3
K.	Value of Money Orders issued (In Crores of Rupees)	150	591.5	611.3
0.	Telephones (Thousands)	170	1,217	1,319

- Staff.—The total staff (including Audit and Accounts employed in the Posts and Telegraphs Department on the 31st March, 1970 was 567.134 (including 189,701 Extra-Departmental Agents and 3,721 Gazetted Officers.)
- Central P. & T. Advisory Council.—The Heads of Circles' Conference was held in New Delhi from the 4th to 7th April, 1970.

The Eighth Meeting of the Central P. & T. Advisory Council was held on the 19th December, 1970 at Vigyan Bhavan New Delhi. A number of items were discussed and the recommendations of the Council obtained,

The Regional P. & T. Advisory Committees continued tofunction satisfactorily during the year, O. & M. Activities,—Importance continued to be attached to organisational methods. Work studies and methods of improvement of procedures continued to receive attention.

The Suggestion Scheme under which officials at all levels in the Department are encouraged to send in useful suggestions for consideration became more popular. As against 269 suggestions received during 1969, as many as 740 were received and considered in 1970. Cash awards amounting to Rs. 2,850 were made in respect of 31 suggestions which were found acceptable.

The Inspection Organisation was also quite active during the year. The Circle Offices at Lucknow, Trivandrum, Ahmedabad and Jaipur and the Telephone Districts at Delhi and Madras were inspected by this Organisation during the year. Officers of the Inspection Organisation also inspected 8 Divisional Offices and visited 60 field offices during the year.

5. Work Study Unit.—An Internal Work Study Unit was set up in 1967-68 in the P. & T. Department to undertake detailed studies of work done in various branches of Department with a view to evolve standards for staff for various items of work handled. The Unit was also required to conduct method study in respect of the above said items for simplification of methods and procedures of work, elimination of waste and enhancement of efficiency.

The programme for work study is approved and priorities fixed by the P. & T. Board. Earlier, in the year 1969-70, work studies on 12 assignments were completed. During the year 1970-71, 8 studies have already been completed and about six more studies are likely to be completed by March, 1971. Some of the reports have been accepted by the P. & T. Board, while some are under examination at various stages. The recommendations of the WS Unit are likely to result in rationalization of working procedures and in appreciable recurring annual savings to the Department too in some of the studies completed,

The Internal work study unit has also been providing necessary clarifications to the S.I.U. of the Ministry of Finance with regard to finalisation of their proposed standards in respect of studies concerning the P. & T. Department undertaken by them. As a result thereof, standards for sanction of Supervisory (Gazetted and non-Gazetted Staff in Circle Offices have since been finally approved by the P. & T. Board. The standards in respect of Postal Divisions, Clerical and Supervisory Staff, bifurcation/creation of divisions etc., have also been finalised.

6. Welfare Activities

P, & T. Welfare Advisory Board.—The Board held two meetings—one in January and the other in July, 1970.

Central P. & T. Welfare Fund Committee.—The Committee met twice during the year in January and in July 1970. The grant-in-aid to the Welfare Fund remained at Rs. 14 lakhs during the year.

During the year the ad hoc committee set up to consider hard cases for the grant of financial assistance from the Welfare Fund in relaxation of the existing rules approved financial assistance in 21 deserving cases involving a sum of Rs. 6,569.00.

Ministers' Benevolent Fund (P. & T)—The Ministers' Benevolent Fund has been functioning since August, 1966. It is based on the basis of self help as it is financed out of the contributions/subscriptions made by its members. The membership of the Fund is open to all wholetime (regular) P. & T. employees. The members of the Fund or their dependents only are entitled to get the benefits of the Fund. The present number of members of the Fund is 6,622 out of which 4,561 were enrolled during 1970-71.

Scholarships for Technical Education,—As in the previous years 350 scholarships (including 50 for diploma courses) were granted to dependents of P. & T. employees for technical education. 200 awards of Rs. 150 each for purchase of books were also given.

Co-operative Societies.—As a result of liberal financial assistance for furthering the cooperative movement, there has been further increase in the number of cooperative during the year, the number of cooperatives as on 30th June, 1970 was 444 as against 427 on 30th June, 1969. The break up is as under:—

Credit		8	4	¥1	-	183
Consumer	45	65	4	47	6	193
House building	545		4		-4	45
Others	8	3	1	#	24	23
						444

Dispensaries.—The number of sanctioned full time P. & T. dispensaries remained at 20 in 19 stations. It has been decided to open an additional dispensary at Hyderabad where there is one dispensary already functioning. The existing dispensary at Meerut is being taken over by the C.G.H.S.

T.B. Beds.—The reservation of T.B. beds in various sanatoria hospitals for the benefit of P. & T. employees and members of their families continued to be extended. The total number of reserved T.B. beds is at present 162.

Holiday Homes.—Holiday Homes for the P. & T. staff continued to function at seven places viz., Matheran, Mount Abu, Mussoorie, Pachmarhi, Puri, Raigir and Simla.

A Holiday Home for Nainital was sanctioned but it could not be opened owing the non-availability of a suitable building. However, efforts are being made to get a suitable building early. Further efforts are being made to open more Holiday Homes in other places particularly in the South where there is non at present. According to the decision of the National Council (JCM) it has been decided to permit Central Government employees of other Ministries/Departments to avail of the facility of the P. & T. Holiday Homes, subject to availability after meeting the requirements of the P. & T. staff. Other Welfare Institutions.—The number of other important welfare institutions as on the 30th June, 1970 was as under:—

Canteens:

Departmental		*		4	+:		617	
Cooperative						- 1	169	417
Others		7			100	-	187	
Tiffin Rooms	1	20			4		-	621
Recreation Club	s .	4	-					1,587
Dormitories	14	19		4	1	14	4	338
Rest Rooms/Reti	ring l	Rooms	3.7	4	1	144		384
R. M. S. Rest He	ouses			12	7	180		305
Staff Welfare Co	mmit	tees			1	18.	1	1,440

Family Planning.—Wide publicity was given to the Family Planning programme in collaboration with the State Governments. Instructions were issued to the Heads of Circles to extend all possible assistance in the observation of National Family Planning Fortnight from 14th September, to 27th September, 1970 by organising the display of family planning films, lectures on Family Planning in P. & T. staff colonies, exhibition of notices of programmes in all post offices, dispensaries etc., and by using special cancellation marks during the Fortnight.

The Depot Holders Scheme in Post Offices for distribution of contraceptives was extended for one year from March, 1970.

P. & T. Sports.—The P. & T. Sports Control Board is now affiliated with almost all the National Federations except Hockey and Football. Efforts are being made to seek affiliation with these two Sports Federations and it is hoped that in the near future the P. & T. Sports Control Board will be recognised by them as well.

During the year, All India P. & T. competitions were held and teams in different games were selected to represent the All India P. & T. team in major tournaments and National championship of India. The All India P. & T. Teams took part in the following competitions:—

- 1. XXVII National Aquatic Championship at Bangalore.
- 2. IX Open National Atheletic Meet at Gurdaspur.
- 3. IV Open National Volleyball Championship at Allahabad.
- XXXII National and Inter Association Table Tennis Championship of India at Calcutta.
- IX Junior National Weightlifting and Best Physique contest at Bangalore.
- XI National Wrestling Championship of Indian Style at New Delhi.
- 7. National Kabadi Championship at New Delhi.

The All India P. & T. teams did very well in National Championships of the Country. The P. & T. Board has since agreed to organise coaching camp, in all the games for a week before participation in the National Championships and it is hoped that the P. & T. Sports standard will improve considerably.

Like last year the P. & T. Sports Control Board drew up the sports calendar for the year 1970-71 and accordingly the All India Sports competitions were held at various Regional Headquarters as given below:—

Events	Venue	Month
T. Badminton Acquartics Acquartics Table Tennis Athetics, Cultural, Arts and Crafts Wrestling, weightlifting & Best Physique Football Hockey	U.P. Trivandrum M. P. Rajasthan Maharashtra West Bengal Orissa Andhra Delhi	June 1970 July 1970 August 1970 September 1970 October 1970 November 1970 December 1971 January 1971 February 1971

During these All India competitions, P. & T. officials who were qualified in different games were given the opportunity to act as officials, judges, Referees and Coaches. These officials also acted as Members of the selection committee and helped the Board in spotting out the new talent on the basis of their performance and select a team to represent the P. & T. Sports Control Board for participation in National Competitions.

Daily Allowance to local players.—The Board decided to pay Rs. 2 per head per day to the local participants during the course of the All India competition and this will be implemented from next year.

Staggering of Athletics and Cultural Meet.—The P. & T. Sports Control Board has also decided to stagger Athletics from Cultural Meet from the next Sports Calendar year.

7. Staff Relations,-The relations between the Administration and the Staff during the period under review generally remained cordial. The recognition of the National Federation of Posts and Telegraphs Employees and its affiliated Unions/ Associations, which was withdrawn in September, 1968 as a consequence of their participation in the illegal strike, was restorted in the month of February, 1970 as a result of an Andhra Pradesh High Court judgment. The present position is that there are two recognised Federations in the Department, namely the National Federation of P. & T. Employees and the Federation of National P. & T. Organisations. The number of Unions/Associations federated to the first Federation is 9 and that federated to the other Federation is 14. there 6 Unions/Associations which are not federated to any of the above two Federations. A list of the recognised Unions/Associations of non-gazetted, non-industrial employees in the P. & T. Department is given below:-

National Federation of P. & T. Employees and the Unions/ Associations federated with it:--

 All India Postal Employees Union Class III, Dada Ghosh Bhavan, 1-Patel Road, New Delhi-8.

- All India Postal Employees Union—Postmen and Class IV, Dada Ghosh Bhavan, 1-Patel Road, New Delhi-8.
- All India R.M.S. Employess Union Class III, P. & T. House, 9-Pusa Road, New Delhi-5.
- All India R.M.S. Employees Union, Mailguards and Class IV, Dada Ghosh Bhavan, 1-Patel Road, New Delhi-8.
- All India Telegraph Engineering Employees Union Class III, Dada Ghosh Road, 1-Patel Road, New Delhi-8.
- All India Telegraph Engineering Employees Union— Line Staff and Class IV, Dada Ghosh Bhavan, 1-Patel Road, New Delhi-8.
- All India Telegraph Traffic Employees Union Class III, P. & T. House, Pusa Road, New Delhi-5.
- All India Telegraph Traffic Employees Union Class IV, Dada Ghosh Bhavan, 1-Patel Road, New Delhi-8.
- All India (P. & T.) Administrative Offices Employees Association Class III and IV, P. & T. House, 9-Pusa Road, New Delhi-5.

Federation of National P. & T. Organisations and Unions/ Associations federated with it:—

- National Union of Postal Employees Class III, EPT-31, Dev Nagar, New Delhi-5.
- National Union of Extra-Departmental Agents, EPT-31, Dev Nagar, New Delhi-5.
- National Union of Postal Employees Postmen and Class IV, City Head Post Office, Bangalore-2.
- All India P. & T. Accountants Association, EPT-9, Dev Nagar, New Delhi-5.
- All India Telegraph Traffic Ministerial Employees Union, T-8, Atul Grove, New Delhi-1.

- National Union of R.M.S. Employees Class III, 1-Murghkhana, Muktinagar, Lucknow-1.
- National Union of Telegraph Engineering Employees Line-staff and Class IV, 32-A, Jamaluddin Hussain Street, Tiruchira/palli.
- National Union of Telegraph Traffic Employees Class IV, Quarter No. EPT-52, Sarojini Nagar, New Delhi-23.
- All India R.M.S. Asstt. Superintendents and Inspectors' Association, Quarter No. EPT-35, Dev Nagar, New Delhi-5.
- All India P. & T. (including R.M.S.) Administrative Offices Association, No. 5249, Atul Grove, New Delhi-1.
- National Union of Telegraph Engineering Employees Class III, T-8, Atul Grove, New Delhi-1.
- Telecommunication Engineering Supervisors' Association (India), 5080, Kasera Mohalla, Ambala Cantt.
- National Union of R.M.S. Employees Mailguards and Class IV, Office, 144, Scindia House, New Delhi-1.
- National Union of Telegraph Traffic Employees Class III, (except Ministrial Employees and Officials belonging to Telegraph Traffic Supervisors cadre). B-5, P. & T. Colony, Jaipur.

Non-federated Unions/Associations:-

- All India Postal Accountants Association, 25, R. N. Mookerji Road, Calcutta-1.
- All India Association of Inspectors and Assistant Superintendents of Post Offices, C/o Office of the Postmaster General, Maharashtra Circle, Bombay-30.
- All India Savings Bank Control Employees Union, C/o S.B.C.O. Parleshwar, H.P.O. Bombay-30.

- Telegraph Traffic Supervisors Associations, H. No. 5058, Gali No. 3, Sant Nagar, New Delhi-5.
- All India P. & T. Civil Wing Non-Gazetted Employees Union, C/o 27/WZ-231, Sri Nagar, Shakur Basti, Delhi-34,
- All India Association of Postal Supervisors (General Line) Sri Guruvayur Nilayan, 3-Fourteenth Cross Road, Bangalore-3.

Unions of Industrial Workers:-

- P. & T. Mazdoor Union, No. 177-B, Acharya Jagdish Bose Road, Sarmik Bhavan, Calcutta-14.
- P. & T. Industrial Workers Union, 7/C Gokhale Road, Calcutta-20.

Composite Union—Representing both Industrial and Non-Industrial Staff:—

 Telephone Workers Union (District and Workshops), Rattan House, Roback Street, Bombay-11. (Representing both Industrial and Non-Industrial Employees).

Associations of Gazetted Officers:-

- Telegraph Engineering Association, F-48, NDSE Part-1, New Delhi.
- Postal Officers Association, UD-6 (P. & T.), Dev Nagar, New Delhi.
- All India Association of Postmasters (Gazetted and H.S.G.) 15, Balmukund Makkar Road, Calcutta-7. (Representing both Gazetted and Non-Gazetted Officers).
- Telegraph Communication Engineers Association, Post Box No. 1466, Delhi-6.
- Telegraph Traffic Officers' Association, 5/209, W.E.A. Karol Bagh, New Delhi-5.
- P. & T. Accounts Officers' Association, C/o 5-B, Raja Bazar, New Delhi-1.

- P. & T. Workshops Engineers Association, C/o the Asstt. General Manager (D), Office of the General Manager, P. & T. Workshops, 3-A, Chowringhee Place, Calcutta-13.
- Telecommunication Engineering Officers' Association, T-39, Atul Grove, New Delhi-1.
- Indian Postal Service Association, Room No. 510, Dak-Tar Bhavan, New Delhi-1.

In order to discuss staff problems and other items of mutual interest, a system of meetings at various levels between the representatives of the staff and the Administration has been chalked out and is being followed in the Department. These meetings at the Directorate, Circle and Divisional levels are generally being held between the recognised Unions/Associations and the Administration regularly. A number of items are discussed during such meetings and solutions found for many of them to the satisfaction of the staff.

- 8. Public Relations,—Public relations showed marked Improvement during the year under review. Efforts were made on the one hand to encourage larger participation by P. & T. employees to improving P. & T. services and on the other hand to seek public co-operation through various campaigns. Some of the steps taken in this regard were:—
 - (a) Release of display advertisements on postal and telecommunications subjects such as P, & T. rates, advance booking of greeting telegrams, subscriber trunk, dialing, radio/TV licence. India National Philatelic Exhibition 1970 (INPEX), and free transmission of words upto 5 after the first 5 in a telegram address.
 - (b) Production of folders on 'Copper Wire Theft'; "Foundation Laying of New P. & T. Building on Ashoka Road".
 - (c) Production of posters on P. & T. Week, Suggestion Scheme and INPEX. A strip on telegraph address.

- was also produced. A few Circles and Districts also brought out folders during P. & T. Week.
- (d) Release of film on 'Journey of a Money Order'. Films shows were also arranged.
- (c) Release of a number of articles on P. & T. subjects.
- (f) Arrangements for Press Conferences in connection with P. & T. services on events such as Heads of Circles Conference, INPEX etc. These were addressed by Minister, Minister of State, Secretary and Members of P. & T. Board.
- (g) A number of rejoinders were issued to the Press to clear the misunderstandings created by reports/ letters to the Editors appearing in the press.
- (h) Wide publicity was given to INPEX through various media such as Broadcast, T.V. and newsreel.

The theme for this year's P. & T. Week was 'P. & T. and Progress'. In addition to the usual publicity arrangements such as broadcasts, advertisements, display of posters, film shows, publication and distribution of special folders etc., certain new items were introduced as part of the programme. An interesting book-mark carried P. & T. rates. The P. & T. Week Essay Competitions evoked considerable interest amongst students in P. & T. activities. A function was organised for giving away prizes to the local winners of essays in the competitions. The Minister's interview with three prominent citizens from diverse fields during P. & T. Week made an impact. A very large number of articles by senior officers appeared in press. Cultural programmes and fetes were also organized at some places.

Stress was laid on tapping commercial publicity as a source of revenue for the P. & T. Department. Wide publicity was given to the tariff and terms and conditions for display of posters/hoardings in P. & T. officers. Rates for neon signs are being decided. Some noticeable progress towards sale of space for commercial publicity was made by General Manager Telephones, Bombay.

9. Vigilance Organisation.—During the year the Vigilance Organisation in the Department under the charge of Deputy Director-General (Vigilance) who also acts as the Chiel Vigilance Officer, enquired into 2825 complaints against corruption, took up 2298 vigilance cases for departmental or criminal proceedings and handled 4141 appeals, etc. Of these 1686 complaints of corruption, 1255 vigilance cases and 3188 appeals, etc., were finally disposed of.

208 officials were removed, dismissed or compulsorily retired from service, 61 officials were awarded other major penalties of reduction in rank, etc., while 542 officials were awarded minor penalties including warning.

- The P. & T. Board had entrusted to its Efficiency Bureau the examination and suggestion of remedies of a permanent nature to reduce the incidence of the medical reimbursement claims. The Efficiency Bureau has submitted its recommendations. The P. & T. Board has examined the various suggestions and these are under process of implementations.
- 10. Propagation of Hindi.—Besides the functioning of P. & T. Night Hindi classes for imparting Hindi training to Officers/staff, and organising a workshop, being the first of its kind, for imparting training in Hindi noting and drafting, it has been possible to bring out in Hindi the P. & T. Manual Volumes III, V, VII and Rules for Branch Offices and they were presented to the Minister of State (Communications) alongwith Hindi version of Codes used in the Indian Telegraph Message Code, 1954 and Telegraph Code for use in Service Telegrams. Besides, Key Board of the Devnagri Teleprinter has been revised to enable it to suit the needs of other regional languages.
- 11. Dak Tar.—The circulation and advertisement business of Dak Tar showed considerable improvement. The competitions in Hindi and English Writings and Photography organised by Dak Tar for P. & T. employees drew a large number of entries. A number of interesting articles appeared in the

various issues. A special number on Postal Planning and Research was appreciated by readers and the Union Postal extracted some material from it.

Broadcast Receiver Licensing.—Wireless licence statistics as on 30th September, 1970, are given below:—

Domestic									84405,361
Concessional:									
Cheap. Community School Hospital	¥.	+ + + +	1		++++		1000		23.12,239 83,042 19,216 2,637
Commercial:									
1. Urcan 2. Rural . 3. Low cost		(9)(9)(4)	1				100/16/4	1	1,07,457 22,328 10,356
Demonstration .	9		20	12	97	53	4		- 5,591
Possession:									
Dealer Non-Dealer		60	-	9		1	1	er Ogen	31,949 2,456
Additional sets .		30		17					3,54,424
Transistor sets .			127				13		14,13,816
Imported sets .				T.		nt.			74,015
Car Radios .		30	54			115	*		8,463
Tourist Licences			- +	+		e t	*		1,440
Duplicate Licences		ti		+	100	25	+0	-	54,062
T.V. licences as on 3-	09-70		27	+		7.6	-	4	20,916
In addition to	+1	-1		. astrol	tan.			-	4 4 4

In addition to the above activities an amnesty was declared for a period of three months commencing from 1st February, 1970. The result was as below;—

Radia	Licencer
No execute.	THERMAN

Revenue realised

			Rs. P.
Issued . Renewed .		3,82,163 18,76,464	54,67,212.50 2,47,82,304.00

Issued	100	100	2,091	62,126.00
Renewed	41	 - 4	2,005	66,876.50

13. Complaints Organisation.—The Complaints Organisation investigates into complaints of all kinds against the Postal
and Telecommunication Services. At the end of each quarter,
detailed analytical studies are submitted to the P. & T. Board
with a view to evolving effective measures to keep the incidence
of complaints to the minimum and to provide quicker redressel
for public grievances. Complaints against the telegraph and
telephone services have also been centralised and are now dealt
with by the Complaints Organisation.

During the year under review, 653,728 postal complaints were received. This works out to 0.0099 per cent of the total traffic (about 6,620 millions) against 0.0108 per cent in 1969 in which year the total traffic was about 6045 millions. The corresponding figures in 1968 and 1969 were 0.0114 per cent and 0.0108 per cent respectively. A comparative statement showing the number of postal complaints received and disposed of is given in Appendix IX (A).

During the year 1969-70, 28200 telegraph and 161,254 telephone complaints were dealt with in all the Circles and Telephone Districts. This works out to 0.066 per cent of the total traffic in telegrams (42.78 millions approximately) and to 13.65 per cent of the total number of working telephones in the country (1.18 millions approximately). Comparative statements showing the statistics of telegraph and telephone complaints are shown in Appendix IX(B).

14. Buildings.—During the period April to December, 1970, 53 buildings for post office, 2 for Telegraph office, 19 for Telephones Exchanges, 11 buildings for Administrative Offices and buildings for repeater stations, amenity blocks and 11 extensions etc. were completed. In addition 399 units of staff quarters have also been completed during this period. The list of important buildings completed is given in the Appendix III(A). During this period sites for 72 operative and office buildings and 42 sites for staff quarters were acquired.

64 buildings for post offices, 10 for Telegraph offices, 34 for Telephone Exchanges, 4 for Administrative Offices and 23 for other operative offices are under construction and are likely to be completed by the end of the financial year. In addition 672 units of staff quarters are also likely to be completed by the end of March, 1971.

115 buildings for Post Offices, 2 for Telegraphs Offices, 37 for Telephone Exchanges, 8 for Administrative Offices, 9 for other Operative Offices and 1352 units of staff quarters and one hostel at Jabalpur Telecommunication Training Centre under construction. These will be completed progressively in 1971-72 and subsequent years.

Sites for 474 office buildings, and 71 sites for staff quarters are at various stages of acquisition at different places in the various circles and Districts.

18 Auto Telephone Exchange buildings were completed during the year under review. A list of these buildings is given at Appendix III-B.

39 Auto Telephone Exchange buildings are in progress, out of which 14 buildings are expected to be completed upto March, 71 and the remaining 25 buildings are likely to be completed progressively in 1971-72 and subsequent years.

During the period from 1st April, 1970 to 31st December, 1970 sixty four post office and R.M.S. buildings were constructed. Fifty seven buildings have been extended to provide more accommodation and eleven buildings have been completely reconstructed. Two hundred and one buildings are under construction at present.

The tabular statement furnished hereunder indicates the progress made in the provision of accommodation for Post Offices and R.M.S. operative offices from the beginning of First Five Year Plan upto 31st December, 1970. Circle wise details of the progress achieved may be seen in the appendix X to XIV.

		During Ist Five Year Plan	During second Five year Plan	During Third five year Plan	1966-67	1967-68	1968-69	1969-70	1970-71
	No. of new buildings constructed	80	150	170	48	53	66	72	64
2.	No. of departmental build- ings extended	173	178	220	53	97	104	95	57
3-	No. of departmental buildings reconstructed	58	92	47	9	13	7	24	11
4-	No. of cases in which accommodation for staff amenities like canteen recreation clubs etc. have been provided	345	420	348	48	134	.91	73	54

POSTAL

Ci age minter but present

International Postal Relations.—Sarvashri L. K. Narayanswamy Senior Member (Posts) and K. Gopalakrishnan, Deputy Director-General (Mails) attended the Annual Session of the Executive Council of the Universal Postal Union held at Berne (Switzerland) from 6th to 21st May, 1970.

Sarvashri K. Gopalakrishnan, Deputy Director-General (Mails) and N. C. Talukdar, Director (Postal Research and Planning) were deputed to attend the annual meeting of the Consultative Council of Postal Studies held at Berne (Switzerland) from 28th September to 14th October, 1970.

Shri N. C. Talukdar, Director (Postal Research & Planning) was deputed from 5th to 17th November, 1970, to Kyoto (Japan) to attend the Second Congress of the Asian Oceanic Postal Union as an Indian Observer to the Congress. He was also deputed to attend the U.P.U./A.O.P.U. Regional Postal Seminar at Manila (Philippines) from 23rd November to 5th December, 1970.

 Foreign Airmail Letters.—Insured airmail letter service was introduced to the following countries with effect from 1st December, 1970:—

Bahrain, Dubai, Iran, Iraq*, Italy, New Zealand, Portugal, Poland, Singapore, Spain and U.S.S.R.

Asmara Bab-Aisharki, Baghdad, Basrah, Diwaniyah, Erbil, Hab-Aniyah, Hilluh, Kadhimiya, Karballa, Khanaqin, Kirkuk, Kut, Mosul, Najar, Ramad and Sulaymanilya.)

^{*}Limited to following towns :--

Foreign Air Parcels.—(i) Air parcel service was introduced to the following countries w.e.f. 28th March, 1970.

Albania, Algeria, Bolivia, Bulgaria, Combodia, Congo (Dem. Rep), Congo (Brazzaville) Iceland, Laos, Libya, Luxemburg, Morocco, Portugal, Rumania, South Vietnam and Spain.

From the same date insured air parcel service was introduced to Italy Congo (Brazzaville), Morocco, Portugal, Spain, Bulgaria, Rumania and Iceland.

(ii) Air parcel service was introduced to the following countries with effect from 17th August 1970.

Ascension, Cameroun (Rep.) Cape Verde Islands, Caroline Islands, Cayman Islands, Cook Islands, Ecuador, Falkland Islands, Gabon, Gambia, Ivory Coast, Macao, Maldive Islands, Panama Canal Zone, Porto Rico and St. Helena.

From the same date insured air parcel service was introduced to Gabon, Ivory Coast and Macao.

4. Foreign Letter Mail Account.—With a view to securing greater efficiency, economy and co-ordination, a decision was taken as early as in 1962 to centralise the entire accounting work relating to Foreign Parcel Posts, Foreign Money Order and Foreign Lettermail in the Directorate. Under the phased programme the accounting work was taken over and gradually centralised. Though the final accounting work for foreign lettermail account was also taken over in the Directorate by 1962, the work relating to triennial statistical operation conducted under the provisions of the Universal Postal Union Convention was left with the office of the Director, Foreign Post, Bombay till 1969. With the commencement of triennial statistical operation of 1970 (October-November) this work has also been taken over by the Directorate. By this, the entire Foreign Post Accounting work is now centralised in the Directorate.

5. Postal Life Insurance

New Business.—Proposals relating to 23,432 policies for Rs. 9,05,46,300 were accepted during the period April 1970 to December, 1970 as against 22,169 policies for Rs. 8,21,70,500 during the corresponding period in the previous year.

Bonus.—Bonus at the rate of Rs. 28 and Rs. 22 per thousand sum assured per anum has been declared for the period 1967-69 in respect of Whole Life and Endowment Assurance policies respectively. The rates are the highest ever declared by the Fund and compare very favourably with those declared by other Insurers.

New Scheme of Insurance,—With effect from the 1st April 1970 the scheme of Endowment Assurance policies maturing at age 58 years and Whole Life policies with payment of premia ceasing at that age has been introduced,

P.L.I. Central Office Work.—A long-felt want has been removed in April 1970 by issuing a "Manual of office procedure" for the central Fund Accounting Office.

New Proposals.—The following proposals are under active considerations:—

- (a) Introduction of Non-medical business.
- (b) Issue of convertible Whole Life policies.
- (c) Liberalisation of the existing scheme of medical business by appointing registered private practitioners.
- (d) Issue of Endowment Assurance policies maturing at age 35 years.
- (e) Revival of lapsed policies on receipt of arrears premia in instalments instead of in one lump as at present.
- (f) Adjustment of non-credits of premia against unadjusted and lump credits upto March, 1965.
- (g) Rationalisation of the procedure of work in the circles for giving a better service to the P.L.I, clientele.

6. Saving Bank

Expansion of Savings Bank Facilities.—It has been ordered that all Branch Post Offices opened from 1st April, 1970 will normally do savings bank work from the date of opening, unless for any reasons, orders are issued to the contrary. The existing offices which are not doing savings bank work also being empowered to do so on the basis of yearly targets fixed in advance. It is expected that on account of these measures almost all the Branch Offices will be doing savings bank work in the near future.

Savings Bank Accounts.—With effect from 1st April, 1970, the rate of interest in single, joint and teachers' provident Fund accounts which is normally 3½ per cent has been increased to 4 per cent per annum on the minimum balance, not below Rs. 100 held through out the financial year. Depositors of these accounts can also block amounts in their accounts in multiples of Rs. 100 for two or three years and obtain a higher rate of interest, viz., 4½ per cent compound approximately and 4½ per cent compound approximately respectively.

With effect from 1st January, 1971 the rates of interest have been increased from 3½ per cent to 4 per cent in the case of aforesaid accounts, and from 4 per cent to 4½ per cent on minimum balance not below Rs. 100 held throughout the financial year, and from 4½ per cent compound approximately to 4½ per cent compound approximately for blocked deposits for 2 years.

Time Deposit Accounts.—In such accounts introduced from 16th March, 1970, a depositor can keep amounts in multiples of Rs. 50 for one, three or five years, the rate of interest being $5\frac{1}{2}$ per cent, $6\frac{1}{2}$ per cent and $6\frac{3}{4}$ per cent respectively. The interest in respect of these accounts is payable annually. The aforesaid rate of interest have been increased w.e.f. 15th January, 1971 to 6 per cent, 7 per cent and $7\frac{1}{2}$ per cent respectively.

Recurring Deposit Accounts.—Another new type of account introduced from 1st April, 1970 is the Recurring Deposit Account which is similar to a 5-Year C.T.D. account with the different that the interest earned in the former is subject of Income-Tax. The rate of interest is 64 per cent per annum. The amount payable inclusive of interest at the end of 5 years of an account of this type of Rs. 5 denomination becomes Rs, 350.

With effect from 15-1-1971 the rate of interest has been increased. As a result the amount payable in the account referred to has been increased to Rs. 355. In respect of accounts of other denominations, proportionate increase has been made.

C.T.D. Accounts.—The rate of interest has been increased w.e.f. 1-4-1970 to 4.75 per cent compound approximately in the case of 5-Year and 10-Year accounts and 5 per cent in the case of 15-Year account. There has been further increase in the rate of interest in these accounts where the interest is free of Income-Tax.

Fixed Deposit Accounts.—The maturity value of a 5-Year Fixed Deposit account has been increased with effect from 16th March, 1970. The amount payable on a fixed deposit account of Rs. 100 will now be Rs. 126 instead of Rs. 125 previously.

- 7. Enhanced rate of interest on 12 year National Plan Savings Certificates Retained beyond the date of Maturity.—It was decided on 7-9-1970 by the Government of India that holder(s) of 12-Year National Plan Savings Certificate(s) which were introduced on 1-6-1957 could retain the said certificate(s) after maturity for a further period of 5 years. Interest payable could be earned on the enhanced rate of 5 per cent (simple) for each completed period of six months.
- Increased rate of interest on 12-Year National Defence Certificates.—On 21-10-1970, the Government of India announced an increased rate of interest on 12-Year National Defence

Certificates introduced with effect from 15-11-1962, Consequently, the surrender value of the aforesaid certificates which stood un-encashed on 21-10-1970 was raised.

- 9. Increase in the rate of Commission Payable to Authorised Agents for the Sale of Savings Certificates,—Rate of commission payable to authorised Agents was raised from 14 per cent to 13 per cent for working in urban areas and to 24 per cent for working in rural areas by the Government of India on 1-9-1970.
- 10. Vesting of Power with E.D.B.P.Ms to do Savings Certificates work Independently.—It has been decided that as an experimental measure, powers may be vested with selected Extra Departmental Branch Postmasters to issue and discharge 7-Year N.S.Cs on a limited scale for the denominations of Rs. 10 and Rs. 100 only independently of the account office. This scheme will take effect early.
- 11. Enhanced rate of Interest at 4.75 per cent per annum on 10-Year Defence Deposit Certificates Introduced on 10-11-1962,—The Government of India announced on 14-10-1970 that increased rate of interest at 4.75 per cent per annum will be paid on those D.D.Cs only which had a period of not less than 7 years still to maturity on 16-3-1970.
- 12. Increased rate of Interest on 7-Year N.S.Cs (IV Issue) Introduced on 16-3-1970.—The Government of India announced increased rate of interest from 7½ per cent to 7½ per cent in respect of 7-Year National Savings Certificates (IV Issue) with effect from 15th January, 1971. As a result, the surrender values in respect of these certificates have also been changed.

In respect of 7-Year N.S.Cs (IV Issue) issued prior to 15th January, 1971 corresponding increase in the rate of interest has also been announced.

Revision of Tariffs (Postal).—Witherfect from 15th
 May, 1970, the following changes in Inland postage rates have
 been introduced:—

1.	Parcels	For 400 grams	go Paisc
2.	*Registration Fee		95 Paise
3.	Value Payable articles Posting Fee .	Not exceeding Rs. 10 Exceeding Rs. 10	10 Paise 25 Paise
4-	Money Order Commission	Per Rs. 100/- Upto Rs. 100/- Per Rs. 20/- above Rs. 100/-	20 Paise 40 Paise
5-	Telegraphic Money Orders— Supplementary Fee		50 Paise
6.	Book, Pattern & Sample Packets (ex- cluding book packets containing printed books only or periodicals only.)	Upto 50 grams Per 25 grams thereafter.	20 Paise 10 Paise

^{*}This applies to registered articles in the foreign post also with effect rom 1-6-1970.

- 14. Amendment of the Indian Post Office Act, 1898.—Under section 45 of the Indian Post Office Act, 1898, the Central Government was authorised to issue Postal Orders only upto Rs. 10/-. This limit was found to be very low. This Section has since been amended doing away with the limit and authorising the Central Government to make Rules for fixing the maximum denomination of the Indian Postal Orders.
- 15. Postal Concessions to Troops Serving in Jammu and Kashmir.—The existing concessions to troops serving in the J. & K. area viz. (1) allowing the purchase of Indian Postal Orders without payment of commission and/or (2) booking of money orders without payment of commission, upto Rs. 30 in a month by the same individual member have been extended to the 28th February, 1971.
- Revision of sale price of books of form R.P. 54 and M.O.
 With effect from the 1st September, 1970, the sale price of books of (i) form R.P. 54 (Acknowledgement form) has been

revised from 12 paise to 15 paise and (ii) form M.O. 51 (V. P. Money Order form) from 25 paise to 30 paise per book.

- 17. Provision of letter boxes for local letters,—Orders were issued to Heads of Circles in August. 1970, permitting them to provide green letter boxes for local letters wherever they are considered necessary in the interest of efficiency.
- 18. Delegation of Powers to Senior Superintendents of Powt Offices with regard to Grant of Ex-Gratia Compensation.—
 Under Clause 163 of the Post Office Guide, Part I, the Head of a Circle was authorised to grant to the sender or at his request to the addressee, solely as an act of grace, and not in consequent of any legal liability compensation upto a limit of Rs, 25 for the loss of any registered inland letter, packet, or parcel or its contents or for any damage caused to it in course of transmission by post, subject to the conditions stipulated therein. This power to grant the ex-gratia compensation has since been delegated to the Senior Superintendent/Superintendent of Post Offices in respect of inland articles subject to the above limits.
- Orders.—Telegraphic money orders amounting to more than Rs. 600 in one day could not be paid to a person who is not either a resident within the jurisdiction of the office of payment or personally known to the postmaster in charge of such office until confirmation of the telegraphic advice had been received by post, unless in the meantime the payee could get a respectable resident to stand surety for him. As difficulty was being experienced in the payment of telegraphic money orders of higher amounts, it was decided in September, 1970, that the above limit of Rs. 600 should be raised to Rs. 1000.
- 20. Delegation of Financial Powers to Heads of Circles— The question of delegation of additional financial powers to Heads of Circles was examined by a Departmental Committee and on the basis of the recommendations the P. & T. Board had issued orders in August, 1970, delegating enhanced financial powers in

respect of several items. In many cases, they have been vested with the same powers as were vested in the Director-General.

- 21. Night Post Offices,—During 1970-71, orders for opening of 18 more night post offices have been issued. All of them are likely to start functioning by the end of the year 1970-71.
- 22. Concession to National Defence Fund, Prime Minister's National Relief Fund etc.—Money Orders for the various National Funds, viz., National Defence Fund, Prime Minister's National Relief Fund etc., were accepted without payment of money order commission as in the past. The concession was extended to the Assam Chief Minister's Relief Fund for a period of three months with effect from 22nd August, 1970.
- 23. Law Commion's Report on the Indian Post Office Act, 1898.—The Law Commission of India has submitted a report (38th report of the Commission) on the Indian Post Office Act, 1898. The Commission has examined the various sections of the Act and suggested certain changes in accordance with the changed constitutional position as well as the modern legislative trends. Their recommendations are under examination.
- 24. Replacement of Runner's Lines by more Expeditious Modes of Conveyance.—In pursuance of the policy of providing more expeditious service in rural areas, 530 runner's lines covering a total distance of 9,141 Kilometres were replaced during the year ending 31st March, 1970 by quicker modes of conveyance, as detailed below:—

Modes (of conveyance to were con	o whi	ich rui d	nner's	lines	lim	iber of les everted	Kilometers converted
(a) (b) (c) (d) (e)	Mail Motor Ser Horse drawn ve Camels, mules, Bicycles Other means Railways etc.	hicles etc.		Stea			D	4,225 109 109 109 109 186
	TOTAL .					-11.1	530	6,141

25. Introduction of Speedier and Cheaper Routing to foreign countries.—During the year 1970-71, the Posts and Telegraph Directorate have introduced speedier and cheaper routing to foreign countries to carry out surface letter mail and parcel mail despatches.

This arrangement (1) has reduced the transit time taken to convey mail to these countries (2) has resulted in application of lower postage rates for parcels particularly and (3) has resulted in saving of considerable amount of intermediate countries for handling our letter mail and parcel despatches in transit.

- 26. Stitching of Uniforms,—With a view to provide properly fit and better stitched uniforms, the P. & T. Board have decided to get the bulk of the work of stitching of uniforms of the P. & T. staff entrusted to the Ordinance Clothing Factories of the Department of Defence Production, which have in-built qualitative control arrangements while some work may continue to be given to Welfare and Rehabilitation agencies including any new Welfare Agency that may be set up for P. & T. employees. The Board have also decided that the uniforms which are now being stitched in 6 standard sizes, may hereafter be stitched in 12 standard sizes so that staff of all dimensions may be covered by these sizes and they may look smart in their proper size of uniforms.
- 27. Formation of Extra Departmental Committee.—The question of examining the working of the Extra-Departmental System in the P. & T. Department and reviewing the basis for remunerating the services of Extra-Departmental Agents has been under consideration of the Government of India for some time. The Government of India have now decided to set up a one-man committee for the purpose.

Shri Madan Kishore, retired Member, P. & T. Board will be the Chairman of the Committee.

The Committee will examine generally the working of the Extra-Departmental System in the P. & T. Department and suggest such modifications and improvements as may be necessary to make the system more efficient consistent with economy. In particular, the Committee will

- (a) review the basis remunerating the services of Extra-Departmental Agents and the procedure for periodical revision of their allowances;
- (b) examine the adequacy of facilities provided to Extra-Departmental Agents in connection with Post Office work;
 - (c) suggest suitable conduct and disciplinary rules for such Agents;
 - (d) look into the qualifications and other conditions to be prescribed for different classes of Extra-Departmental Agents and the facilities to be given to them for absorption in the regular grades in the P. & T. Department;
 - (e) examine the facilities provided to the public at different classes of extra-departmental post offices;
 - (f) suggest the facilities which can be extended to associations of Extra-Departmental Agents in regard to legitimate trade union activities;
 - (g) consider whether any change is called for in the present system of grant of gratuity to Extra-Departmental Agents,

The Committee will make its recommendations having regard, among other factors, to the historical background, the resources and financial condition of the P. & T. Department the demands of developmental planning and the wages and other conditions of employment prevailing in the localities where such Extra-Departmental Agents are normally employed,

In case the need for consideration of relief of an interim character arises during the course of enquiry by the Committee, it may consider the same and send a report thereon. Should the Committee recommend any interim relief, the date from which the relief should take effect will also be indicated by the Committee.

The Committee will keep the Pay Commission informed of the progress of its work from time to time.

The Committee will devise its own procedure and may call for such information and take such evidence as it may consider necessary.

The Headquarters of the Committee will be New Delhi.

The Committee will make its recommendation within a period of one year from the date of its formation.

28. Commemorative Stamps—The following postage stamps have been issued during the year under review i.e., 1970-71:—

	Name of Issue	Denomi- nation	Dute of issue	No. of Stamp issued
1.	V.I. Lenin (Birth Centenary)	20 P.	22-4-70	
2.	U.P.U. Building (To mark the opening of the new building at Berne)		20-5-70	1
3-	Sher Shah Suri	146	22-5-70	0
4	V.D. Savarkar (Patriot)		28-5-70	10
5-	Foundation Day of the United Nations (25th Anniversary)	,,	26-6-70	1
6.	Asian Productivity Year (APY) 1970	26	18-8-70	1
7.	Dr. Maria Montessori (Coinciding with International Education Year 1970)	***	31-8-70	I-
8.	Jatindra Nath Mukherjee (Patriot) .	**	9-9-70	adaption of
9.	V.S. Srinivasa Sastri	j+	22-9-70	HILE
0.	Ishwar Chandra Vidyasagar Edu- cationist (150th Birth Anniversary)	-	26-9-70	on to
24	Maharishi Valmiki (Saint Poet)		14-10-70	Hot at

	Name of Issue	Denomi- nation	Date of issue	No. of Stamp issued	
12.	Calcutta Port Trust (Centenar y)	20 P.	17-10-70	a	
13.	Jamia Millia Islamia—University (50th Anniversary)		29-10-70	1	
14-	Jamanalal Bajaj (Patriot)	21	4-11-70	- 1	
15-,	Indian Red Cross Society (soth Anniversary of its foundation)	**	5-11-70	1	
16.	Namdev—Saint (700th Birth Anniversary)		9-11-70	.1	
17.	Ludwig Van Beethevon (German Musician)		16-12-70	1	
18.	India National Philatelic Exhibition (INPEX 1970) 2 stamps	Re. 1 & 20 P.	23-2-70	2	
19.	Girl Guide Movement (Diamond Jubilee)	20 P.	27-12-70	1	
20.	Gentenary of Life Insurance in India	12	11-1-71	Í.	
21.	Kashi Vidya Peeth	**	10-2 71	1	
22.	Sant Ravi Das Saint	**	10-2 71	1	
23.	Deenbandhu C.F. Andrews	111	12-2-71	107	
24.	Acharya Narender Dev	26	19-2-71	i i	
25.	Census (100 year of completion)	" 0	10-3-71 To be issued)	r	
			100		

In order to make our stamps popular in foreign countries we are participating, by sending our stamps exhibits in number of Philatelic Exhibitions organised by different organisations in foreign countries. The Department has already participated in the following exhibitions through our Missions trade Wings abroad,

^{1.} Sabria-1970 Sarbruecken, West Germany . 29-4-70 to 3-5-70

^{2 &}quot;10 Day for Children-1970" Exhibition Oslo, Norway . June 1970

2. ropex-19/0 at nicontrem, Camada	June 1970
4. Philympia-1970, London	September 1970
5. Gandhi Stamp Exhibition Chicago, U.S.A.	26-1-71 to 12-2-71

6. Inter-American Philatelic Exhibition in Caracas, Venezuela.

November-December,

 Malta Philatelic Exhibition Malta . December 1970, January 1971

It may not be out of place to mention that the Department has been awarded medals or certificates of merit in many of the above exhibitions, notably amongst them is the Philympia where we have been given a silver medal. Reports received from our embassies abroad indicate that our stamps are appreciated much in these countries and the interest for the Indian stamps among foreign collectors is on the increase.

The Department organised special postal stamps in memory of:

- (i) V. D. Savarkar at All India Fine Art Gallery.
- (ii) Two Stamps were issued on 23rd December 1970 inauguration of INPEX 70

Besides, the Department have also participated in the following functions which were organised by the organisers of sponsors.

- 1. Dr. Maria Montessori.
- 2. Calcutta Port Trust.
- 3. Jamnalal Bajaj.
- 4. Indian Red Cross Society.
- 5. Nam Dev (Saint).

INPEX '70,—The Indian National Philatelic Exhibition, a land mark in the History of Post Offices, was held in New Delhi in the auditorium of Modern School, Barakhamba Road from 23rd December 1970 to 6th January 1971. This was the first time that our exhibition was organised on a Nation-wide scale, where not only the rare collections of the Indian

Postal Department since 1852 were shown but also several valuable private collections were displayed in 600 frames. The Army Post Office and India Security Press also actively participated in the exhibition. The collections included Indian classics, proofs and essays of many of its issues, Indian stamps used abroad, Indian Cancellations, Indian States (convention and Feudatory), Indian Air Mails, Postal stationery and literature. The neighbouring countries were also invited to participate and the Postal Administrations of Nepal, Bhutan, Burma, Indonesia, Malaysia, Ceylon participated with their nice collections.

On this occasion, the P. and T. Department brought out two special postage stamps of denominations of 20 paise and Re. 1 to commemorate the INPEX'70 on 23rd December, 1970 on the theme of stamp collecting.

In addition to the usual First Day Cover which are brought out the Department arranged to provide special slogan postmarks from 23rd December 1970 to 6th January 1971 at the site of the special P.O. INPEX'70.

- 29. Postal Research Centre.—During the year under review the Postal Research Centre carried out studies on the following:
 - 1. Evaluation of National Code.
 - 2. Introduction of letter-sorting machines.
 - 3. Mechanisation of Parcel Sorting,

Apart from this, the Postal Research Centre collaborated with the Central Mechanical Engineering Research Institute, Durgapur, for the development of portable conveyor; with Mechanical Engineering Research and Development Organisation, Ludhiana, for the development of stamp Emitter Cabinets and Coin-Operated Stamp Vending Machine; with M/s. Republic Engineering Co., of Calcutta for the development of Multi-Value Franking Machines; with M/s Instrument Apparatus Co., Madras for the development of Numbering and Dating Machines. The Postal Research Centre also collaborated with

the Invention Promotion Board for encouraging various prospective inventors for the development of Letter-Sorting Machines, Stamp Cancelling Machines, Coin Counters, etc. The Postal Research Centre is collaborating with I.I.T. Bombay for the development of a new design letter-box. Arrangements are also being made to hold a national competition for the same purpose.

Electrically operated Coin Changers are also being tried out.

During the year under review, two officers from the Directorate visisted some of the industrially advanced countries in Europe and America on U.P.U. Fellowship. They studied the latest trends in the mechanisation of counter service, manufacture of postal machines and their maintenance etc.

30. Expansion of Post Offices.-There were 1,06,587 post offices at the end of December, 1970 as compared to 1,03,410 post offices at the end of December, 1969. Out of this number, 96,586 post offices were in rural areas and 10,001 post offices were in urban areas. 5233 of 96,586 rural post offices were functioning in Very Backward areas where post offices are opened at a higher limit of loss of Rs. 1000/- or Rs. 2500/- as against the limit of loss of Rs, 500/- or Rs, 750/- in other rural areas. 209 of these post offices have been opened under the limit of loss of Rs. 2500/- per annum. A post office, at present serves on an average, an area of 28.54 square kilometres and a population of 4120 compared to 142,08 square kilometres and a population of 16,134 on the eve of Independence and an area of 28.60 square kilometres and a population of 4270 at the end of December, 1969. By the close of the financial year 1970-71, 3000 more post offices are expected to be opened.

During the period April—December, 1970, 87 extra departmental sub-post offices were opened either by upgrading the existing extra departmental branch post offices or by opening them straightaway. During this period, 297 extra departmental post offices, branch post offices and extra departmental sub-post offices have also been upgraded to departmental sub-post offices with a view to ensuring better delivery in rural areas and improved financing of rural post offices, 435 more post offices are likely to be upgraded before the end of March, 1971.

There are at present 17 mobile post offices in the country in all the 'A' Class and B-I Class cities including some State Head Quarters. 15 mobile post offices were planned to be introduced during the 4th Plan period. One such mobile post office has been introduced at Jaipur (Rajasthan) on 3rd January, 1971 and another is likely to be introduced at Madurai before the close of the financial year 1970-71.

The P. & T. Department, as a matter of policy, opens post offices in the rural areas and retains them on a permanent basis by incurring loss within the prescribed limits. Many post offiees which are likely to work at loss beyond these limits cannot be opened or retained permanently unless the extra loss is made good by the interested parties. Since village panchayats are interested in acquiring and retaining post offices as a vital communication need, it was suggested to the State Governments to empower in the village panchayats to incur expenditure on this account when they find if possible. Many state Governments like Maharashtra, Bihar, Mysore, Pondicherry, Kerala, Orissa, Goa, Daman and Diu, Punjab, Union Territories of Chandigarh and Delhi, Uttar Pradesh and Rajasthan have either amended the Panchayat rules or instructed the Panchayats to take necessary action within the frame work of existing rules to make good the losses if they so desired. Thus the cooperation of the Panchayats has been enlisted in extending postal facilities in the rural areas to supplement the above liberal policy of the P. & T. Department.

31. Delivery and Collection of Mail.—As on 31st December, 1970, 3,40,144 villages were receiving delivery of mails daily compared to 3,37,655 villages at the end of the last year. The number of villages receiving delivery of mails at an interval of one week has been brought down from 48,994 at the end of December, 1969 to 47,525 at the end of December, 1970. It is the endeavour of the P. & T. Department to introduce delivery

of mail, at least once a week in about 7,458 villages which at present receive delivery at an interval of more than a week.

Facilities continued to be extended to members of public to post their mails without having to go a post office by increasing number of letter boxes. There were 1,01,120 such letter boxes at the end of December, 1970, at against 98,028 at the end of December, 1969. Of these, 65,193 letter boxes were in rural areas at the end of December, 1970,

32. Training Facilities.-There are four residential Postal Training Centres at Saharanpur, Baroda, Mysore Darbhanga catering to Northern, Western Southern Eastern Regions of the country respectively. These are preliminarily intended to impart pre-appointment training to the operative staff of the RMS and Post Offices, and staff promoted to Supervisory cadres like Inspector of Post Offices/RMS Postmaters service Grade 'A' and Postal Superintendents Service Class-II. Training is also given to the direct recruits to Indian Postal Service Class-I. Probationary officers of T.E.C. Class-I are also being imparted training in P. & T. Training Centre, Saharanpur along with the probationers of IPS Class-I, in common subjects like staff relations, disciplines etc. special arrangements for training the lady candidates also exist in the residential training centres. Nominees of foreign Postal Administration are also being imparted training in various courses under Assistance Plans like the Technical Cooperation Scheme of Colombo Plan. Special Common Wealth African Assistance Programme and the United Nations Development programme.

TELECOMMUNICATIONS

- Departmental Telegraph Offices.—In order to ensure expeditious handling of telegraph traffic, the telegraph branches of large Combined Offices are being progressively converted into Departmental Telegraph Offices. The total number of Departmental Telegraph Offices on 31st December, 1970 was 245.
- Teleprinters.—The total number of teleprinters in use as on 31st December, 1970 was 15,993. This figures includes 600 Devnagri teleprinters.
- 3. Special Telegraph Facilities.—As in the past, camp telegraph offices were opened to cope with the traffic in connection with the various important occasions, such as fairs, festivals, political conferences and visits of foreign dignitaries. Special mention may be made about the arrangements made in connection with the visits of Their Majesties the King and Queen of Nepal, His Excellency Mr. Lee Quan Yew, Prime Minister of the Republic of Singapore, Their Highness the Chogyal and Gyalmo of Sikkim; H.E. General Ne Win, Chairman of the Revolutionary Council of Union of Burma and Madam Ne Win, Their Majesties the King and Queen of Belgium and on the occasion of all India Bhartiya Jana Sangh session at Chandigarh; All India Congress Committee Session at Patna, Praja Socialist Party Session at Sakharwadi near Poona and during the inauguration of Iron Ore Project at Bailadila in Madhya Pradesh.
- Telegraph Circuits on Lease.—63 Telegraph circuits were leased to Government Press and Industrial concerns during the year bringing the total number of leased circuits to 1347 as on 31st December, 1970.
- Teleprinter Exchanges (Telex).—During 1970-71 the number of Telex Exchanges has increased from 27 to 32 while

the installed capacity of telex network has gone up from 6,760 lines to 7,130 lines.

The new exchanges that have been commissioned are a 20-line telex at Shillong, a 100-line at Ludhiana, and 50-line telexes each at Bhopal, Cuttack and Chandigarh. The capacity of Secunderabad telex has been increased from 200 to 300 lines. It is further expected that a 50-lines telex may be commissioned at Vishakhapatnam by March, 1971. Besides these, the capacity of Bombay telex is expected to be increased from 1500 to 2000 lines and that of Amritsar and Baroda telexes from 50 to 100 lines each by 31st March, 1971. With the completion of these works the capacity of the telex network is expected to increase from 6,760 lines as on 31st March, 1970 to 7,780 lines as on 31st March, 1971.

- International Telex Service—Direct & Switched.—Radio-Telex Service has been introduced between the following countries from the dates noted against them:—
 - (a) Telex Service Direct:
 - 1. New Delhi-Moscow from 22-9-1970 in the Western Region.

(b)	Telex	Service	_	Switch	hed:						
I,	Afars	and Issa	s from	13	*		(4)	10		+	22-6-70
(2)	Burma	12 8		4			4	¥.		* 1	6-7-70
3.	Brune	1		140	43.		#	*	100		F 6-7-70
4-	Green	land		+							6-7-70
5	Gibral	ter			4)					+	13-7-70
6,	Vatica	n City		4	4		+	+	24	+	13-3-70
7	Morac	0 .		4				+		4	13-7-70
8.	Canary	Island			+			#		+	13-7-70
9.	Camer	oon				-	40	10	4	+	100
TO.	Chad				1	,		+0	14	+1	. 11
114	Centra	I African	Rej	public				+		+	10
12.	Cuba	*11 10		+			+	+			30

13. People Repu	iblic o	é Con	go	*	-	(4)	10	534	13-7-70
24. Dahamay	+ 1			*0	928	(+)	**	529	-10
15. Gahon .	*	34	*	*50	18		11	95	-10
16. Ivory Coast		34	*	#6	198	*	13	*	20
17. Malagasy	*	34	7	*8	4	*	53		20
18. Mali .	*)	į.	+	50		*	2	3.4	30
19. Mauritania	23	3	×	*0	11	*		3.0	30
20. Merocco	*0	4		115	33	*	17	*	10
21. Liberia ,	10	(9)	15.	150	*	20	٠	7.±	
22. Nigar .	*:		7.	17.0	12		4	25	.00
23. Senegal	*		*	1.00	*	*		100	
24. Costa Rica	to	*		*	*	+ 3		1.5	111
25. Togo .		*	**	31	3.5	*	4	0	.12
26. Fr. Antilles	*	100	ti:	84	*	*5		0	
27. Rawanda	+:		4	30	25	*8	S.	2	**
28. Dominican F	Repub	lic	*	120	88	*	2		n
29. Niearagua		St	*	27.0		53	2	+	22
30. Natti .	150	at.	40	1.4	*	23	14	*	M.
31. El Salvador		*	*3	13	23	*		*	N
32. Ryuku Island	1	*	*3	2.0	80	7.5		*	
33. Behamas		3.5	**			*3	22		.M
34. Suriram		3		5.5	95	*0	2.5	(8)	.99
35 Paraguay	10	335	.50		*	*:	8	140	100
36 Lesotho.				3.		+			30
37. Swaziland					+	*			-91
38. Cambia		-			•			*	99
39. Sierra Leone	,								21
40. Malawai			50)			2.8	i.	,	**
41. Netherlands,	Antil	les	100		-	7.0	ret.	±	.,

42. Ecuador	-	-	4	40	10.	32		14	13-7-70
43. Abu Dhabi	7.4	4	4-	-	1/4	16	-	1	**
44. Reunion	0.	8	\$			7	-57	10	**
45. Turks Island	ds	34	4				10.	1	
46. Alaska	8.4	14	4	22	14		12.	12	

- 7. V.F.T. Systems.—In the year 1970-71 the number of VFT channels has increased from 6,948 as on 31st March, 1970 to 7,312 channels as on 31st December, 1970. During the remaining 3 months, some more VFT systems are expected to be commissioned and the total number of VFT channels in the country is expected to increase to approximately 7,400 by 31st March, 1971.
- 8. Telegraph Offices.—Against the target of 500 Telegraph Offices to be opened during 1970-71, 150 telegraph offices have been opened during the period 1st April, 1970 to 15th December, 1970. It is expected that 150 more Telegraph Offices will be opened during the period 16th December, 1970 to 31st March, 1971. Shortfall has been due to unsatisfactory supply of the line materials.

II-A. Local Telephone Service

- 9. Local Telephones.—Telephone connections—the number of D.E..Ls. has risen from 891,327 on 31st March, 1970 to 949,368 on 31st December, 1970. A further increase is likely to be made during the remaining three months of the financial year, bringing the total additions during the current financial year to about 85,000 telephone lines.
- 10. Waiting List.—Due to the introduction of application fee of Rs. 10 for each telephone connection, the waiting list has dropped from 414,378 on 31st March, 1970 to about 320,000 on 31st December, 1970.
- Exchange Capacity.—In order to meet the ever increasing demand for telephone connections new telephone exchanges

have been installed and the existing ones have been expanded. The number of telephone exchanges which stood at 3722 on 31st March, 1970 has risen to about 3846 on 31st December, 1970, the exchange capacity having risen from 1,120,490 to 1,160,695 during the same period.

Appendix I gives the various types of new exchanges installations completed from 1st April, 1970 to 31st December, 1970.

The summary of Telephone Installations completed or expected to be completed is given below:—

			Installation pleted upto		Installations likely to be completed by 31-1-1971
1.	Main Automatic Exchang	pes:			
	(a) Crossbar (b) Strowger (MAX-I)	*		lines lines	13500 lines 22260 lines
2	Strowger (MAX-II)		9300	lines	18000 lines
3.	SAXs .		4890	lines	10000 lines
4-	Manual Exchanges .		7275	lines	14000 lines
	TOTAL .		37825	lines	77760 lines

 Crossbar Exchanges.—The following local exchanges have so far been commissioned during 1970-71:—

T+:	Ranchi	to i	4000	lines	commissioned	on	11-10-71
2,	Bombay—Gamdevi	*1	3000	27	**	-77	5-9-70
3.	Delhi-Okhla	¥3 3	2500	12	3.0	**	25-7-70

The following local Crossbar exchanges are likely to be commissioned during 1970-71:—

2. Madras-Mambalam Extn. (5000-0700)

The following Crossbar local exchanges are under installation:---

t. Calcutta-Panihati		100	+	st		2000	lines
z. Bhubaneshwar]		*	***			3000	**
3. Cuttack .	at	15			*	5000	215
4. Jodhpur .			*		*	4000	20
5. Jharia		*	*	-	*	2000	.30
6. Gwalior .			200	34	*	4000	22
7. Ambala Cantt .	-			1	*	1500	21
8. Delhi-Chanakyapu	ri	*	*			4000	23
9. Delhi-Janpath		.*	+	134		6000	31
10. Bombay Matunga	-	.*	*	24	100	3000	27
11. Ajmer	-	+	5			2000	
12. Allahabad .				12		4000	**
13. Lucknow Alambag	h					1000	
14. Trivandrum .						3000	

13. II-B Trunk Telephone Service

- (a) Manual.—170 Trunk boards have been added upto 31st December, 1970. A further lot of 120 boards are expected to be added upto 31st March, 1971, making a total of 290 positions during 1970-71. New MLOD centres at Agra, Hubli and Guntakkal have been commissioned during the year.
- (b) Subscriber Trunk Dialling was introduced between Madras and Chingleput from 28th June, 1970, New Delhi and Amritsar on 11th September, 1970, Shillong and Gauhati on 29th November, 1970. JL-ASR and Dehradun-Mussorie STD service is likely to be commissioned by March, 1971.
- (c) Trunk Automatic Exchanges.—Till about 2 years ago, the Subscriber Trunk Dialling (STD) system of dialling trunk calls was only on point to point basis. The department has since installed Trunk Automatic Exchanges (TAXs) which provide the facility to subscribers of one station to dial the

subscribers of other stations which are connected to the same TAX. Such TAXs have since been installed at Madras, Bombay, Delhi and Kanpur and stations as shown below connected to them providing STD service on a regional basis.

	Name of TAX			Date of Commissioning	Stations	connected with		
1.	Madras .	4	4	. Dec. 1967	Madras Bangalore Coimbatore	Dec. 1967 28-3-69		
2.	Bombay		d	. 29-3-69	Bombay Poona Ahmedabad Surat	3-5-69 3-5-69 24-5-69		
3-	Delhi .	. 62	*	19-4-69	Delhi Agra	} 19-4-69		
					Chandigarh Juliundur	} 25-4-70		
4.	Kanpur	100	54	7-3-70	Kanpur Lucknow Varanasi	} 7-3-70		

It will be seen from the above table that Juliundur was connected to Delhi TAX and Varanasi to Kanpur TAX during 1970-71.

Work to connect Patna with Kanpur TAX is progress and has reached an advanced stage. This is likely to be commissioned before the end of 1970-71.

It is also planned to provide point-to-point STD service between Delhi—Bombay and Delhi—Madras. This service on Delhi—Bombay route is likely to be available by about April— May, 1971 and on Delhi—Madras route by about the end of 1971.

Installation of Trunk Automatic Exchange at Calcutta has just been taken up, and is expected to be ready by about the end of 1972-73.

- (d) Special Service,—Arrangements for dissemination of results of Mid-term election in Kerala held on 17th September, 1970 were made through special Election Information Service in all important exchanges with the main coordinating centre at Trivandrum,
- (e) Trunk Traffic,—Additional SAX circuits were provided between (a) Patna and Delhi and (b) Patna and Bombay to expedite disposal of trunk traffic during annual session of Congress (R).

14. II-C Development Schemes and Achievements

(i) Coaxial Cable Schemes.—The various coaxial cable schemes continued to make further progress during the year 1970-71. Bearwar-Jodhpur, Ambala-Patiala and Coimbatore-Ernakulam sections were added to the coaxial network before December, 1970. The system-wise position of works on different projects is detailed below:—

Bombay—Delhi—Calcutta route.—The work on the last subsection of this route between Bearwar and Jodhpur was completed in March 1970. A scheme to increase the circuit capacity between the principal towns over this route is already under execution. Additional circuits are provided during the year.

Bombay-Madras route.—The work of increasing the circuits capacity on this route is already in progress. Further circuits were added between the important towns during the year.

Delhi—Jullundur—Amritsar route.—Most of the equipments for the expansion scheme on this route have since been received. New buildings at Meerut, Saharanpur, Ambala are likely to get completed by April/May, 1971. Actual installation work on this scheme will be taken up during 1971-72.

Madras—Coimbatore—Ernakulam route.—The coaxial system between Coimbatore and Ernakulam was brought into service during May, 1970.

Ambala—Patiala—Bhatinda—Ferozepur Section.—The coaxial system between Ambala and Patiala was brought into

service during December, 1970. Proving-in-tests on Patiala— Bhatinda section are in progress. Testing work in Bhatinda— Ferozepur section has been nearly completed and this sub-section is likely to be commissioned by May, 1971.

Ernakulam—Trivandrum route.—Testing work in coaxial system between Ernakulam-Kottayam is nearing completion. The system is expected to be formally commissioned after some proving in period by April/May, 1971. The work on the remaining section between Kottayam and Trivandrum is in anadvanced stage and this section would be commissioned by end of 1971.

In addition to the above routes, works on the following coaxial cable schemes are in various stages of execution:---

- (i) Bombay-Nagpur.
- (ii) Jodhpur-Bikaner.
- (iii) Meerut-Aligarh-Agra.
- (iv) Delhi-Bareilly-Lucknow.
- (v) Calcutta-Madras/Vijayawada-Secunderabad.
- (vi) Rajkot-Dhoraji-Veraval/Porbandar.
- (vii) Equipping remaining pairs of Calcutta-Asansol trunk cable for 60-channel working.

Orders for 12 MHz coaxial line equipment proposed to be installed on Bombay-Nagpur, Delhi-Bareilly-Lucknow, Madras, Vijayawada-Secunderabad and Calcutta-Cuttack sections have already been placed.

New Coaxial schemes have been sanctioned for the undermentioned routes:-

- (i) Bangalore-Salem-Coimbatore.
- (ii) Nagpur-Secunderabad-Bangalore.
- (iii) New Delhi-Karnal-Ambala-Chandigarh.
- (ii) Microwave Radio Relay Systems,—Communication by Microwave System was available on a route length of 2270 Kms.

in the beginning of the year 1970-71. During 1970-71 further progress was made on the installation of a number of Microwave links. The installation works were completed on the following routes and these were given for Traffic during the year under review:—

Route length in Kms.

1. Delhi-Jaipur	*	47	260
2. Asansol-Dhanbad-Ranchi .			185
3. Belgaum-Panjim			 90
4. Coimbatore-Ooty-Kozhikode	4	4	160
5. Dehradun-Mussoorie-Muzaffarn	agar	1	130

72 additional circuits were added between Gauhati and Shillong and STD service was provided on this route. The installation works on the Asansol-Singharsi Microwave route is in on advanced stage and it expected that these systems will be given for traffic before the end of the current financial year.

The position in respect of the other projects, where further progress was made in installation, is as indicated below:—

- (1) Calcutta-Assam (1610 Kms.).—Work on the entire link except for a small section of 30 Kms. (between Dibrugarh-Tinsukhia) has already been completed. Completion of work on the remaining section i.e. Dibrugarh-Tinsukhia has been held up due to want of tower materials for Tinsukhia. The matter is being actively pursued and this is expected to be completed by about the middle of 1971.
- (2) Poona-Secunderabad (550 Kms.).—The work of construction of building and erection of towers has been completed. Equipment supply have not been made and is expected by the end of the current financial year. Installation of the equipment, its detailed testing and system lineup will be done during the year 1971-72.
- (3) Cuttack-Bhubaneshwar (25 Kms.).—Civil works in respect of tower foundation and erection technical buildings are

in progress. The major part of the equipment has been received, however, tower supply is still awaited. It is expected that the work of installation of equipment erection of towers and detailed testing and system line-up will be completed before the end of 1971.

- (4) Patna-Muzaffarpur (75 Kms.).—Civil works in respect of tower foundation and technical buildings are in progress. The major part of the equipment has been received, however, towers supply is still awaited. It is expected that the work of installation of equipment, erection of towers and detailed testing and line-up will be completed before the end of 1971.
- (5) Rajkot-Bhuj (175 Kms.) —Sites have been acquired Civil works in respect of tower foundation and construction of technical buildings are in progress at three stations. The work is expected to be completed during 1972.
- (6) Vijayawada-Tenali-Guntur (60 Kms.)—Tower foundation work has been completed at all stations. Construction of technical buildings at Vijayawada and Guntur has been completed, whereas the building work at Tenali is in progress. The work of installation of equipment is being taken in hand. The scheme is expected to be completed during 1971-72.
- (7) Alleppy-Kottayam (25 Kms.).—Tower foundation at Kottayam has been completed. The construction of building and tower foundation is in progress at Alleppy. Equipment is being received and installation work will be completed during 1971-72.
- (8) Delhi-Sonepat-Gurgaon (70 Kms.).—Site at Gurgaon is under acquisition. Civil works connected with construction of technical buildings at Sonepat is in progress.
- (9) Hyderabad-Warrangal (140 Kms.).—Civil work in respect of construction of technical buildings and tower foundation have been completed at two stations, Hyderabad and Warrangal. These are in progress at other two intermediate two stations. This work is expected to be completed during 1971-72

- (10) Bareilly-Nainital-Pilibhit (215 Kms.).—Civil works have been completed. Installation of equipment is in progress. Supply of tower material is awaited. The work is expected to be completed on this route by the end of 1971.
- (11) Calcutta-Assam Expansion including installation of new microwave links of a route length of 650 Kms.—Some equipment supplies were received for installation of channelling equipment at existing microwave stations covered by these schemes. Installation of this equipment was taken up and the equipment needed for providing circuits for introduction of STD between Gauhati and Shillong was installed and commissioned. Part supply of the equipment for new microwave schemes was also received. The work of acquisition of sites for new microwave stations is in progress.
 - (12) Jaipur-Bombay (1897 Kms.).
 - (13) Dhulia-Kharagpur (1492 Kms.).
 - (14) Lucknow-Asansol-Calcutta (1321 Kms.).

Survey works for the three schemes mentioned above have been completed. Work of acquisition of sites is in progress. Orders have been placed for import of equipment.

(15) Delhi-Bhatinda-Jullundur (455 Kms.).—Survey work has been completed. Acquisition of sites is in progress. Orders for equipment have been placed on LT.I.

The survey and engineering of the following schemes has been completed and the installation work will be taken in hand during 1971-72:—

- 1. Ahmedabad-Gandhinagar.
- Bhatinda-Abohar-Sriganganagar.
- 3. Coimbatore-Ooty-Khozikode expansion.

The other sanctioned schemes, in respect of which detailed engineering and site survey work were initiated, are as follows:—

- 1. Bombay-Madras-Trivandrum.
- 2. New Delhi-Agra-Kanpur-Allahabad-Jabalpur.

- (iii) Indo-Ceylon UHF Link (90 Kms).—The work of the construction of building and erection of tower is in progress at Rameshwaram. The installation of equipment and its testing is in progress. The commissioning of the system will be done in consultation with Ceylon P. & T. Administration during 1971-72.
- (iv) Railway Electrification.—Work of protecting P. & T. network to be affected by the railways conversion to A.C. high voltage traction was continued during the year. Details are given below:—

Rourkela-Durg (452 Kms.).—The Railways were given clearance to energise the last sub-section in the route, viz., Bilaspur-Durg in August, 1970, thus completing the works in the entire section. Disposal of old lines is in progress.

Kanpur-Tundla (222 Kms.).—P. & T. works of protection have been completed in January 1971 ahead of the Railways. Dismantlement of old lines is in progress.

Virar-Sabarmati (452 Kms.).—A revised scheme of planning has been finalised and construction works are expected to be commenced in March 1971 so as to give clearance to railways for energisation of the sub-section Ahmedabad-Baroda by about December 1971.

Waltair-Kirandul (415 Kms.).—Cost estimates have been accepted by the railways. Detailed survey of the section will be commenced.

New Sections.—Railways have been considering electrification of Tundla-Delhi, Haldia-Pansara, Durg-Nagpur, Nagpur-Bhusaval, Krishnagar-Lalgola Ghat, Dum Dum-Pricepghat, Cost estimates of P. & T. works in the Tundla-Delhi section is to be accepted by railways. On other section preliminary surveys have been completed and finalisation of plans of protection is on hand.

Telecom. Cable route.—Additional 12 channel cable carrier systems to meet the needs of expansion continued to be installed.

The works enumerated above resulted in addition to following carrier and V.F.T. systems,

Open wire:-

200	8 channel	systems,			*0			systems 2
	3 channel	systems,	- 0		*	0.5	50	10
	V.F.T. sys	item	12	channels				5
			6			1		5
S+3DX				1			1	4
Cable	12 Channe	1 System						6

(v) Open wire Carrier Systems.—The provision of long distance circuits to meet the rapid growth in the trunk telephone traffic by open wire carrier systems has continued to be progressively implemented during the period under review.

The work carried out during the period from 1st April 1970 to 31st December, 1970 is indicated below:—

T.	12 channel carrier system	13
2.	8 channel carrier systems including re-arranged systems	37
3-	3 channel carrier systems including re-arranged systems	52
4.	Stackable carrier system including re-arrangements ,	64

These add up to 714 telephone channels (including replacement and rearrangements) provided over various routes on the open wire net work during the period under review.

186 more channels are expected to be added to the general telephone net work during the last 3 months of the financial year.

(vi) Long Distance Public Call Offices,—Against the target of 400 long distance P.C.Os. to be opened during 1970-71, 150 long distance P.C.Os have been opened during the period 1st April, 1970 to 15th December, 1970. The shortfall has been mainly due to unsatisfactory supply of materials from various sources. It is expected that 250 more P.C.Os will be opened during the period 16th December, 1970 to 31st March, 1971.

15. Development Loans and Credits.—Upto 31st December, 1970 the Department has been able to place orders for the following items on firms abroad, against the Loal of 27.5m US dollars from the I. B. R. & D. and Credit of 40 million Canadian dollars (37 m US dollars) from Canadian International Development Agency.

	Qty.	Value US	Schedule be su by	to pplied
1. Capper Cavered steel wir	e 300 MT	372,400	April	1971
2. Copper Weld Wire .	100 MT	124,133	Do.	
3. Do.	375 MT	473,278	July	1971
4. Do.	375 MT	473,278	July	1971
5. U/G Telephone Cables .	2500 Skms	4,831,639	April	1971
6. Do.	146 Skms	1,442,364	July	1971
7. Do.	700 Skms	1,693,920	January	1972
E. Do.	600 Skms	1,712,749	Do.	
9. No Break Power Plant .	1.47 Acts	753,741	March	1972
to. 13 MHz Coaxial Line Equipment routes	4 routes	1,749,811	Sept.	1972
11. Coaxial Multiplexing Equation ment		377,209	March	1972
12. Coaxim Testing Instru- ments	176 ins- truments	621,955	July	1971
13. Do.	30 ins- truments	68,390	October	1971
14. Coaxial Testing Instrum	ents 50 ins- truments	11,240	March	1971
15. Do.	16 ins- truments	100,441	June	1972

Orders for some other items e.g. Testing Instruments for T.R.C. Microwave Equipment and Microwave Testing Instruments etc., are also expected to be placed during the period 1st January, 1971 to 31st March, 1971.

With the arrival of the above items, it may be possible to accelerate the rate of progress of telecommunication development in the country as a whole.

The World Bank has also started negotiation with the Department for a 4th Loan to meet the foreign exchange requirements for importing raw materials and components etc., for the uncovered period of 1972-74 of the 4th Plan, An Appraisal Mission from the World Bank visited India in this connection during November-December, 1970.

16. International Telephone Service.—The International Trunk Exchange in the Western Region was shifted from Poona to Bombay on 15th August, 1970. Radio Telephone service has been introduced between the following countries from the dates noted against them.

Radio	Telephone	Service	switched	:
	Malagney			

I.	Malagasy	+0	19	-	41	*	1	1-4-1970
2-	Cameroon Republic			3	9		*	
3-	Republic of Guinea	*			*		+	
4-	Republic of Ivory Coas	t		12	*	*		20
5.	Republic of Mali .	*	100		*	14	(90)	29
6.	Republic of Mauritania			10	*		20	186
7.	Republic of Niga .	+		14	*.	-4	2	19.1
8.	Republic of Togolere	*		+		4.1		10
9-	Republic of Upper Vol	Cit	10%	18	*	5	77	
10.	Afare and Issas .	*	**	3	*	-	21	- 44
11.	Colombia		*0	82	100	*		
12.	Democratic Republic of	of K	orea			12	1	1-7-1970

17. Regional Maintenance Organisation.—Specialised maintenance problems relating to the telecommunications network in the country are supervised by the four Regional Maintenance Organisations with their Headquarters at Calcutta, Bombay, Madras and New Delhi. The Organisation exercises control and supervision over the maintenance standards, guides and assits the local maintenance staff whenever necessary.

Details of annual overhauls in respect of Carrier and VFT systems as well as Trunk Exchanges carried out during the period 1st April, 1970 to 31st December, 1970 are given below:—

- (a) Carrier and VFT Systems:
 - (i) 12 channel systems 90 out of 170 systems.
- (ii) 8 channel systems 210 out of 388 systems,
- (iii) 3 channel systems 204 out of 768 systems.
- (iv) VFT systems 186 out of 739 systems,
- (b) Trunk Exchange Equipments:
- (i) Positions 2808 out of 4470 positions.
- (c) Teleprinters:

About 2100 Teleprinters out of 14000 have been overhauled/repaired.

(d) Coaxial Routes:

6413 Kms, of routes has been adjusted and lined up.

(e) Microwave Routes:

Following routes were acceptance tested:-

- 1. Belgaum-Panjim.
- 2. Dehradun-Mussorie.
- 3. Asansol-Ranchi,
- 4. New Delhi-Jaipur,
- 5. Coimbatore-Ooty-Kozikode,

(f) Systems proposed to be overhauled during the period from 1st January, 1971 to 31st March, 1971.

12 channel Carrier system	-		90	7.4		24
8 channel Carrier systems	-	-1		-	-	81
3 channel Carrier systems		20		16		97
VFT systems	9.0	10			9	72
Trunk positions	-	97			4	873
Teleprinters		100	40	24.7	-	B50

18. Exchange Maintenance Cell of the P. & T. Board.—In the P. & T. Board, a Central Maintenance Control Organisation has been set up since 1966 with the specific object of achieving better standards of exchange maintenance by suitable guidance and control.

At the beginning of the First Five Year Plan, the number of telephones in the country was 1.5 Jakhs which has grown to about 12 Jakhs now. The content of service offered by the department has also increased in the recent past due to introduction of new facilities like Point to Point Subscriber Trunk Dialling and introduction of Trunk Automatic Exchanges. The calling rate in the country per telephone is also very high as compared to many foreign countries. This is, in a way, due to the department not being able to meet the heavy demand for new telephone connections due to limited resources. Hence the aim is to tone up the quality of maintenance of our telephone exchanges within the limited resources available.

With this end in view, the Minister of Communications set up a Committee to go into the various aspects to improve the telephone service. The Committee was set up in April—May, 1969, under the Chairmanship of the Senior Member (Telecommunication Operation). The Committee has considered various aspects of the telephone service and has suggested useful solutions. All the recommendations of this Committee have been implemented.

One of the main difficulties being faced in keeping up the quality of the maintenance is the acute shortage of spare parts for telephone instruments as well as for telephone exchange equipment. The Indian Telephone Industries Limited, Bangalore, nave been asked to set apart sufficient manufacturing capacity to meet in full the requirements of spare parts and tools required by the P. & T. The Efficiency Bureau of the P. & T. Department has made a detailed study of this problem and recommended setting up of a separate organisation for proper attention to problems with regard to spares, viz., production, distribution, repairs to sub-assemblies etc. This organisation is being created.

Due to the very high traffic obtaining in the country, and introduction of new facilities line Subscriber Trunk Dialling and introduction of Trunk Automatic Exchanges, the traffic handled by the local exchanges is very high compared to similar exchanges in foreign countries. In order to give relief to the heavy traffic taced by our exchanges, it has been decided that adequate manufacturing capacity of equipment will be set up apart for traffic relief purposes.

The Circle level organisations have been strengthened suitably to pay more attention to the maintenance problems. A Service Observation Unit has been set up in the P. & T. Directorate to observe the efficiency of various telephone systems in the country and advice the local officers to improve the working.

Statistical quality control has been introduced to tone up the uperational efficiency of the telephone systems. Suitable norms have been fixed as a basis for assessing the efficiency of the telephone systems. In spite of the phenomenal growth over the past years, there has been a gradual decrease in the number of complaint per telephone and the average duration to clear a fault has also been reduced.

Maintenance organisations are being strengthened to carry out the jobs at greater speeds. Vehicles have been sanctioned for the telephone exchanges of medium and large size. A Pilot Scheme has been introduced of providing scooters to maintenance staff for greater mobility in attending to the maintenance works, and also to ensure a higher level of attention to fault repair works.

Maintenance schedules incorporating the latest trends in the maintenance field have been formulated for crossbar exchanges and telex exchanges in the country. Hand Books for various types of jobs handled by the officers of the Department are being brought out to ensure greater degree of attention to the problems.

The Telephone Exchange Maintenance Committee, which was appointed by the Government in 1969 had given 54 important recommendations to improve the quality of maintenance. 50 recommendations have already been given effect to and the remaining will be implemented in due course.

The Exchange Maintenance Cell has done very useful work in the field of STD Exchanges and telex Exchanges also. The problems faced in the working of these systems have been analysed in detail. Design defects have been solved with the help of the Telecommunication Research Centre. The adequacy of equipment at various exchanges and also the number of interconnecting circuits is being watched very closely and action taken with the concerned units in time. More aids for the proper maintenance of the exchange equipment and trunk/telex circuits have been developed and are being added.

The Exchange Maintenance Cell also investigated serious technical breakdowns with a view to improve the design, if necessary, or take suitable preventive steps. Manufacturing defects or design defects etc., are also being watched and suitable action initiated.

19. Own Your Telephone Scheme.—Originally introduced in December, 1950 at some specific stations, it was extended with effect from 1st January, 1968 to all such telephone systems where the equipped capacity is 1000 lines or above. The scheme is now functioning at 104 stations all over India. The total number of connections given under this scheme upto 15th November. 1970 was 179,496 and the revenue collected thereon was Rs. 46,04,59,026.

The anticipated figure from 16th November, 1970 to 31st March, 1971 based on the last year figures are as under:—

Telephone connections.

9,530

Collections.

2,32,38,924

- (b) Provision of regular telephone connections to ex-Members of Parliament.—It has been decided that such of ex-Members of Parliament who had been having 'free' telephones on the account of the Lok Sabha/Rajya Sabha Secretariat at New Delhi/or in their constituency/State may be permitted to retain such telephones on private account on normal rental.
- (c) Retention of telephone connections on private account by Government Officers under certain conditions.—It has been decided that Government officers proceeding on transfer, training or deputation, etc., should be allowed to retain their telephone connections on private account on normal rental for periods not exceeding one year.
- (d) Provision of telephone to the staff side members of the National Council.—On a suggestion from the Ministry of Home Affairs, it has been decided that the staff side members of the National Council (Joint Consultative Machinery) may as a special case, be provided private telephones on priority basis at the place of their residence on out of turn basis without O. Y. T. deposit and without reference to Telephone Advisory Committees.
- 20. Telephone Advisory Committees.— There is change in the functioning of the Telephone Advisory Committees. At present such Committees are functioning at 68 places in the country and orders for the formation of new Telephone Advisory Committees at 7 places have been issued.
- Measured Rate System.—Measured rate system has been introduced in 322 exchanges in the country so far. Measured

rate system has been introduced in the following 29 exchanges during the period 2nd January, 1970 to 31st December, 1970:—

- 1. Alagappapuram (Tamil Nadu)
- 2. Anakappale (Kerala).
- 3. Balyapatam (Kerala),
- 4. Behrampur (West Bengal).
- 5. Berhampore (Orissa).
- 6. Burdwan (West Bengal).
- 7. Dahanu Road-Thana Distt. (Maharashtra),
- 8. Dhantari (Madhya Pradesh),
- 9. Deogarh (Bihar).
- 10. Farukhabad (U.P.).
- 11. Gangtok (Sikkim).
- 12. Hardwar-Jawalapur (U.P.).
- 13. Hanamkonda (Hyderabad).
- 14. Hazaribagh (Bihar).
- 15. Ichalkaranji (Maharashtra).
- 16. Jhansi (U.P.).
- 17. Kaithal (Punjab).
- 18. Kopargaon (Maharashtra).
- 19. Kovvur (Nellore-Hyderabad),
- 20. Mangalgiri (Local area of Vijayawada (Hyderabad).
- 21. Ollur and Alagappanagar (Kerala).
- 22. Phagwara (Punjab).
- 23. Sulur (Tamil Nadu).
- 24. Raigarh (M.P.)
- 25. Ratlam (M.P.),
- 26. Rewari (Punjab).
- 27, Tezpur (Assam).
- 28. Veniyambadi (Tamil Nadu).
- 29. Vasco-de-gama (Goa in Maharashtra).

- 22. Telephone Directories in Hindi.—In accordance with the policy of the Government, telephone directories in Hindi for Bihar, Madhya Pradesh, U.P. and Rajasthan Circles and Delhi Telephone District have been published. Instructions have also been issued to publish Hindi Directories for Bombay and Hyderabad Districts and Punjab Circle comprising of Haryana State and Himachal Pradesh and the Union Territory of Chandigarh.
- (b) Regional Language Directories (Other than Hindi).—It has been decided that telephone directories in regional languages (other than in Hindi) should be published departmentally if there is reasonable demand for them. The previous method of getting these printed on licence basis will be discontinued.

The Indian Export Trade Journal, Baroda are being issued a license for publishing one issue of 'All India Telephone Directory' during the years 1971 and 1972.

- (c) Telephone Directories 3-column.—The P. & T. Board has accepted the recommendations of Telephone Directory Standardisation Committee, regarding publication of telephone directories in 3-Column, for all Circles/Districts.
- 23. Wireless Installations.—During the course of the year, the Department met several demands for wireless communication channels in various parts of the country where land-line communication facilities were either inadequate or not feasible due to the difficult nature of the terrain. In addition to opening of a number of Departmental Wireless Stations/links, the demand for wireless circuits from Government, Semi-Government and private parties between their offices and work sites and Project sites continued to be large during the year. The following wireless links were provided and wireless stations opened during the year:—
- New Departmental wireless stations/circuits opened during 1970-71:
 - (i) Carnicobar-Portblair R/T circuit,
 - (ii) Diskit-Leh W/T circuit.

- (iii) Nyoma-Leh W/T circuit.
- (iv) Rajahmundry-Bhadrachalam R/T circuit.
- (v) Imphal-Tamenglong W/T circuit.
- (vi) Shillong-Silchar Multichannel VHF link.
- (vii) Dibrugarh-Duliajan Multichannel VHF link,
- 2. Wireless Circuits leased during 1970-71:
 - (i) Calcutta-Ranchi W/T circuit for M/s National Coal Development Corporation,
 - (ii) Bhillai-Ranchi W/T cum R/T circuit for M/s Hindustan Steel Ltd. Ranchi.
- (iii) Durgapur-Ranchi W/T cum R/T circuit for M/s. Hindustan Steel Ltd. Ranchi.
- (iv) Calcutta-Namrup Radio Teleprinter circuit for M/s Fertilizer Corporation of India.
- (v) Surinsar-Jammu R/T circuit for Oil & Natural Gas. Commission.
- (vi) Bombay-Ambernath R/T circuit for M/s K. T. Steel Industries,
- (vii) Patherkhera-Umrer W/T circuit for M/s Coal Development Mineral Corporation.
- (viii) Bombay-Kota R/T circuit for Department of Atomic Energy Power Project.
- (ix) One additional R/T circuit between R/T control station, Ankleshwar and drill site for Oil & Natural Gas Commission.
- (x) Mokokchung-Zunbeboto W/T circuit in Assam.
- (xi) Mokokchung-Wokha W/T circuit in Assam,
- (xii) Five Wireless Telegraph Circuits linking Talwara Dehragopipur, Anur, Sujanpur & Haripur for Beas-Sutlej authorities.
- (xiii) Five flood warning wireless telegraph stations in the catchment area of river Sutlej for passing flood warning

- message for the Bhakra Dam authorities during the period June, 1970 to October, 1970.
- (xiv) Three flood warning Wireless Telegraph Stations for the Central Water & Power Commission for forecasting floods in Sahibi Nadi, during the period July, 1970 to September, 1970.
- (xv) Betal-Simla seasonal Wireless Telegraph circuit for Himachal Pradesh Government in Lahaul & Spiti valley from 27th June, 1970 to 15th September, 1970.
- 3. Wireless Circuits closed during 1970-71:
 - (i) Banki-Jamuna Wireless Telegraph Circuit,
- (ii) Garia-Bodra Radio Telephone Circuit,
- Wireless communication channels provided on special occasions:
 - Special Radio Telephone & Wireless Telegraph facilities were provided on the occasion of Gangasagar fair in West Bengal.
 - (ii) Special RTP service was provided between Calcutta and Kathmandu in connection with the marriage ceremony of the Crown Prince of Nepal in February, 1970.
 - (iii) Special R/T and Radio Teleprinter service was provided between Calcutta and Kathmandu in connection with the visit of the American Vice President to Nepal in January, 1970.
 - (iv) Special communication maintenance from 7th May, 1970to 10th May, 1970 in connection with Stone laying ceremony of Bailadila Iron Ore Project Deposit No. 5.
 - (v) For pilgrimage to Amarnath, a wireless station at Sheshnag working with Srimagar was opened on 13th August, 1970 and closed on 22nd August, 1970.
 - (vi) HF Radio Telephones and Wireless Telegraph Circuit was provided between Rajahmundry-Bhadrachalam from 20th August, 1970 to 27th August, 1970 and 31st

-tions:

(b) Leased

(c) International .

August 1970 to 2nd September, 1970 when normal land-line communication was disrupted due to floods in the River Godavari. (vii) Wireless Telegraph Circuit was provided between Calicut and Sabrimala in Orissa during pilgrimage season, 5. Improvement of wireless services facilities at coastal sta-(i) 2 Nos. MF HF Eddystone Receivers installed and commissioned at Coastal Station, Portblair and Calcutta. (ii) 2 new MF/RF Eddystone Receivers type 830/7 were installed at Vishakapatnam and Goa Radio, (iii) Ouadrant aerials were erected at Madras Radio (Transmitting Station). (iv) Two 20 KVA Automatic Voltage Regulators installed at Bombay Transmitting Station. 6. Statistical data relating to Wireless Stations:-(a) Number of Wireless Stations functioning in the P. & T. Department at the end of 1970:-(i) No. of Coast Stations 12 (ii) No. of Monitoring Stations 6 (iii) No. of other wireless stations : (a) Departmental 65 (b) Leased . . 179 (b) Number of Wireless Circuits :-(i) No. of Radio Telegraph Circuits: (a) Departmental 56 + + - - - -80 (b) Leased (ii) No. of Radio Teleprinter Circuits : 13

6

B.

(iii) No. of Radio Telephone Cir	cuits	1				
(a) Departmental HF & VHI	9					23
(b) Leased HF & VHF		10	2		20	76
(c) International .	28	14	1	17		2
(iv) No. of Marine Circuits:						
(a) MF W/T					12	12
(b) MF short range R/T		St		2	135	12
(c) HF long range R/T			10	15		3
(d) HF long range W/T			*	*	.+	3
(e) VHF Ship to Shore R/	T		+.			3

24. Telecommunication Training Centers —Training facilities offered by the P. & T. Department. In the rapid expansion and modernisation of the telecommunication network it has become necessary to get a large number of officials trained in both initial courses and refresher courses to make them familiar with the latest equipment they are required to handle and also to maintain them. The role played by the Telecommunication Training Centres in this development cannot be overstressed. Now all the telecommunications personnel recruited in the Department are imparted theoretical and practical training in one of the training centres before appointment. An idea of the enormity of training facilities available now in the Department can be had by perusal of Appendix IV wherein is shown the capacity of the various training centres.

To cater to the increasing demand of engineering supervisors, there exist 5 main training centres at Jabalpur, Nagpur, Calcutta, Bombay and Trivandrum. The total capacity of these telecommunication training centres is about 1600 per year which, under the present circumstances is adequate to meet the requirements of supervisory cadre in the Department. These training centres mainly conduct training classes for engineering supervisors. In addition to training Engineering Supervisors, the Telecommunication Training Centre at Jabalupr is also conducting training

classes for Assistant Divisional Engineers Telegraphs (Probationers).

Alongwith the expansion in the main Training Centres, hostel facilities are also being suitably expanded. At present cent per cent hostel accommodation is available at Jabalpur, Nagpur and Trivandrum Telecommunication Training Centres. At Bombay and Calcutta some part accommodation is available.

At present every P. & T. Circle/District (except Poona, Kanpur and Ahmedabad Districts) has a Telecommunication Training Centre for training subordinate cadres like Mechanics, wiremen, linemen, R.S.As., A.Es., Telephone Inspectors, Telegraphists, Telephone Operators, etc., with an overall capacity of 11,000 trainees per year. The Training Centres for Poona and Ahmedabad Districts have also been sanctioned and necessary action is being taken to set up these training centres.

The number of persons trained during 1970-71 is indicated in Appendix V.

We have also undertaken the job of revision/modification of the various syllabii keeping in view the latest developments in the telecommunication wing of the Department. The revised syllabii lay greater stress on practical training with a view to ensure optimum efficiency of the equipment,

Practical training facilities for Engineering Students.—During the year 1970-71, 207 seats in the short term and 71 long term seats in long term courses were placed at the disposal of the Ministry of Education for practical training of Engineering degree and diploma students of the various educational institutions of the country.

Refresher Training.—In order to keep the staff constantly in touch with the latest development and the sophisticated equipment, various refresher courses for the different cadres are being conducted. These courses are indicated in Appendix VI. Number of persons trained in refresher courses is shown in Appendix VII.

Training of Foreign Personnel.—Arrangements are made for training of the nominees of Ceylon, Malaysia, Philippines, Nepal, Bhutan and PRSY Government (Yemen) and other Governments, under the Colombo and ITEC Programme in the various fields of telecommunication engineering. Arrangements are also made for the training of the candidates of African countries under special Commonwealth African Assistance Programme, During 1970-71 we have provided facilities for training of 30 Nepalese candidates, under India's programme of Economic Cooperation. One nominee of the Government of Ceylon has been trained under UNTAP programme, one nominee from Government of Bhutan is also under training.

Future Plans.—We have plans to expand the main Training Centres to meet the future requirements and hope to have a total capacity of 2,730 engineering supervisor trainees per year by 1973-74. Details of the expansion plans are shown in Appendix VIII.

The Department has introduced shortly a course in Administration and Management for A.D.Es.T. It would shortly be introducing refresher courses in various topics for different cadres from Divisional Engineers to Mechanics. With the introduction of these refresher courses, it is hoped that the staff would be in a position to fare much better and higher efficiency will be achieved.

25. Telecommunication Research Centre (T. R. C.).—As in the past, the Telecommunication Research Centre made significant progress in research and development work. Microwave equipment which was being imported is being manufactured in I.T.I. on the basis of the designs brought out by T.R.C. The important equipment manufactured by I.T.I. during the year include 6 KMHz, 7 KMHz microwave systems and VHF Transreceivers. With regard to Power Plant, a prototype of 45 Watt Solid-State Ringer has been taken up for regular production by the I.T.I. A new technique for SCR control inverter has been developed and a prototype of 500 VA capacity has been tested

successfully. A larger inverter of 4 KVA capacity employing this new technique is being developed.

For developing the crossbar exchanges, prototype equipment for the crossbar local tandam is under test.

Approximate cost of equipment produced to T.R.C, designs by I.T.I,

(1)	6 KMHz	Microwave	Equipment	140	150	Rs.	48	lakhs
(ii)	7 KMHz	Microwave	Equipment		+	Rs.	15	lakhs
ries.	VHR Ter	mu morninge				D-		60.000

Designs in prototype/pilot production in the manufacturing units according to T.R.C. designs :---

- (i) PCM Terminals and Repeaters.
- (ii) 66 bays of 6 KMHz.
- (iii) 6 VHF Trans-receivers,
- (iv) Prototype of 45 Watt Solid-State Ringer for which designs had been released earlier was successfully field tried at Mysore Exchange and now been taken up for regular production.
- (v) A new technique for SCR control inverter has been developed and a prototype of 500 VA capacity has been tested successfully. A patent is being taken out on this new technique. A larger inverter of 4 KVA capacity employing this new technique was being developed and was subsequently passed on to I.T.I.
- (vi) 2.6 MHz system on type 174 small tube coaxial cable.
- (vii) Prototype equipment for the crossbar local tandam is under test and testing expected to be completed.
- (viii) Projotype of the following expected from I.T.I.:-
 - (a) Crossbar Outgoing Trunk Tandam.
 - (b) Crossbar 2 Wire TAX.
 - (c) Crossbar Call Queuing Equipment.
 - (3) Automatic Trunk Switching Centre.

- (c) Register storage arrangement for hinge exchanges,
- (f) S. T. D. Routiner.
- (g) Telex Routiner.
- (h) Telex Supervisory panel.
- (i) Charge Indicator.

Designs completed or likely to be completed during 1970-71:

- (a) Digital Transmission Section:
- (i) Fault locating test set for 24-channel PCM System,
- (ii) P. C. M. Simulator.
- (iii) Logic Probe (already completed).
- (b) Designs in progress:
- (i) 24-channel PCM system Mark 2.
- (ii) 200 bands date terminal.

Microwave VHF Section:

- (i) Design of a 4 KMHz 960 channel fully solid state microwave equipment was taken up. Preliminary design for several of the circuits and hardware items was completed.
- (ii) Work on a 6 channel VHF system in the 150 mc/s band and 24 channel system in the 400 mc/s band has also been initiated.
- (iii) Preliminary design for a corner reflecter antenna for 400 mc/s range for use in multi-channel system has been completed.
- (iv) The design for the 10 Watt fully solid state single channel trans-receiver has been followed up with the I.T.I. and the factory prototype is expected to be completed during the year.

- (a) Systems Group:
- (i) 12 MHz Coaxial System on Standard Core:
- (a) System layout and design specifications for hyper group translation equipment nearing completion.
- (b) System layout and design specifications of the 12 MHz terminal repeater and line equipment nearing completion.
- (c) System layout and design specification of frequency generating bay in progress.
- (d) System design layout including detailed noise calculations carried out on 4 MHz Coaxial System on small tube.
- (ii) Designs and investigations to be taken up during January to March, 1971:
 - (a) System analysis based on noise considerations in respect of 1.3 MHz Coaxial System on small tube.
 - (b) System analysis based on noise considerations in respect of 6 MHz Coaxial System on standard tube.
 - (c) Evaluation test on super group regulating equipment.
 - (d) System design of super group translation and super group carrier equipment (Mark II version).

Net Works Group:

- (a) Networks in respect of Coaxial Cable Carrier Systems:
 - (i) Revised design of 14 filters completed for super group translating equipment. The revised design was undertaken to achieve improved performance with regard to the attenuation characteristics, pass band response and return loss.
 - (ii) Revised designs of filters for the receive direction completed for the group carrier bay (5 filters).
 - (iii) The equaliser portion of the filters for dropping super group I and super groups I and II using

standard IEC cores was completed. In addition, 1.3 MHz low pass and 2.6 MHz high pass filters were designed for harmonic test set up.

- (iv) Equalisers and inter stage network for 4 MHz flat amplifier designed.
 - (v) Fixed equalisers were designed, fabricated and tested for the following sections:—
 - Jodhpur-Bikaner,
 - 2. Kolhapur-Sangli.
 - Ernakulam-Kottayam.
 - 4. Ambala-Bhatinda.
 - 5. Nokha
 - 6. Jodhpur-Nagpur.
 - 7. Nagpur-Karappa.
 - 8. Kottayam-Quilon.
 - 9. Bhatinda-Ferozepore.
 - 10. Trivandrum-Ouilon
 - (vi) Band pass filters for broadcast carrier system designed,
 - (vii) Design of filters for hyper group carrier and translation equipment including terminal repeater will be taken up before March, 1971.

(b) Networks for PCM Project:

- (i) Line Building Out networks, 10 in number.
- (ii) Band pass filter for repeater fault location,
- (iii) Revised design of voice input filter to minimise the number of components.
- (iv) Band reject filter for 1100 Hz.
- (v) The design of pilot pick off filters numbering 12 has been taken up, out of which, one filter has been completed. The rest wil be designed during January-March, 1971.

- (vi) Psophometer network for quantization noise tester will be designed during January—March, 1971.
- (c) VHF Project.—Design of one low pass and high pass filter including a 2 MHz band pass filter completed.

(d) Bush Button Receiver Project;

(i) 2 band reject filters have been designed. Design of 8 band pass filters has been undertaken, out of which, 2 units have been completed. The design of the rest will be taken up during January—March, 1971.

(e) 6 GHz Project.

- 16 group delay equaliser designed for a variable equaliser.
- (ii) Group delay equaliser designed for 6 GHz.
- (iii) 70 MHz Group delay network designed with 40 NS slope. The work is in progress and will be completed by March, 1971.

Electronic Switching Group:

The design for the following units of the prototype Electronic Exchange was completed.

- 1. Switching Network.
- 2. Programme data and translation store,
 - 3. Central Pulse Distributor.
 - 4. Scanners,

Complete details for these units have been forwarded to LT.I, for fabrication of the prototype units.

The system design of the proposed electronic exchange was reviewed and certain modifications to the hardware as well as software organisation were incorporated with a view to speed up the real time call handling capacity of the central processor. These changes also take into account the future development of multi-processor control arrangement after the first prototype has been tried out.

The I.T.I. have now finalised in consultation with the T.R.C. the mechanical design of the reed matrix and have taken up the fabrication of the network control bays.

Orders were 'placed for importing tape reader and tape punch which will form the input-output devices for the electronic exchange. Part consignment of the memory blocks ordered on Messrs Siemens have been received and the balance consignment is expected shortly. With this consignment, all imported components required for fabrication of prototype exchange will be available,

External Plant Section:

Investigations on the Negative Impedance Repeater were continued and based on these, detailed specifications for the gain unit and line matching networks of the repeater were finalised. These are now being designed. Various other investigations are in progress such as on use of aluminium conductors for cables, halide leak detection method of locating sheath faults, gas pressure protection of cables, use of cable ducts etc.

Computer Section:

(i) Electronic Exchange Software Development.—Two compilers, one for testing Electronic Exchange Call processing programs on the 803 computer and the other for storing Electronic Exchange Programs in the store of the Electronic Exchange have been prepared and tested out.

A large number of call-processing programs for Electronic Exchange have been written and tested.

A review of the Software Organisation was undertaken to provide for multi-processor working that enables increase of the call-handling capacity of the Electronic Exchange and the call processing programmes have been recast, where required.

 (ii) Computer aid in Electronic Exchange Hardware Development, (iii) Transmission and Network Applications:

Programs were prepared for:

- Design of filters, delay equalisers, impedance simulating networks etc.
- (ii) Nodal analysis of active networks.
- (iii) Transient analysis of networks.
- (iv) Impedance calculations for Yagi antenna,
- (v) Noise calculations in coaxial systems.
- (vi) Planning of microwave systems,
- (vii) Satistical analysis of channel level variations,

(iv) Switching and Traffic Applications;

Programmes were prepared for: ...

- Optional location of centralised services in multiexchange areas.
- (ii) Tables of radical distance between charging centres.
- (iii) Optimal dimensioning of junction circuits in multiexchange areas with alternative routing;
 - (a) with single tandem exchange;
 - (b) with 2 tandem exchanges.

The computer and off-line equipment continue to be maintained by departmental engineers.

Active Circuit Section:

Designs completed or expected to be completed during the year:

- 4 MHz line and supervisory equipment for working on 174 Coax, cable.
- Transistorised molulators for Chl, group and super group stages.
- 3. Negative impedance repeater,
- Group and super group reference pilot monitoring and regulating equipment Mark-II.

Designs in progress:

- 1. Channel signal receiver Mark-II.
- 2. Rural and subscriber carrier,
- 3. Negative Impedance Booster.
- 4. Transistor Modulators for 15 Supergroup assemblies,
- 5. Flat amplifiers for 12 MHz Coaxial system.

Miscellaneous:

Evalution tests on the 6 MHZ coaxial system on Thana-Poona Section.

Switching Section:

Design work:

- (i) Large sized crossbar Tandem Exchange,
- (ii) Strowger Trunk Tandem with local routing.
- (iii) 4-wire Multi link operator dialling equipment.
- (iv) Junctors for increased signalling limits,
- (v) Equipment for Mechanised Meter Reading.
- (vi) 4-wire cord type trunk board,
- (vii) Equipment for introducing Time and Zone M tring in local network.
- (viii) Channel concentrator.

Designs which are in progress:

- 1. Automatic Message Accounting,
- 2. Crossbar Telex.
- 3. Push Button Dialling.

Advisory and Investigation Work:

Digital Transmission Section:

- (i) Investigation of field programme of transistorised telegraph store used in Intelex service.
 - (ii) A second full fledged field trial of 24 channel PCM system spanning a distance of 10 miles is expected to be completed during the year 1970-71.

- (iii) Preliminary investigation and feasibility study of the following research project are in progress:—
 - (a) Broad band PCM system.
 - (b) Integrated Switching and Transmission System.
 - (c) Rural electronic exchange.

Microwave and VHF Group:

Extensive investigation work in Asansol-Dhanbad Ranchi 7 KMHz system were undertaken to sort out several problems and suggest remedial measures for adoption,

Miscellaneous:

Microwave and VHF system;

- Deputy Director from this group participated in a joint study at Lincoln Laboratory U.S.A. for the design of an Indian National Multipurpose satellite.
- (ii) This Group participated in the committee to revise the specifications for the Air Force tropo-scatter system project.
- (iii) Studies and evaluation of the tender offers for wideband microwave equipment proposed to be obtained under Canadian aid.

System Group:

- (i) Determination of proportion factor for any output spectrum of type P+Qe Bx.
- (ii) Modifications carried out in the designs of T.D.M.S. and coaxial cable fault locator based on the problems faced in the field.
- (iii) Investigations carried out in respect of cross talk at G.D.F. and S.G.D.F. for determining the desired levels and impedances at these points.
- (iv) Investigations done on the regulated and unregulated repeaters for 1.3 MHz small tube coaxial system.

(v) Investigations on the problems relating to the performance of 8 channel system with a view to develop Mark II version.

Computer Section:

A programme has been written for the use of the film store for storage and retrieval of information relating to bibliography in Telecommunications.

Papers Presented:

The following papers written by officers of T.R.C. were presented and read in national seminars on Telecommunications:—

- Use of PCM in Telecommunication Network' presented by Shri G.S.S. Murthy, Asstt. Director in the Seminar on Digital Electronic held at Bangalore from 4-12-1970 to 13-12-1970.
- (ii) The under noted papers were also read in the 14th Technical Convention of Institute of Telecommunication Engineers held in January 1971.

Subject

- (a) Memory Systems for Electronic by Shri Vijay Kumar, Asstt.

 Exchange Director.
- (b) Switching Net Works for Elect- by Shri R. Narayanan, Asstt. ronic Exchange Director.
- (c) Control Technique for Electro- by Shri K. N. Gupta, Asstt.
- (d) Active Transistor Modulation by Shri V. Vijayaraghvan Asstt. for Broad Board Systems. Director.
- (e) P.C.M. Simulator by Shri G.S.S. Murthy, Asstt .

 Director.
- (iii) The following papers read at the 6th Annual Conference of the Computer Society of India held at Bangalore from 14th to 16th January, 1971:—
 - Computer Control of Telephone by Shri G.B. Meemamsi Deputy Exchanges
 - Computer aided residual level by Shri T.K. Ramaswamy, Asstt. equalisation in Coaxial Systems

26. Revision of Tariffs:

- (a) Telephones.—With effect from 15-5-1970, call charges beyond the first 750 calls per quarter have been increased to from 15 paise to 20 paise per call.
- (b) Telegraph.—With effect from 15-5-1970 the following revised Inland Telegraph rates have been introed:—
 - 1. Phonogram Fee-40 Paise per phonogram.
 - 2. Greetings Telegrammes.

Items.						Ordinary	Express
						Rs.	Rs.
First	8 words		18	-	1/4	1-40	2.80
Each	additional we	rd .	2	40	14	0.10	0.30

APPENDIX-I

LIST OF STATIONS WHERE NEW TELEPHONE EXCHANGES HAVE BEEN OPENED DURING THE YEAR 1970-71 UPTO 31-12-1970.

Si		of Exchang	ge.		Туре	Capacity	Date
	Andhra Pro	ndesh Circle					
I	Boath .		4	T.	SAX	25	10-10-70
2	Cherukupalli		-	- 2	SAX	25	2-9-70
3	D. Hirehal .	21 22	4	1	SAX	25	26+7-70
4	Chatkesar .	÷ +		27	SAX	25	22-10-70
5	Indukurpet .	÷ 8		0.	SAX	25	2-4-70
6	Komitivada .	+24	4	20	SAX	25	30-9-70
7	Maddikera .	+ 1	4	\$6	SAX	25	21-10-70
8	Medebal .	2 33	-	φq	SAX	25	25-10-70
9	Molagavalli .	¥ 85	34	7	SAX	25	15-7-70
0	Mulug .	¥ 40	1	+	SAX	25	16-7-70
1	Munna -	400 154		£31	SAX	25	20-10-70
2	Pathapatnam	44 849	1	40	SAX	25	21-10-70
1	Ponnamanda	E 19	+	27	SAX	25	15-7-70
1	Rajanagaram	6. 0	Ģ.	21	SAX	10	15-8-70
	Somandepalli		4		SAX	25	21-16-70
	Sultanahad .	E1 12	4.		SAX	10	10-10-70
	Ulvapadu .	9 9	96	54	SAX	25	20-9-70

-								
1	2					3	4	5
Asa	m circle		1150		721/20-	1112000-0		
1	Bishenpur -			*	*	SAX	25	17-4-70
2	Goreswar .					SAX	25	1-6-70
3	Hon -	*A 10			5	SAX	50	8-4-70
4	Phek .			*		SAX	50	24-5-70
15	Ukhrul -			+		SAX	50	8-9-70
-								
-	Adapur -		3	74	4	SAX	25	30-6-70
	Hathnaha .			14	1	SAX	25	28-11-70
3	Belaguni .	20	7	-	-	SAX	25	28-11-70
4	Bibut ·	-	5		12	SAX	25	29-10-70
5	Exma -	1	+		4	SAX	10	30-6-70
6	and the second	-		3.		SAX	25	30-11-70
7			-		14	SAX	35	30-11-70
8	The second	0.	2	20	79	SAX	25	29-10-70
9	Hasanpur .	22		45		SAX	25	39-7-70
10		-	+			SAX	25	28-7-70
11		1	-	6		SAX	25	17-8-70
12		3.	*	47	East	SAX	25	4-4-70
13	· · · · · · · · · · · · · · · · · · ·		3	4.		SAX	25	30-9-70
T.	******					SAX	25	23-11-70
- 1		-		-		SAX	25	30-9-70
10		ar .	34		*	SAX	3000	10-1-71
1	7 Raj Nagar .	-	+	*	#2	SAX	25	29-10-70
1		100	(4	*	*	SAX	25	29-10-70

-			-	-	-					
1	2						3	4	5	
19	Ramgarh	2 21		-	20	55	SAX	25	30-8-70	
20	Righa	4	84	(4)	431	100	SAX	25	28-11-70	
21	Simri Bh	aktiarp	ur	4	100	24	SAX	25	30-11-70	
22	Sonauli		4	*	6	+	SAX	25	30-9-70	
Gujarat circle										
1	Deodar	63	98				SAX	50	24-11-70	
2	Dhanera	8.0				,	SAX	50	24-11-70	
3	Mahauva		-				SAX	30	26-11-70	
4	Tharavs	+	-	,			CBNM	100	5-5-70	
5	Vagra		-	4	•		SAX	25	29-12-70	
Jammu & Kashmir circle										
1	Srinagar	P&T (Office	s	900	174	SAX	25	27-4-70	
2	Srinagar	P&T	Office	rs St	aff		SAX	50	27-4-70	
Kerala circle.										
Ť	Arangottu	Kara		10	11	9	SAX	10	27-7-70	
Maharashtra circle										
1	Bembli	18	12	2	8		SAX	50	8-4-70	
2	Doisar		1	1	200	10	SAX	50	22-11-70	
3	Calangute		12	2			SAX	25	9-4-70	
4	Deoni	2	2	1	200	7	SAX	15	1-4-70	
5	Jeur	77.	D.	9		7	SAX	25	25-10-70	
6	Kasar Si	iroi.	1	21		1	SAX	50	14-5-70	
7	Kasba T	advale		7	720	4	SAX	25	8-4-70	
8	Kelwa	8.	12	1	721	12	SAX	25	31-12-70	
9	Medha	72	1	1/	1/4	V	SAX	25	23-10-70	
	and the second									

T.	2					3	4	5.		
10	Pali .			+	0.3	SAX	50	15-8-70		
11	Parner ,					SAX	25	28-12-70		
12	Rahnal .			-		SAX	50	10-9-70		
13	Sanguem .		4	*		SAX	50	4-4-70		
14	Shreepur .	100	54	-	+1	SAX	25	18-6-70		
15	Jhugaon .				+	SAX	25	10-6-70		
16	Vangaon .	65.5	7.4		+	SAX	25	30-12-70		
Madhya Pradesh circle										
1	Belghana .	60	1004		40	SAX	25	16-12-70		
2	Saraipali .	F (2)	100	-		CBNM	50	17-5-70		
Mysore Circle										
1	Anklalgi .	tella		(9)	**	SAX	50	30-11-70		
2	Bankapur .			4	44	SAX	50	15-12-70		
3	Mani .		200	4	*	SAX	25	30-7-70		
4	Menchi .	+3			+1	SAX	25	24-5-70		
5	Telgi .	***			+0	SAX	10	28-7-70		
.Oris	sa circle.									
1	Badampathara	*		*	+	SAX	25	24-4-70		
Punj	iab circle									
1	Ark I			+	*	SAX	25	11-6-70		
2	Chanu Kaur Sa	híb		19		SAX	25	23-4-70		
3	Farrukh Nagar				+	SAX	25	25-5-70		
4	Nalagarh .	+				SAX	25	31-12-70		
5	Rajgarh .	+		-	+	SAX	25	1-12-70		
6	Shri Hargobinda	ur	. *1	*	*	SAX	10	31-7-70		

1	2				3	4	5
Ra	ianthan circle						
1	Dabli		2		SAX	25	13-5-70
2	Kishangarh Bas	į.	.5	14	SAX	25	26-10-70
3	Lalsot		6	4	SAX	25	11-7-70
4	Lunkaransar		3	+	SAX	25	18-4-70
5	Pertapur	3		\$	SAX	25	19-9-70
6	Riomalsar	8		4	SAX	25	27-4-70
.7	Sei Bijeyanagar .	S)		10	SAX	50	22-7-70
Tan	nil Nadu circle						
1	Attangudi ,		SŤ		SAX	35	3-7-70
2	Chunampet . , .		t		SAX	10	14-8-70
3	Karimangalam , ,		8.5		SAX	25	7-8-70
4	Kelamangalam , ,			(2)	SAX	25	7-8-70
5	Kilvelur				SAX	25	30-8-70
6	Kurimbur		7	777	SAX	10	3-9-70
7	Odugathur			717	SAX	50	17-4-70
8	Pallipat		7	-	SAX	50	5-12-70
9	Ramasamy-Rajanagar .			-	SAX	10	6-9-70
10	T. Kallupathy		-		SAX	25/35	30-9-70
11	Uthangarai		50 1		SAX	25	22-10-70
Utta	r Pradesh circle						
1	Chowk		* 00 B		SAX	600	13-4-70
2	Garh Mukteshwar ,		+1		SAX	50	23-4-70
3	Hathini		*		SAX	25	29-9-70
4	Jewer		+4 3	*	SAX	25	9-10-70

1	2		100			3	4	5
West	Bengal cit	rcle						
1	Dupguri	1	7	4	-	SAX	50	7-7-70
2	Falta	14	4			SAX		6-8-70
3	Haripal					SAX	50	18-4-70
4	Panskura	-	4	+		SAX	25	10-12-70
5	Salar	14	-	20		SAX	50	20-5-70

APPENDIX II (A)

Main Automatic Exchange Installations completed from 1-4-70 to 31-12-1970.

SI. No		change			N	lew of C Expn.	Capacity added
A. (Cross bar						
1	Bombay-Gamdevi III .		+	+1		New	3000
2	Delhi-Okhla		- 83	6		New	2500
3	Ranchi					New	4000
			-	L'OTAL			9500
3. 5	Stromper						
1	Ahmedabad-Central .		90	-		Espn.	300
2	Ahmedahad-Raipur Gate		*0	8	-		200
3	Bombay-Malad	*	1.6		6		1100
4	Bombay-Shivaji Park .		*3	-		10	800
5	Bombay-Mandvi II .	*	67	2.4		19	1000
6	Durgapur-Steel	97	1.0	.00	40		600
7	Madras-Kalamandpam .	*		1.4	+	- 0	600
8	Madras-Mt. Road .	*	-61		*	91	300
9	Madurai II	*				34	600
10	Poons-Shivajinagar .			- 1	96		1000
11	Simla	*	98.		(4)		160
12	Trivandrum	*	*		*		200
			Т	OTAL	+		6860

APPENDIX III (A)

List of Important buildings completed between 1-4-70 to 15-12-70

- I. Circle Office Building at Bhubaneshwar.
- 2. H.P. Office Building at Bhubaneshwar.
- 3. Construction of Extension to P.O. Building at Baliguda.
- 4. Construction to Telephone Exchange Building at Andheri.
- 5. Construction of Telephone Exchange Building at Jadavpur.
- 6. Construction of vertical Expansion of '35' A F.E. Building Jadav.
- 7. Construction of P.O. Building at Rampur.
- 8. Construction of P.O. Building at Moghalsarai (District Varanasi).
- Construction of P.O. and SPM's Quarters building at Alambugh (Lucknow).
- 10. Construction of H.P. Office Building at Ghazipur.
- 11. Construction of P.O. at Govindpuri (Distt. Meerut).
- 12. Construction of P.O. Building at Chopan (Distt. Mirzapur).
- 13. Construction of P.O. Building at Srinagar (Distt. Pauri).
- 14. Construction of P.O. & DTO building at Chouk, Lucknow.
- 15. Construction of Extension to Auto Exchange Building at Varanasi.
- 16. Construction of Tele, Exchange Building at Benjahaber, Kanpur.
- 17. Construction of Amenity Block in TE Compound Alambagh, Lucknow.
- 18. Construction of one Hotel (8RH-3) at T.T.C. Jabalpur.
- 19. Construction of Tele. Exchange at Kellys (Madras).
- 20. Construction of Amenity Block at Madras.
- Construction of P.O. Building at Rajinder Nagar and Sujan Singh Park, New Delhi.
- 22. Construction of T.E. Building at Hauz Khas, New Delhi.
- 23. Construction of Extension to H.P.O. at Ranchi,
- 24. Construction of Telephone Exchange Building at Bareilly.
- 25. Construction of Administrative Block in TE Compound, Karol Bagh.
- 26. Construction of Office Building at SSPO at Baroda.
- 27. Construction of P.O. Building at Ahahibag, Ahmedahad.
- 28. Constructions of R.M.S. Building at Junagadh.
- 29. Construction of R.M.S. Building at Palanpur.
- 30. Construction of P. O. Fateganj, Baroda,
- 31. Construction of Extension to D.T.O. Building at Rajkot,
- 32. Construction of Telephone Exchange Building at Baroda.

- 33. Construction of P.O. Building at Cherrapunji (Assam).
- 34. Construction of P.O. Building at Howli (Assam).
- 35. Construction of Extension to H.O. Building, Agartala,
- 36. Construction of Extension to Tele. Exchange Building at Charali (Assam)
- 37. Construction of Extension to T.E. Building at Dhekiajuli, Assam.
- 38. Construction of Amenity Block at H.P.O. Compound, Gauhati.
- 39. Construction of Pump House and Overhead Steel Tank at Atali (Assam).
- 40. Construction of P.O. Building at Ajitgarh (Amritsar).
- 41. Construction of P.O. Building at Nemmara (Kerala).
- 42. Construction of H.P.O. Building at Kottavam.
- 43. Construction of Telephone Eschange Building at Tirur.
- 44. Construction of Extension to H.P.O. Buil jing at Asansol,
- 45. Construction of P.O. Building at Bahula.
- 46. Construction of P.O. Building at Kalimpong.
- 47. Construction of P.O. Building at Kotalpur.
- 48. Construction of P.O. Building at Ranaghat,
- 49. Construction of P.O. Building at Ranigani.
- 50. Construction of P.O. Building at Durgapur,
- 51. Construction of P.O. Building at Tengra.
- 52. Construction of P.O. Building at Scoruphully (West Bengal),
- 53. Construction of D.T.O. Building at Durgapur.
- 54. Construction of Extension to T.E. Building at Bhind.
- C. astruction to Delivery Hall Khargaon H.O. Hall in first floor of JB C.T.O.
- 56. Construction of Tube Well Pump House in P. & T. Colony, Bhopal,
- 57. Construction of P.O. Building at J.C. pura (Mysore).
- 58. Construction of P.O. Building at Udipi (Mysore).
- 59. Construction of P.O. Building at Talikoti.
- 60. Construction of P.O. Building at Shrialkoppa,
- 61. Construction of P.O. Building at Gubbi.
- 62. Construction of P.O. Building at Periyapatna.
- 63. Construction of T.E. Building at Sagar.
- 64. Construction of Extension to H.P.O. Building at Aurangabad,

APPENDIX III (B)

LIST OF AUTO TELEPHONE EXCHANGE BUILDING COMPLETED DURING-1970-71

- r. Baroda.
- s. Jammu.
- 3. Trivandrum Extension.
- 4. Nasik Extension.
- 5. Belgaum Extension.
- 6. Ambala City Extension.
- 7. Ambala City Extension.
- 8. Tripura.
- 9. Tutocorin.
- 10. Madurai Extension II.
- II. Ellos Bridge Ahmedabad.
- 12. Andheri Bombay Extension:
- 13. Alipore Calcutta Extension.
- 14. Jadavpur Calcutta.
- 15. Hauz Khas New Delhi.
- 16. Shahdara Delhi.
- 17. Kalamandpam Extension Madras.
- 18. Mushirabad Hyderabad.

APPENDIX-IV

Regional Telecom. Training Centre:

M. P. Circle

Madras Circle

Mysore Circle

TRAINING CAPACITY OF TRAINING CENTRES

		-								
Jabalpur					1		20			750
Nagpur		11400		200	- 4		4			120
Calcutta						-	- 33			240
Bombay	100	-	-							240
Trivandrum				+	4					240
					7	OTAL.	-	-	W	1590
District & Circle	Tel	rcow.	Train	ting C	leure:					
Calcutta Dist	trict		350					C.e	(+)	800
New Delhi I	Distr	ict	4	+	+			74		500
Bombay Dist	trict					4				800
Madras Dist	rict	-14	+							1000
Hyderabad D	istri	ct	+		8		-			500
Andhra Circl	e	11.7							-	500
Assam Circle		4	-							400
Bihar Circle						1		100		500
Gujarat Circ	le	114			1146				+	700
J. & K. Circ	le				1			100		400
Kerala Circle			18							500

TOTAL

500

600

500

APPENDIX V

Number of Trainees trained during 1970-71 in Initial Courses

		Number trained					
Name of Cadres		Comple Training		Under training			
		31-12-70	31-3-71				
1. ADEs. T (P)		24	2	13			
Short term General appreciation course for Telecom. Factor Engineers.		10	6				
3. Engineering Supervisors .		494	494	622			
4. T.T.S. Class III		143	58	30			
5. Wireless Operators .		62		37			
6. Repeater Station Assistants		315	92	32			
7. Auto Exchange Assistants .	43	116	2.1	39			
8. Phone Inspectors	10	265	79	56			
9. Mechanics	40.	267	205	568			
10. Telephone Operators		1275	293	105			
11. Telephone Operators (PBX) 12. Clerks:	+	625	50	544			
(i) Engineering Office Clerks		316	176	40			
(ii) Telegraph Office Clerks		47	17	13			
(iii) Phonogram Point Clerks		143	22				
13. Postal Singnallers		46	57	10.11			
14. I lographists		78	16	3			
15. Lineman Learner		191	61	36			
16. L.S.G. TM	*	71	29	22			
17. Cable Jointers , ,		138	10				
18. Wireman		152	77	25			
TOTAL		4830	1768	163			

APPENDIX VI

PARTICULARS OF REFRESHERS COURSE

Serial No.	Course	Duration
1	Refresher course in Crossbar Techniques (for Officers)	2 2 2
	Onicers)	16 weeks (12 weeks & 4 weeks practical).
2	Refresher course in Crossbar Techniques (for	er d meess branchestly
-	E. St./A-EAS)	⊈ Do. \
3	Refresher course in Maintenance of Hindustan T.Ps. (for ESs. and Mechanics)	12 weeks.
- 4	Refresher course in maintenance of stand by	
	power plant (for Mech).	6 weeks.
5	Refresher course in maintenance of Auto Equipment (for CB Mech.)	, 8 weeks.
6	Refresher course in Transmission (for Wireless	1 1
-	Supervisors)	3 months.
7	Refresher course in Maintenance of Auto Tele (for Mech.)	a weeks.
8	Refresher course for Instructors for operators'	3 weeks.
	training class	2 weeks.
9	Refresher course for Telegraphists in Morse operations.	575 hours.
10	Refresher course for Telegraphists in T/P	3/3 monte:
77	operation	395 hours.
11	Refresher course in Wireless Techniques (for ESs-Trans.).	a months.
12	Refresher course for L.S.G. Monitor	3 months. 3 weeks.
13	Refresher course for Instructors of Telecom.	
	Training Centres	2 weeks
14	Refresher course for AEs Phones in Telephony Refresher course for SDOs T in Telephony	4 weeks.
16	Refresher course in Coaxial Techniques (for	o weeks.
	officers).	8 weeks.
3.7	Refresher course in Coaxial Techniques for ESs	w. constant
	ESs	8 weeks. (6 weeks & 2 weeks
		practical),
18	Refresher course in Microwave Techniques	
19	for officers. Refresher course in Microwave Te, hniques	8 weeks.
-9	for ESs	8 weeks.
		(6 weeks & 2 weeks
		practical),

APPENDIX VII

NUMBER OF TRAINERS TRAINED DURING 1970-71 IN REFRESHER COURSES

		No.	trained	i
Name of Cadres		Completing T	raining	training
		31-12-70 31-	3-71	beyond
I. In Crossbar		155	34	14
(i) Auto (ii) Telex }		84	22	44.
3. A.T.M.		123	26	**
4. Telephone Monitors		105	46	20
5. Hindi Morse Signaller	+	146	110	22
6. English Morse Signaller		46	***	26
7. Telegraphists in T/P Operation 8. Lineman in Telephony 9. Jointing of Aluminium Conductors for		1278	399	105
Wireman and Lineman		63	44	174.4
10. S D Os. T	g	85	22	1 17 17
11. In Maintenance of Hindustan T/P				-
(i) Mechanics (ii) E, Ss		53	25	127
12. In m inten noe of Die el Ungines				
Mec'unics		119	24	4.2
13. E.S. Transmission in wireless				
Techniques		32	18	
14. E. S. in teaching tec niques		38	41	4.4
15. A. E. in Coaxi I Tec nioves	10			
Th. E. S. in Coaxial Techniques		40	9.4	**
17. A. E. in Microwave Techniques 18. E.S. in Microwave Techniques 19. A. Es. in Maintenance of Strowger.	1	31	23	
Exchanges		90	15	***
TOTAL	+	2499	775	337

APPENDIX VIII
EXPANSION PLANS FOR TRAINING CENTRES

Training Centre								Caj	Pacity by 173-74
Jabalpur .				u.	48		4	8.9	70
Nagpur .	4	400	36		7.23	4			
Calcutta ,	+				1				200
Bombay .	+						***		600
	:70		*	*	1.0				600
Trivandrum	٠			18	13				600
				5	FOTAL	-	20	- T	2730

APPENDIX-IX(A)

COMPARATIVE STATEMENT SHOWING THE NUMBER OF POSTAL COMPLAINTS RECEIVED AND DESPOSED OF

C	ircles				From Janua		From Janua to Decemb	ry 1968 er, 1968	From Janua to Decemb	ury 1969 ber 1969	From Janu to Decemi	
					Received	Disposed of	Received	Disposed of	Received	Disposed of	Received	Disposed of
1					2	3	4	5	6	7	8	9
Andhra		-	-	T	42,949	43,340	38,875	39,508	39,712	39,940	39,449	38,614
	70	1	25		18,118	20,230	17,260	17,485	15,839	16,291	17,020	16,694
Assam	.+	*	95	7	33,362	34,586	30,014	29,731	30,775	31,055	31,341	31,386
Bihar .	*	7	187			45,142	46,784	45,224	42,398	44,195	48,045	48,464
Delhi .	7	1		100	46,389	33,023	37,471	37,320	30,073	30,666	30,113	29,997
Gujarat		*)		*	33,373		2,986	2,993	2,871	2,883	2,918	2,98
J&K	35	15	8		2,785	2,827		17,302		16,419	16,847	16,70
Rerala	8	1	16	1	16,692	-					6 32,978	32,95
Madhya	Pard	esh	10		34,473							
Maharas	ara.		*		. 1,13,58	4 1,18,15	6 1,11,57	1,11,575				in the
Mysore			+		25,146	25,335	27,278	27,046	26,484	26,683		
Orisan			1 000		11,434	11,399	10,849	11,05	10,331	10,517	11,097	10,94

1				2	3	4	5	6	7	8	9
Punjab .		+:	1	42,546	40,391	53-497	53,193	44,937	47,049	100000000	6/200
Rajasthan ,	-	1		24,232	24,350	35,850	25,820	21,752	22,548	39,376	39,626
Tamil Nadu	10	*		54,508	54,780	57,091	56,996	54,003	54,205	49,629	49,523
Uttar Prudesb	15.	15	9.8	1,16,031	1,15,909	1,17,058	1,18,197	T,13,048	1,16,535	1,12,747	1,12,114
West Bengal	3	7.5	愆	90,046	96,227	90,204	89,981	83,137	85,420	83,623	83,650
TOTAL.	4	2000	+	7,05,668	7,18,527	7,18,391	7,17,461	6,58,219	6,74,934	6,53,728	6,52,219

.

APPENDIX-IX(B)

STATISTICS OF TELEGRAPH COMPLAINTS

-											
Year		Total No. of Telegrams booked Total No. of complaints received during the year							Percentage of com- plaints to total No. o telegrams booked.		
967-68			+						4,53,52,750	41,408	0.001
1968-69			*/					*	4,34,74,676	32,793	0.075
1969-70			40	14	4.	-		+	4,27,84,711	28,200	0.066
					S	TATIST	ics o	e Te	LEPHONE COMPLAIN	NTS	
and the	ur				St	TATIST	ncs o	of Te	Total No. of Telephones	Total No. of com- plaints received dur- ing the year	Percentage of com plaints to total num ber of telephones.
Yes	ar		4		Si.	TATIST	TICS C	P Te	Total No. of	Total No. of com- plaints received dur-	plaints to total num
	ar		*		Si	TATIST	TICS O	or Te	Total No. of Telephones	Total No. of com- plaints received dur- ing the year	plaints to total num ber of telephones.

APPENDIX X

STATEMENT SHOWING CIRCLE WISE INFORMATION REGARDING PROGRESS MADE IN PROVISION OF ACCOMMODATION IN P.O. AND R.M.S. BUILDINGS.

-														
Name o	feire	fe						Nu	mber of d	lepartmental	buildings	extended.	_	
							During II five year Plan	During III Five Year Plan	1966-67	1967-68	1968-69	-	1970-71 upto 31-12-70	
1							2	3	4	5	6	7		
Andhra				1			23	22	400		1000	111111		
Assam	4	-							-	4	-	3+5	T	-
Bihar ,		- 20		. *			5	13	4	30	11	2+1	3	103
Delhi .	Ť.	855	*				10	15	1	3	1	700	-	
	*3			€0.	19	*	1	2	-	1	_			
Gujarat	*		9	45		- 3	-	8	_	2	1		-	
J&K	*	339	145			45	-	-27	2			3-	2	
Kerala			-	-				-		176	t	-	1	
M.P								12	3	6	16	20 11	16	
Maharasht	. 33				- 0	+	6	21	5	10	11	3	_	
			4	*	*		22	29	8	2	9	6	8	
Mysore	10	(3)	*	-		70	-	17	10	6	3	3+1	2	

						-	178	220	53	97	104	70+25	57
West Beng	nI			-		-	9	12	3	The second			
U.P.		*		10	1		38	23	2	7	7		1
Tamil Nac	lu		-		-	+	30			14	21	3-	3
100								15	3	6	6	132	10
Rajasthan					4		8	7	3	2	4	-1	3
Punjab	4		14	40	374	41	21	24	8	2	12	5 4	8
rissa.	4	- 10	-		4		ŝ	-	T	2	1	-1	-

APPENDIX XI

STATEMENT SHOWING CIRCLEWISE INFORMATION REGARDING PROGRESS MADE IN PROVISION OF ACCOMMODATION IN POST OFFICES AND RMS BUILDINGS.

Year Plan Year Plan Year Plan Upto 31-12 1 2 3 4 5 6 7 8 Andhra .	Name of	heci	rele						Number of	departme	ental build	ings consti	ructed		
Andhra Assam Assam 11 14 4 6 2 10+4 3 Biliar 13 12 - 7 8 10+4 2 Biliar Delhi 3 4 - 2 2+- 1 Gujarat 1 11 4 3 1 1+- 5 Kerala M.P. Maharasnira 15 10 4 3 2 415	-	1000						II Five Year	III five Year	1966-67	1967-68	1968-69	1969-70	1970-71 upto 31-12-70	
Assam 13 12 - 7 8 10+4 2 Biliar Delhi 3 4 - 2 2+- 1 Gujarat 1 11 4 3 1 1+- 5 Kerala M.P. Maharasnira 15 10 4 3 2 11 Maharasnira	1							2	3	4	5	6	7	8	
Assam Assam Biliar 5 15 1 5 5 2— — Delhi Gijarat 1 11 4 3 1 1+— 5 Kerala M.P. Maharasnira 15 10 4 3 2 44 5 3 4 44 5 4 4 5 4 6 4 6 6 6 6 6 6 6 6 6 6	Andhra	4	2	702				**							
Biliar	Assam		700				+			4	6	2	10+4	3	1
Delhi		1.5	200		+			13	12	-	7	8	10+4	2	500
Gujarat I II 4 3 I I+- 5 & K Kerala A.P. 8 I I - I Maharasnira II II 4 3 A A A A A A A A A A A A A A A A A A		(+)	50	37	+			5	15	1	5	5	2	-	
Aabarasnira 15 19 4 3 1 14- 5		(+)	63	3	+	-		3	94	-	200	2	24-		
& K Kerala AP. Adabarasnira 15 19 4 3 4 3 4 3 4 3 4 3 4 3 4 3 4 3 4 3 4 3 4 4 3 4 4 5 6 7 8 1 <	Jujarat	*		8	40	14		1	11	4			1274		
Cerala 2 11 9 - 2 5- 7 AP. 8 1 1 - 1 -	&K	+	17.0	363	- 40			1004				25	19-	5	
A.P	Kerala		200								-	377	707	-	
Maharasnira 15 10 4 3 2 44.5	A.P.		****	107	-				41.	9	775	2	5	7	
15 10 4			13	4		100	- 23	8	1	1	-	1	-	-	
Appropriate the second		CO.	2	+	10	100	\$	15	10	4	3	3	W.L.Y.	1000	
9 3 4 10 7+3 7	dsyone	+	10	W		100		2	9	3				2	

Orissa			4			*	8	5	1	1	2	3+ -	2
	*				100		7	21	2	5	3	6+ -	7
Punjab	2.0	*	4)	(e.	*	*	8	12	2	4	8	-	5
Rajasthan		4	1	34		*0				*	4	3 -	-4
Tamil Nad	u			2	1	*:	30	8	2	150		4+ 3	8
U.P.		2	20				33	14	1	4	2	47.3	
West Bengi	ıl		14				4	23	14	6	13		11
							150	170	48	53	66	57+ 15	64
										THE REAL PROPERTY.			

APPENDIX XII

STATEMENT SHOWING CERCLEWISE INFORMATION REGARDING PROGRESS MADE IN PROVISION OF ACCOMMODATION IN POST OFFICES AND RM'S BUILDINGS

Name of	cincle						22	Number	of departs	nental bui	ldings reco	instructed	
							During If Five Year Plan	During III Five Year Plan	1966-67	1967-68	1968-69	1969-70	1973-71 upto 1-12-70
1							2	3	4	5	6	7	
Andhra					20		11	6	1	0.00		BERT ST	
Assam									-1	ı	-	- 1	- 1
Bihar .	-		*0		+		4	:4	-4	-	4	+ -	1:
	Vit	(6)	+1	236	+		10	.8	7	3	-	200	-1
Delhi.	33	13	+11	100	91	0	1	-	-				-
Gujarat	50	3	+.0	110	+		-	3	3	1			-
1 & K							_				32		-
Ketala								1,500	960	-	-		-
	-14	3	*	3.6		100	-	3	-	-	-	1.1	_
M.P.	100		+	(0)			3	1	223	1	-	2 -	1
Maharashi	TH	(4)	+11	54	4		5	322	- 1	1	_		
Mysore		+	-	174			122	ý.			1000	1-1	1
						-		-1-	1	1			-

						92	47	9	13	7	21+3	11
West Bengal		+				4	11					
U.P.		-		*	- 60	16	6		1	_	7-	5
Tamil Nadu			14	*	+1.	22			2	3	3 —	100
Rajasthan .	- 1	4	+	0				1000	2	-	2-	2
						2	1	100	-	-		O SEE
Punjab .				100	+	9 .	-	-	-01	-	- 1	137
Orissa .			8		0.00	3	1	1	-	=	1 -	3000

APPENDIX XIII

Statement showing circlewise (figures) Information on the progress made in the provsion of accommodation in Post Oppices and R M S oppice nulldings

Name of	circle					have been								
							During II Five Year Plan	Juring III Five Year Plan	1966-67	in P.O. at	1968-69	1969-70	1970-71 upto 31-12-70	
t							2	3	-	5	6	7	8	
Andhra			,			*	22	29	5	4	4		12	Otest
Assam			,	70		+	7	12	8	55	13	1	100	9
Bihar						+	19	4	4	20	10	1 -	_	
Delhi							96	3	-			2	3	
Gujarat								12			1	2	T.	
& K		-47				+-	2	-	_		_	1 =		
Kerala						40		26	4	8	1.2	77		
M. P.				1000			30	29	3			12 6	6	
Maharash	tra			100			69	27	2	+	to	- 3	8	
Mysore										3	6.	5 4	6	
12.742.00.00							6	28	6	2	- 4	3 1	6	

Orissa		22		140		6	13	3	2	-		-
						10	22	-	4	7	5 2	6
			0.0		27	13	14	4	4	6	- 13	-
	+	214	13			72	67	3	5	10	74	4
Tamil Nad							19	6	8	3	1	-
		13			+		fi		5	3	2-1	1
West Bengal	!	-	*	*		20						-
					-	420	348	48	134	91	41+29	54

APPENDIX

STATEMENT FOR THE PERIOD 1-4-1970

Name of circle	Total No. of departmental Total No. of P.Os. in de P.Os. on 31-13-1970 partmental Buildings on 31-12-70.
SCHILL AND STATE	H. Os. S.Os. B.Os. Total H.Os. S.Os. B.Os. Total

	_									
1			2	3	:4	5	6	7.	8	9
Andhra			41	1707	100	1748	32	155	144	187
Assam .	-	9	18	587	- 4	. 609	17	121	504	138
Bihar .	3	+	31	1171	- 3	1204	23	192	2	217
Delhi.	(3	+	:4	229	30	233		25		29
Gujarat .	1+	*	22	969	- 1	992	13	38	100	51
J.&K	104	+	4	159	. 1	164	144	11	14/	11
Kerala.	1/4		23	980		1003	14	93	4	107
M. P	7.4	+	30	850	X	881	17	120	200	137
Maharashtra	*	+	35	1400	3	1438	34	178	7	219
Mysore .			32	1208		1240	23	102	40	125
Orissa .	+	+1	17	624	I	642	TI	44	43	55
Punjab .	-		28	1096	7	1131	24	124	25	148
Rajasthan	(H)	+5	25	849		874	13	40		53
Tamil Nadu	100	. *	44	1865	**	1909	27	96		123
U.P.	141		53	1960	I	2014	50	183	44	233
West Bengal	t	34	25	1096	8	1129	22	122	5	149
FOTAL .	ti.	1.3	432 1	6750	29	7211	324	1644	14	1982

XIV 10 31-12-1970.

Total N RMS Offi rest hou	ces and	Total No RMS Of Rest h depart build	nouses mental	Build- ing) exten- ded	Build- ings cotts- tructed	Build- ings recon- structs	par mer d bu in wh	ere	pro-
Offices	Rest house	Offices	Rest bouses				t	ent- ies o- ed	
10	TI	12	13	340	15	16	1	7	18
53	18	13	1	1				12	8
16	9	2	1	3	4		1	1	2
41	44	2	1			(9	11	-	1.1
27		*	1	(4)		7	1.1	3	2
14	31	12	0	. 4		3	1+:-	1	1.2
	27.0		74.4						-
12	9			11	5	7	+7	6:	23
26	- 11		1				L	×	13
60	15					1	1	6	212
	3					7		6	- 23
17	10					2	7.70	**	(6
19					8	7		6	N
25	10				2	5		-	33
40					0	4	1	4	.16
38			*	2	3	N-			14
76 23		9		7	1	11.	5	- 1	30
489			17	83	57	64	11	54	201